## DATA SHEET

# SILICON TRANSISTOR

## HIGH FREQUENCY LOW NOISE AMPLIFIER NPN SILICON EPITAXIAL TRANSISTOR 4 PINS SUPER MINI MOLD

#### FEATURES

NEC

- Small Package
- High Gain Bandwidth Product (fr = 12 GHz TYP.)
- Low Noise, High Gain
- Low Voltage Operation

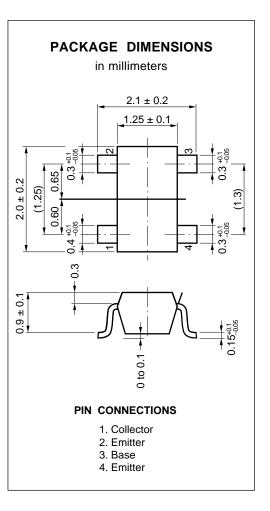
#### ORDERING INFORMATION

PART NUMBER	QUANTITY	PACKING STYLE
2SC5014-T1	3 Kpcs/Reel.	Embossed tape 8 mm wide. Pin3 (Base), Pin4 (Emitter) face to perforation side of the tape.
2SC5014-T2	3 Kpcs/Reel.	Embossed tape 8 mm wide. Pin1 (Collector), Pin2 (Emitter) face to perforation side of the tape.

 \* Please contact with responsible NEC person, if you require evaluation sample. Unit sample quantity shall be 50 pcs. (Part No.: 2SC5014)

#### ABSOLUTE MAXIMUM RATINGS (TA = 25 °C)

Vсво	9	V
Vceo	6	V
Vebo	2	V
Ic	10	mA
Рт	60	mW
Tj	150	°C
Tstg	-65 to +150	°C
	Vceo Vebo Ic Рт Тj	Vceo 6 Vebo 2 Ic 10 Рт 60 Tj 150



Caution; Electrostatic Sensitive Device.

## ELECTRICAL CHARACTERISTICS (T<sub>A</sub> = 25 $^{\circ}$ C)

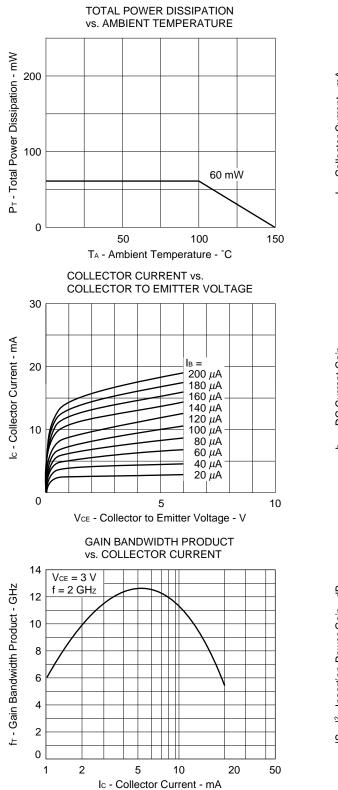
CHARACTERISTIC	SYMBOL	MIN.	TYP.	MAX.	UNIT	TEST CONDITION
Collector Cutoff Current	Ісво			0.1	μΑ	$V_{CB} = 5 V, I_E = 0$
Emitter Cutoff Current	Іево			0.1	μΑ	VEB = 1 V, Ic = 0
DC Current Gain	hfe	75		150		Vce = 3 V, Ic = 5 mA*1
Gain Bandwidth Product	f⊤		12		GHz	Vce = 3 V, Ic = 5 mA
Feed-back Capacitance	Cre		0.2	0.4	pF	$V_{CB} = 3 V, I_E = 0, f = 1 MHz^{*2}$
Insertion Power Gain	S <sub>21e</sub>   <sup>2</sup>	9	11		dB	Vce = 3 V, Ic = 5 mA, f = 2.0 GHz
Noise Figure	NF		2.5	4.0	dB	Vce = 3 V, Ic = 3 mA, f = 2.0 GHz

\*1 Pulse Measurement; PW  $\leq$  350  $\mu$ s, Duty Cycle  $\leq$  2 % Pulsed.

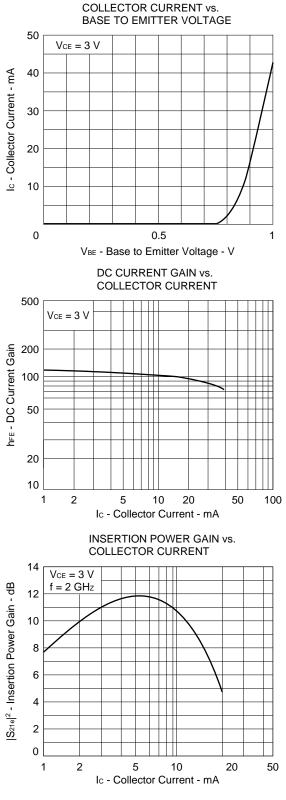
\*2 Measured with 3 terminals bridge, Emitter and Case should be grounded.

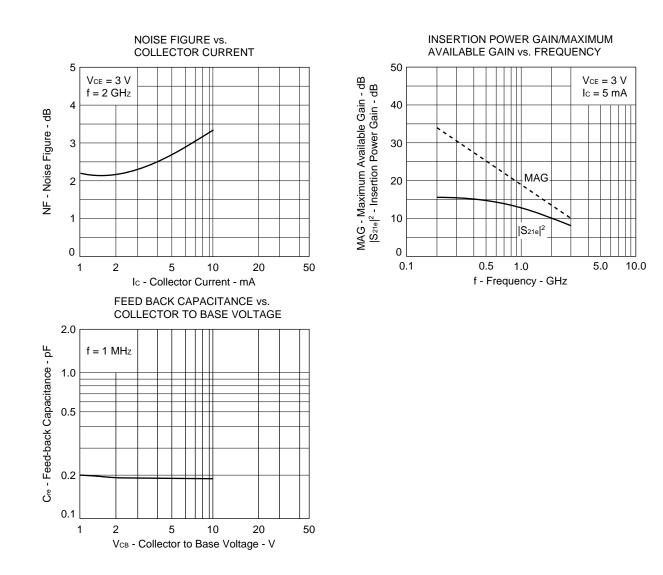
#### hFE Classification

Rank	KB				
Marking	T82				
hfe	75 to 150				









#### S-PARAMETER

 $V_{CE} = 3 V, I_{C} = 5 mA$ 

FREQUENCY	<b>S</b> 11		Sa	<b>S</b> 21		12	<b>S</b> 22		
f (MHz)	MAG	ANG	MAG	ANG	MAG	ANG	MAG	ANG	
100.00	.823	-8.8	11.035	169.7	.009	88.8	.985	-5.7	
200.00	.793	-18.1	10.640	159.5	.020	84.1	.957	-11.0	
300.00	.749	-26.0	10.141	150.5	.033	72.2	.930	-15.8	
400.00	.695	-33.0	9.390	142.2	.042	73.5	.885	-20.1	
500.00	.635	-39.4	8.859	134.0	.049	68.9	.842	-23.8	
600.00	.590	-45.4	8.274	127.8	.055	63.7	.795	-26.8	
700.00	.539	-51.0	7.737	121.6	.059	64.9	.761	-29.5	
800.00	.498	-55.5	7.130	116.0	.069	60.0	.720	-32.3	
900.00	.448	-59.6	6.637	111.1	.073	60.3	.685	-33.3	
1000.00	.410	-63.7	6.241	106.5	.078	58.1	.666	-34.7	
1100.00	.374	-67.3	5.816	102.6	.079	56.9	.638	-36.7	
1200.00	.340	-70.7	5.403	98.4	.084	58.3	.619	-38.1	
1300.00	.306	-74.1	5.119	95.1	.094	57.5	.591	-39.6	
1400.00	.285	-77.1	4.838	91.6	.094	56.5	.577	-40.9	
1500.00	.249	-80.7	4.587	88.1	.102	55.4	.556	-42.0	
1600.00	.230	-82.9	4.351	85.2	.110	54.0	.544	-43.2	
1700.00	.211	-90.3	4.155	82.8	.110	54.5	.520	-44.4	
1800.00	.189	-93.1	3.961	79.7	.116	52.7	.520	-46.1	
1900.00	.180	-93.5	3.780	77.3	.123	51.6	.508	-47.4	
2000.00	.160	-101.3	3.645	74.1	.124	50.4	.505	-49.4	
2100.00	.132	-103.4	3.473	71.8	.126	51.8	.485	-50.7	
2200.00	.116	-113.9	3.340	68.6	.139	50.2	.477	-51.6	
2300.00	.112	-115.1	3.199	67.1	.140	50.2	.481	-52.4	
2400.00	.091	-121.2	3.095	64.8	.148	48.0	.452	-53.5	
2500.00	.082	-127.8	2.992	62.1	.148	50.0	.451	-55.5	
2600.00	.078	-138.4	2.896	59.8	.157	45.7	.451	-55.1	
2700.00	.070	-147.3	2.779	58.7	.166	45.5	.452	-58.6	
2800.00	.076	-149.6	2.719	55.5	.163	44.2	.446	-61.7	
2900.00	.065	-158.2	2.614	54.0	.164	45.8	.431	-61.1	
3000.00	.072	-165.5	2.532	51.4	.173	42.6	.432	-64.4	

 $V_{CE} = 3 V$ ,  $I_C = 3 mA$ 

FREQUENCY	S	511	Sa	<b>S</b> 21		12	<b>S</b> 22		
f (MHz)	MAG	ANG	MAG	ANG	MAG	ANG	MAG	ANG	
100.00	.884	-6.6	8.068	172.0	.011	93.9	.992	-4.4	
200.00	.860	-14.2	7.892	163.8	.024	80.0	.977	-9.0	
300.00	.834	-20.5	7.693	156.3	.032	80.2	.958	-13.3	
400.00	.796	-26.7	7.283	149.2	.042	76.9	.925	-17.0	
500.00	.748	-32.8	7.076	141.6	.052	67.6	.895	-21.1	
600.00	.717	-38.2	6.761	136.1	.058	67.4	.862	-24.5	
700.00	.669	-43.8	6.499	129.9	.070	63.3	.836	-26.7	
800.00	.628	-48.0	6.091	124.2	.073	59.3	.793	-30.8	
900.00	.578	52.7	5.764	119.2	.083	60.1	.762	-32.5	
1000.00	.536	-56.1	5.505	114.4	.092	56.6	.743	-35.1	
1100.00	.500	-61.3	5.203	110.3	.097	56.4	.712	-36.7	
1200.00	.468	-64.2	4.885	105.5	.100	55.4	.691	-38.3	
1300.00	.431	-68.0	4.675	101.9	.100	54.5	.657	-40.0	
1400.00	.399	-72.0	4.449	98.1	.108	53.8	.645	-42.5	
1500.00	.366	-75.4	4.243	94.4	.113	51.2	.615	-44.0	
1600.00	.338	-78.3	4.047	91.0	.116	51.6	.599	-45.4	
1700.00	.318	-82.5	3.904	88.5	.122	50.7	.578	-46.7	
1800.00	.285	-86.3	3.719	84.9	.120	48.6	.572	-48.2	
1900.00	.267	-87.6	3.566	82.3	.133	47.7	.556	-49.2	
2000.00	.247	-94.1	3.456	79.0	.137	44.6	.552	-52.5	
2100.00	.217	-96.8	3.295	76.4	.142	48.1	.531	-53.6	
2200.00	.203	-100.7	3.179	73.0	.142	44.9	.525	-54.4	
2300.00	.190	-105.0	3.068	71.1	.146	44.0	.518	-54.8	
2400.00	.167	-105.7	2.958	68.5	.147	42.7	.492	-56.1	
2500.00	.160	-112.6	2.883	65.9	.159	42.0	.492	-58.4	
2600.00	.140	-120.1	2.772	63.4	.162	43.1	.481	-58.7	
2700.00	.134	-123.6	2.690	61.9	.161	43.7	.470	-61.6	
2800.00	.130	-125.1	2.621	58.8	.169	38.4	.472	-64.0	
2900.00	.128	-133.0	2.523	57.0	.173	41.4	.468	-64.0	
3000.00	.108	-132.3	2.453	54.2	.175	39.1	.461	-67.8	

#### S-PARAMETER

 $V_{CE} = 3 V$ ,  $I_{C} = 1 mA$ 

FREQUENCY	<b>S</b> 11		<b>S</b> 21		S	12	<b>S</b> <sub>22</sub>		
f (MHz)	MAG	ANG	MAG	ANG	MAG	ANG	MAG	ANG	
100.00	050		2.200	475.0	040	00.0	002	0.0	
100.00	.958	-4.1	3.306	175.2	.012	90.6	.993	-2.6	
200.00	.949	-8.4	3.287	170.0	.026	83.1	.990	-5.6	
300.00	.940	-12.0	3.275	165.4	.039	83.7	.993	-8.3	
400.00	.925	-16.2	3.205	160.8	.046	78.7	.976	-11.2	
500.00	.908	-20.4	3.226	155.1	.055	74.7	.971	-14.3	
600.00	.900	-24.1	3.182	151.3	.069	74.6	.960	-16.9	
700.00	.879	-28.2	3.185	146.4	.079	68.4	.951	-19.4	
800.00	.860	-31.9	3.100	141.5	.090	65.7	.930	-23.1	
900.00	.822	-36.0	3.045	137.0	.100	65.1	.907	-25.2	
1000.00	.811	-39.4	3.015	132.6	.110	61.9	.904	-27.4	
1100.00	.782	-43.3	2.944	128.6	.115	57.3	.879	-30.1	
1200.00	.749	-47.4	2.859	123.5	.127	57.3	.865	-32.8	
1300.00	.722	-50.7	2.822	119.8	.130	54.9	.838	-35.0	
1400.00	.694	-54.3	2.750	115.7	.141	50.6	.827	-38.1	
1500.00	.663	-58.1	2.700	111.3	.145	50.5	.802	-39.6	
1600.00	.641	-61.5	2.600	107.3	.155	47.1	.788	-41.8	
1700.00	.616	-65.3	2.595	104.6	.158	45.3	.763	-44.3	
1800.00	.580	-68.5	2.521	100.4	.163	42.4	.755	-46.3	
1900.00	.562	-72.3	2.450	97.2	.165	40.2	.728	-48.5	
2000.00	.531	-76.8	2.424	93.1	.172	39.6	.721	-51.1	
2100.00	.498	-77.9	2.340	90.0	.180	38.4	.706	-53.3	
2200.00	.470	-81.7	2.291	85.9	.185	35.7	.695	-55.0	
2300.00	.453	-84.7	2.232	83.5	.181	33.9	.673	-56.5	
2400.00	.419	-86.6	2.158	80.1	.188	32.4	.654	-57.9	
2500.00	.404	-92.0	2.134	77.2	.191	32.8	.652	-60.2	
2600.00	.372	-95.0	2.063	73.8	.192	31.7	.632	-60.0	
2700.00	.366	-97.8	2.016	72.4	.190	31.6	.612	-63.1	
2800.00	.355	-101.0	1.990	68.6	.189	29.4	.620	-66.5	
2900.00	.340	-104.6	1.920	66.2	.196	28.2	.611	-66.7	
3000.00	.316	-107.2	1.907	62.9	.204	26.9	.599	-70.0	

[MEMO]

No part of this document may be copied or reproduced in any form or by any means without the prior written consent of NEC Corporation. NEC Corporation assumes no responsibility for any errors which may appear in this document.

NEC Corporation does not assume any liability for infringement of patents, copyrights or other intellectual property rights of third parties by or arising from use of a device described herein or any other liability arising from use of such device. No license, either express, implied or otherwise, is granted under any patents, copyrights or other intellectual property rights of NEC Corporation or others.

While NEC Corporation has been making continuous effort to enhance the reliability of its semiconductor devices, the possibility of defects cannot be eliminated entirely. To minimize risks of damage or injury to persons or property arising from a defect in an NEC semiconductor device, customer must incorporate sufficient safety measures in its design, such as redundancy, fire-containment, and anti-failure features.

NEC devices are classified into the following three quality grades:

"Standard", "Special", and "Specific". The Specific quality grade applies only to devices developed based on a customer designated "quality assurance program" for a specific application. The recommended applications of a device depend on its quality grade, as indicated below. Customers must check the quality grade of each device before using it in a particular application.

Standard: Computers, office equipment, communications equipment, test and measurement equipment, audio and visual equipment, home electronic appliances, machine tools, personal electronic equipment and industrial robots

Special: Transportation equipment (automobiles, trains, ships, etc.), traffic control systems, anti-disaster systems, anti-crime systems, safety equipment and medical equipment (not specifically designed for life support)

Specific: Aircrafts, aerospace equipment, submersible repeaters, nuclear reactor control systems, life support systems or medical equipment for life support, etc.

The quality grade of NEC devices in "Standard" unless otherwise specified in NEC's Data Sheets or Data Books. If customers intend to use NEC devices for applications other than those specified for Standard quality grade, they should contact NEC Sales Representative in advance.

Anti-radioactive design is not implemented in this product.

M4 94.11