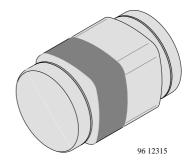
Vishay Telefunken

Silicon Epitaxial Planar Diodes

Features

- Saving space
- Hermetic sealed parts
- Fits onto SOD 323 / SOT 23 footprints
- Electrical data identical with the devices 1N4148 and 1N4448 respectively
- Micro Melf package



Applications

Extreme fast switches

Absolute Maximum Ratings

 $T_i = 25^{\circ}C$

J					
Parameter	Test Conditions	Type	Symbol	Value	Unit
Repetitive peak reverse voltage			V_{RRM}	100	V
Reverse voltage			V_{R}	75	V
Peak forward surge current	t _p =1μs		I _{FSM}	2	Α
Repetitive peak forward current			I _{FRM}	450	mΑ
Forward current			I _F	200	mA
Average forward current	V _R =0		I _{FAV}	150	mΑ
Power dissipation			P_V	500	mW
Junction temperature			T _i	175	°C
Storage temperature range			T _{sta}	<i>−</i> 65+175	°C

Maximum Thermal Resistance

 $T_j = 25^{\circ}C$

Parameter	Test Conditions	Symbol	Value	Unit
	mounted on epoxy–glass hard tissue, Fig. 1, 35μm copper clad, 0.9 mm ² copper area per electrode	R_{thJA}	500	K/W

MCL4148.MCL4448

Vishay Telefunken



Electrical Characteristics

 $T_i = 25^{\circ}C$

Parameter	Test Conditions	Туре	Symbol	Min	Тур	Max	Unit
Forward voltage	I _F =5mA	MCL4448	V _F	0.62		0.72	V
	I _F =50mA	MCL4148	V_{F}		0.86	1	\ \
	I _F =100mA	MCL4448	V_{F}		0.93	1	\ \
Reverse current	V _R =20V		I _R			25	nA
	V _R =20V, T _j =150°C		I _R			50	μΑ
	V _R =75V		I _R			5	μΑ
Breakdown voltage	$I_R=100\mu A, t_p/T=0.01, t_p=0.3ms$		V _(BR)	100			V
Diode capacitance	V _R =0, f=1MHz, V _{HF} =50mV		C _D			4	pF
Rectification efficiency	V _{HF} =2V, f=100MHz		η_{r}	45			%
Reverse recovery time	I _F =I _R =10mA, i _R =1mA		t _{rr}			8	ns
	I_F =10mA, V_R =6V, I_R =0.1x I_R , R_L =100 Ω		t _{rr}			4	ns

Characteristics $(T_j = 25^{\circ}C \text{ unless otherwise specified})$

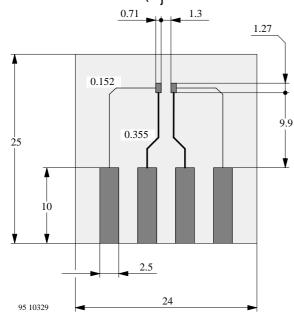


Figure 1. Board for R_{thJA} definition (in mm)

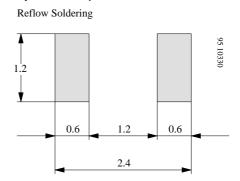


Figure 2. Recommended foot pads (in mm)

Wave Soldering

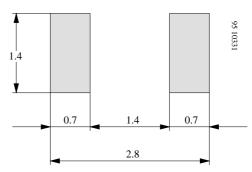


Figure 3. Recommended foot pads (in mm)



Vishay Telefunken

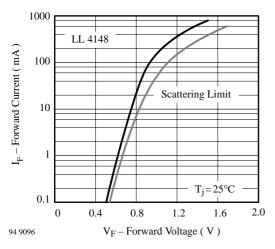


Figure 4. Forward Current vs. Forward Voltage

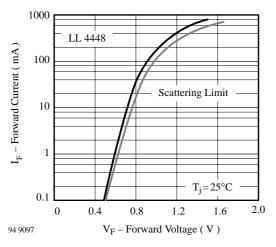


Figure 5. Forward Current vs. Forward Voltage

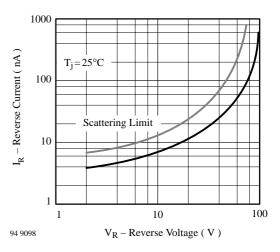


Figure 6. Reverse Current vs. Reverse Voltage

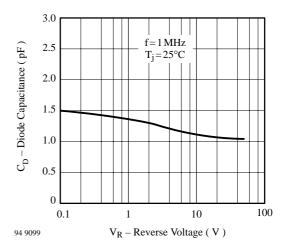


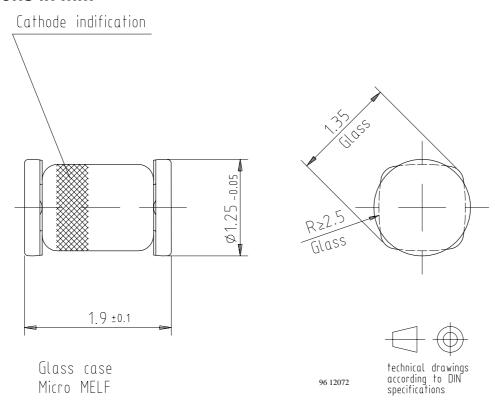
Figure 7. Diode Capacitance vs. Reverse Voltage

MCL4148.MCL4448

Vishay Telefunken



Dimensions in mm



MCL4148.MCL4448



Vishay Telefunken

Ozone Depleting Substances Policy Statement

It is the policy of Vishay Semiconductor GmbH to

- 1. Meet all present and future national and international statutory requirements.
- 2. Regularly and continuously improve the performance of our products, processes, distribution and operating systems

with respect to their impact on the health and safety of our employees and the public, as well as their impact on the environment.

It is particular concern to control or eliminate releases of those substances into the atmosphere which are known as ozone depleting substances (ODSs).

The Montreal Protocol (1987) and its London Amendments (1990) intend to severely restrict the use of ODSs and forbid their use within the next ten years. Various national and international initiatives are pressing for an earlier ban on these substances.

Vishay Semiconductor GmbH has been able to use its policy of continuous improvements to eliminate the use of ODSs listed in the following documents.

- 1. Annex A, B and list of transitional substances of the Montreal Protocol and the London Amendments respectively
- 2. Class I and II ozone depleting substances in the Clean Air Act Amendments of 1990 by the Environmental Protection Agency (EPA) in the USA
- 3. Council Decision 88/540/EEC and 91/690/EEC Annex A, B and C (transitional substances) respectively.

Vishay Semiconductor GmbH can certify that our semiconductors are not manufactured with ozone depleting substances and do not contain such substances.

We reserve the right to make changes to improve technical design and may do so without further notice. Parameters can vary in different applications. All operating parameters must be validated for each customer application by the customer. Should the buyer use Vishay-Telefunken products for any unintended or unauthorized application, the buyer shall indemnify Vishay-Telefunken against all claims, costs, damages, and expenses, arising out of, directly or indirectly, any claim of personal damage, injury or death associated with such unintended or unauthorized use.

Vishay Semiconductor GmbH, P.O.B. 3535, D-74025 Heilbronn, Germany Telephone: 49 (0)7131 67 2831, Fax number: 49 (0)7131 67 2423