JRG

PRELIMINARY



SRS 3D SURROUND AUDIO PROCESSOR

MIGENERAL DESCRIPTION

■PACKGE OUTLINE

The NJM2179 is a SRS 3D surround audio processor regenerating the 3D surround sound by two speakers.

It regenerates 3D surround sound from only stereo input.

The features of wide operating voltage range, wide dynamic range, low output noise are suitable for any audio applications.



NJM2179D

NJM2179M

FEATURES

Operating Voltage Low Supply Current (4.7 to 13V)

(7mA typ. at 3D-STEREO mode)

(>110dB)

Wide Dynamic Range Low Output Noise

 $(22 \mu \text{ Vrms typ. at 3D-STEREO mode})$

(-3dB typ.)

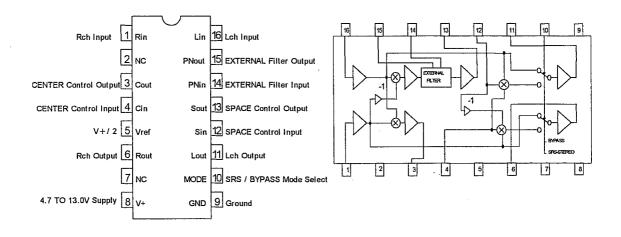
BYPASS Gain

- BYPASS FUNCTION (Through)
- SPACE and CENTER control
- Internal Mode Control Switch
- Bipolar Technology
- Package Outline

DIP16, DMP16

■PIN CONFIGURATION

BLOCK DIAGRAM



MADSOLUTE MAXIMUM RATING (Ta=25°C)

PARAMETER	SYMBOL	RATINGS	UNIT	
Supply Voltage	V+	7	٧	
Power Dissipation	P _D	(DIP16) 350 (DMP16) 700	mW	
Operating Temperature Range	T _{op} ,	-20 to +75	°C	
Storage Temperature Range	Tstg	-40 to +125	°C	

■ELECTRICAL CHARACTERISTICS (V⁺=12V, Ta=25°C, Vin=0dBu(775mVrms), unless otherwise specified)

PARAMETER	SYMBOL	TEST CONDITION		MIN	TYP	MAX	UNIT
Operating Voltage	۷+			4. 7	12. 0	13. 0	٧
Operating Current		N C:	BYPASS	-	5. 5	8. 8	mA
	Icc	No Signal	3D-STEREO	-	7. 0	10.0	
Reference Voltage	V _{REF}	V ⁺ /2	-	5. 5	V ⁺ /2	6. 5	٧
Maximum Input Voitage	V _{I NMAX}	Vin=Lch f=1kHz Vout=Lch at THD=3%	BYPASS	8. 0 (1. 95)	10. 0 (2. 45)	ı	
		Vin=Loh f=125Hz Vout=Roh at THD=3% SPACE VR Max CENTER VR Min	3D-STEREO	2. 8 (1. 07)	4. 8 (1. 35)		dBu (Vrms)
Channel Balance	CH _{BAL}	f=1kHz SPACE VR Min CENTER VR Min Lch→Rch Rch→Lch	3D-STEREO	-1.0	0.0	1. 0	dB
Output Noise	V _{NOISE}	Vin=GND DIN-AUDIO	3D-STEREO	_	22. 0	60.0	μVrms
Total Harmonic Distortion	THD	Vin=-10dBu Lch f=1kHz SPACE VR Max CENTER VR Min	3D-STEREO		0. 10	-	%
Bypass Gain	G _{Bypass}	f=1kHz	BYPASS	-5.0	-3. 0	-1.0	dB
Feed Through Gain	G _{THROUGH}	f=1kHz SPACE VR Min CENTER VR Min L, Rch→L or Rch	3D-STEREO	-15. 3	-13. 3	-11.3	dB
L+R Gain	G _{L+R}	f=1kHz SPACE VR Min CENTER VR Max Lch→Rch	3D-STEREO	-10: 5	-8. 5	-6. 5	dB
L-R Gain	G _{L-R}	f=125Hz SPACE VR Max CENTER VR Min Lch→Rch	3D-STEREO	7. 0	9. 0	11. 0	dB

■ELECTRICAL CHARACTERISTICS (V+=12V, Ta=25°C, Vin=0dBu(775mVrms), unless otherwise specified)

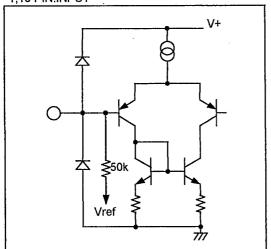
PARAMETER	SYMBOL	TEST CONDITION	MIN	TYP	MAX	UNIT
MODE Select Control Voltage	V _{MODE}	Vin=HIGH LEVEL	2. 0	-	. V +	V
		Vin=LOW LEVEL	0.0	-	0. 7	V

MODE Switch

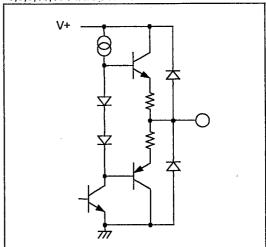
	MODE
BYPASS MODE	L
3D-STERE0	Н

■PIN FUNCTION

1,16 PIN:INPUT



3,5,6,11,13 PIN:OUTPUT



4PIN-INPUT

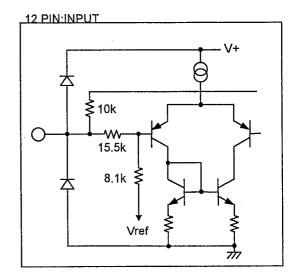
15.5k

15.5k

Nref

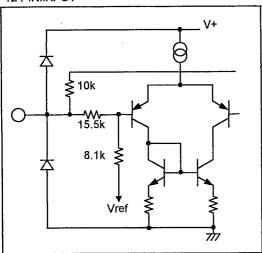
Vref

Vref

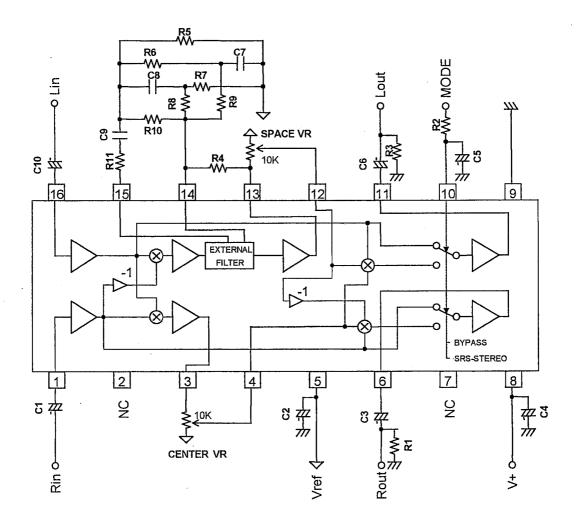


■PIN FUNCTION

12 PIN:INPUT

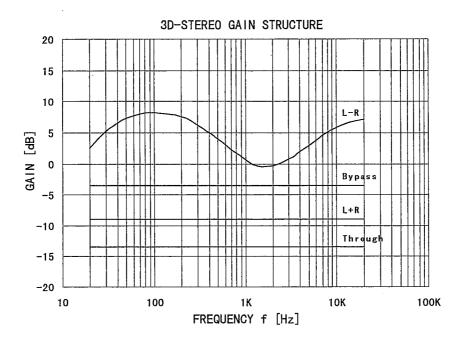


■APPLICATION CIRCUIT



Parts No.	Value	Tolerance	Parts No.	Value	Tolerance
C1, C2, C3, C5	10μF		R1, R2, R3	10kΩ	±5%
C6, C10	10 μ F		R4	62k Ω	±5%
C4	100 μ F		R5	4. 3k Ω	±5%
C7, C9	0. 47 μ F	±5%	R6	1. 5k Ω	±5%
C8	4700pF	±5%	R7	3. 9k Ω	±5%
			R8	47kΩ	±5%
			R9	33k Ω	±5%
			R10	110kΩ	±5%
			R11	1kΩ	±5%

■TYPICAL CHARACTERISTICS



■NOTE

The Sound Retrieval System (SRS) technology incorporated in the NJM2179 is owned by SRS Labs, a US Corporation. The SRS technology is protected under U.S. Patent No. 4, 866, 774; 4, 748, 669; and 4, 841, 572 with numerous additional issued and pending foreign patents. The trademarks "SRS", "the SRS symbol" and "Sound Retrieval System" are registered in the U.S. and selected foreign countries.

In order to purchase and implement the NJM2179, all customers must enter into a license agreement directly with SRS Labs for the payment of royalties and to ensure proper trademark usage. Neither the purchase of the NJM2179, nor the corresponding sale of audio enhancement equipment conveys the right to commercialized recordings made with the Sound Retrieval System.

For further information, please contact: SRS Labs, Inc. 2909 Daimler Street, Santa Ana, CA 92705 USA

NJM2179

MEMO

[CAUTION]
The specifications on this databook are only given for information , without any guarantee as regards either mistakes or omissions. The application circuits in this databook are described only to show representative usages of the product and not intended for the guarantee or permission of any right including the industrial rights.