

Vishay Telefunken

High Intensity SMD LED

Color	Туре	Technology	Angle of Half Intensity
Double hetero red	TLMD3105	GaAlAs on GaAs	±φ 60°

Description

These devices have been designed for applications requiring narrow brightnes selection.

This device is used for outdoor or for low power applications.

The package of the TLMD3105 is the P–LCC–2 (equivalent to a size B tantalum capacitor).

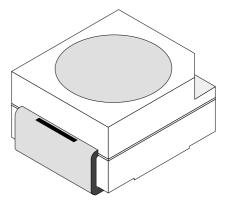
It consists of a lead frame which is surrounded with a white thermoplast. The reflector inside this package is filled up with clear epoxy.



- SMD LED with exceptional brightness
- Luminous intensity categorized
- Compatible with automatic placement equipment
- EIA and ICE standard package
- Compatible with infrared, vapor phase and wave solder processes according to CECC
- Available in 8 mm tape
- Low profile package
- Non-diffused lens: excellent for coupling to light pipes and backlighting
- Low power consumption
- Luminous intensity ratio in one packaging unit $I_{Vmax}/I_{Vmin} \le 1.6$

Applications

Automotive: backlighting in dashboards and switches
Telecommunication: indicator and backlighting in telephone and fax
Indicator and backlight for audio and video equipment
Indicator and backlight for battery driven equipment
Small indicator for outdoor applications
Indicator and backlight in office equipment
Flat backlight for LCDs, switches and symbols
General use



94 8553

TLMD3105

Vishay Telefunken



Absolute Maximum Ratings

 $T_{amb} = 25$ °C, unless otherwise specified

TLMD3105

Parameter	Test Conditions	Symbol	Value	Unit
Reverse voltage		V _R	6	V
DC forward current		IF	30	mA
Surge forward current	$t_p \le 10 \mu s$	I _{FSM}	0.5	Α
Power dissipation	T _{amb} ≤ 60°C	P _V	100	mW
Junction temperature		T _i	100	°C
Operating temperature range		T _{amb}	-40 to +100	°C
Storage temperature range		T _{stg}	-55 to +100	°C
Soldering temperature	t ≤ 5 s	T _{sd}	260	°C
Thermal resistance junction/ambient	mounted on PC board (pad size > 16 mm ²)	R _{thJA}	400	K/W

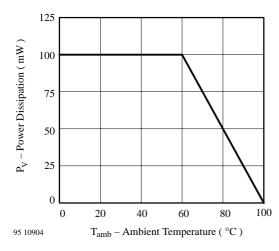
Optical and Electrical Characteristics

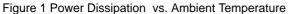
 $T_{amb} = 25$ °C, unless otherwise specified

Double hetero red (TLMD3105)

Parameter	Test Conditions	Type	Symbol	Min	Тур	Max	Unit
Luminous intensity	I _F = 10 mA		Ι _V	10		32	mcd
Dominant wavelength	I _F = 10 mA		λ_{d}		648		nm
Peak wavelength	I _F = 10 mA		λρ		650		nm
Angle of half intensity	I _F = 10 mA		φ		±60		deg
Forward voltage	I _F = 20 mA		V_{F}		1.8	2.2	V
Reverse voltage	$I_R = 10 \mu A$		V_{R}	6	15		V
Junction capacitance	$V_R = 0$, $f = 1 MHz$		C _i		15		pF

Typical Characteristics ($T_{amb} = 25^{\circ}C$, unless otherwise specified)





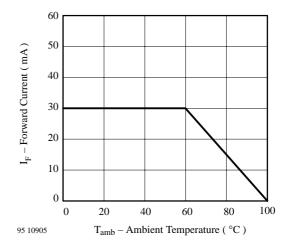


Figure 2 Forward Current vs. Ambient Temperature



Vishay Telefunken

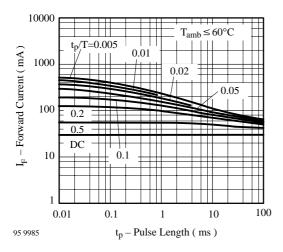


Figure 3 Forward Current vs. Pulse Length

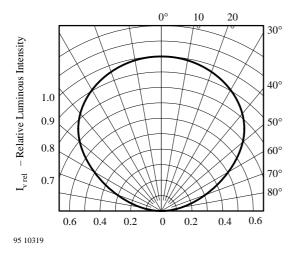


Figure 4 Rel. Luminous Intensity vs. Angular Displacement

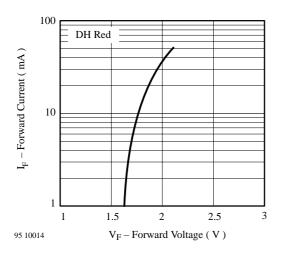


Figure 5 Forward Current vs. Forward Voltage

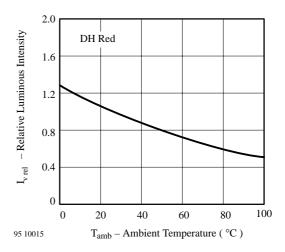


Figure 6 Rel. Luminous Intensity vs. Ambient Temperature

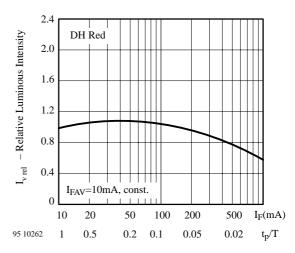


Figure 7 Rel. Lumin. Intensity vs. Forw. Current/Duty Cycle

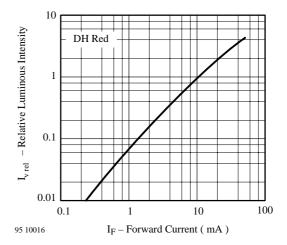


Figure 8 Relative Luminous Intensity vs. Forward Current

TLMD3105

Vishay Telefunken



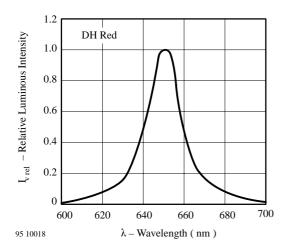
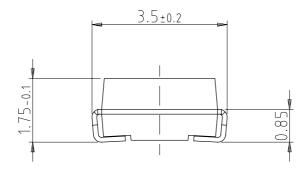
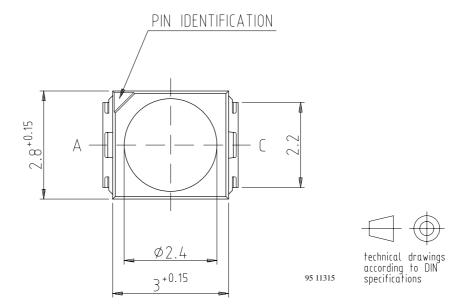


Figure 9 Relative Luminous Intensity vs. Wavelength

Dimensions in mm

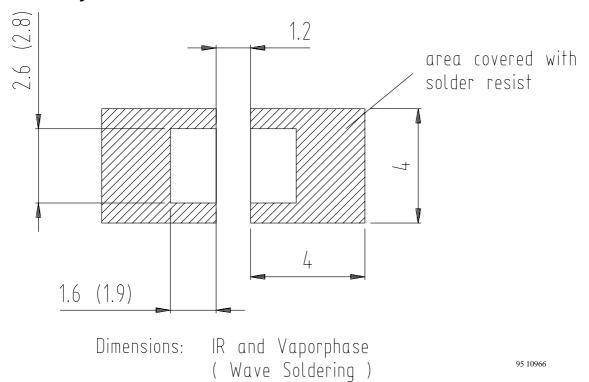






Vishay Telefunken

PCB Layout in mm



TLMD3105

Vishay Telefunken



Ozone Depleting Substances Policy Statement

It is the policy of Vishay Semiconductor GmbH to

- 1. Meet all present and future national and international statutory requirements.
- 2. Regularly and continuously improve the performance of our products, processes, distribution and operating systems with respect to their impact on the health and safety of our employees and the public, as well as their impact on the environment.

It is particular concern to control or eliminate releases of those substances into the atmosphere which are known as ozone depleting substances (ODSs).

The Montreal Protocol (1987) and its London Amendments (1990) intend to severely restrict the use of ODSs and forbid their use within the next ten years. Various national and international initiatives are pressing for an earlier ban on these substances.

Vishay Semiconductor GmbH has been able to use its policy of continuous improvements to eliminate the use of ODSs listed in the following documents.

- 1. Annex A, B and list of transitional substances of the Montreal Protocol and the London Amendments respectively
- 2. Class I and II ozone depleting substances in the Clean Air Act Amendments of 1990 by the Environmental Protection Agency (EPA) in the USA
- 3. Council Decision 88/540/EEC and 91/690/EEC Annex A, B and C (transitional substances) respectively.

Vishay Semiconductor GmbH can certify that our semiconductors are not manufactured with ozone depleting substances and do not contain such substances.

We reserve the right to make changes to improve technical design and may do so without further notice.

Parameters can vary in different applications. All operating parameters must be validated for each customer application by the customer. Should the buyer use Vishay-Telefunken products for any unintended or unauthorized application, the buyer shall indemnify Vishay-Telefunken against all claims, costs, damages, and expenses, arising out of, directly or indirectly, any claim of personal damage, injury or death associated with such unintended or unauthorized use.

Vishay Semiconductor GmbH, P.O.B. 3535, D-74025 Heilbronn, Germany Telephone: 49 (0) 7131 67 2831, Fax number: 49 (0) 7131 67 2423