

## Series 800

PCB connectors 2.54 mm Single row / double row Solder tail

## Pin connectors, solder tail

Screw-machined pins Ø 0.76 mm



For corresponding receptacles see pages 22 to 29

## New:

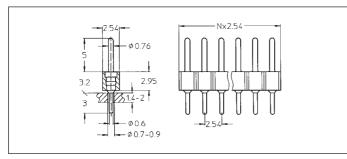
Pin connectors with selective plated precision screw machined pin, plating code Z1.

Connecting side 1: gold plated soldering/PCB side 2: tin plated

Platings	Sleeve ODD	Clip 🗅	Pin ————
10 90 Z1			0.25 μm Au 5 μm Sn Pb 1: 0.25 μm Au 2: 5 μm Sn Pb

## Ordering information

Replace **xx** with the number of poles, e.g. 802-10-**0xx**-10-001 for a double row version with 8 pins per row becomes: 802-10-**016**-10-001

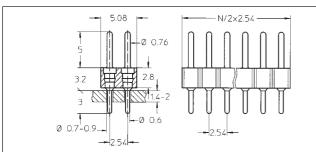


800-1	0-0xx-10-001	
800-9	90-0xx-10-001	
800-7	1-0xx-10-001	

Straight pin connector: solder tail, single row

Availability from: 1 to 64 contacts Standard number of contacts 5, 6, 8, 10, 14, 16, 20, 21, 25, 30, 32, 48, 56, 60, 64

Option
On request with clinched (right/left) solder tails

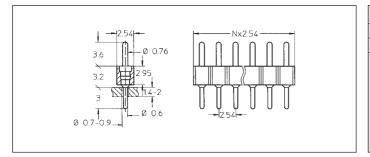


002 10 0/// 10 00 1	_
802-90-0xx-10-001	
802-Z1-0xx-10-001	

802-10-0xx-10-001

Straight pin connector: solder tail, double row

Availability from: 4 to 72 contacts Standard number of contacts 40, 44, 56, 64, 72

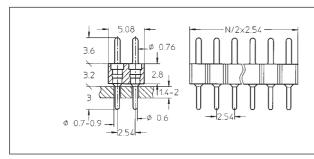


80	00-10-0xx-10-002
80	00-90-0xx-10-002
80	00-Z1-0xx-10-002

Straight pin connector: solder tail, single row, short pin

Availability from: 1 to 64 contacts Standard number of contacts 5, 6, 8, 10, 14, 16, 20, 21, 25, 30, 32, 48, 56, 60, 64

Option On request with clinched (right/left) solder tails



802-10-0xx-10-002
802-90-0xx-10-002
802-Z1-0xx-10-002

Straight pin connector: solder tail, double row, short pin

Availability from: 4 to 72 contacts Standard number of contacts 40, 44, 56, 64, 72