NPN Triple Diffused Planar Silicon Darlington Transistor



2SC4119

800V/15A Driver Applications

Applications

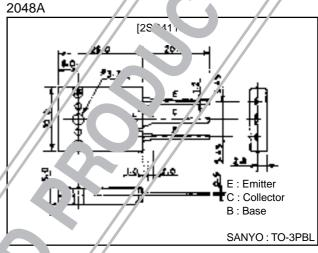
- \cdot Induction cookers.
- · High-voltage, high-power switching.

Features

- · High speed (adoption of MBIT process).
- · High breakdown voltage (V_{CBO} =1500V).
- · On-chip damper diode.
- · High reliability.

Package Dimensions

unit:mm



Specifications

Absolute Maximum Ratings at $Ta = 25^{\circ}C$

Parameter	Symbol	Conditions	Ratings	Unit
Collector-to-Base Voltage	VCBC		1500	V
Collector-to-Emitter Votlage	VCI=0		800	V
Emitter-to-Base Voltage	VEBO		5	V
Collector Current	IC		15	А
Collector Current (Pulse)	ICF		30	Α
Base Current			3	А
Collector Dissipation		11	3.5	W
	1c=25°C		250	W
Junction Temperature	Tj		150	°C
Storage Temperature	-rtg		-55 to +150	°C

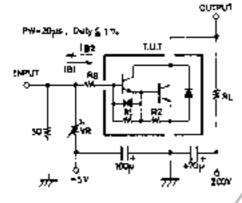
- Any and all SANYC products described or contained herein do not have specifications that can handle applications that require extremely high levels of reliability, such as life-support systems, aircraft's control systems, or other applications whose failure can be reasonably expected to result in serious physical and/or material damage. Consult with your SANYO representative nearest you before using any SANYC products described or contained herein in such applications.
- SANYO assumes no responsibility for equipment failures that result from using products at values that exceed, even momentarily, rated values (such as maximum ratings, operating condition ranges, or other parameters) listed in products specifications of any and all SANYO products described or contained herein.

SANYO Electric Co., Ltd. Semiconductor Bussiness Headquaters TOKYO OFFICE Tokyo Bldg., 1-10, 1 Chome, Ueno, Taito-ku, TOKYO, 110-8534 JAPAN

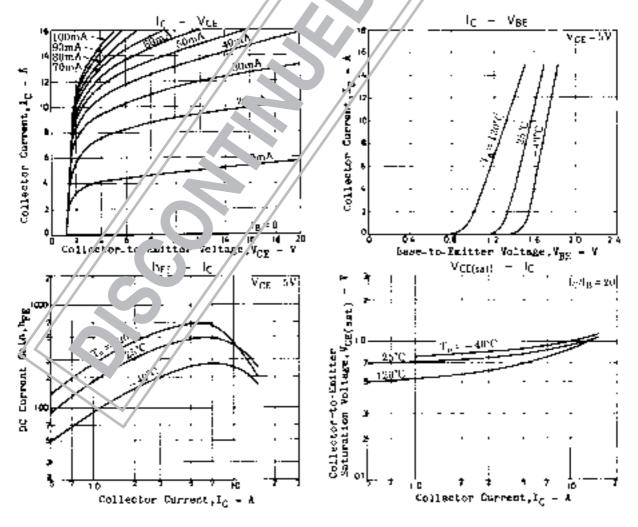
Electrical Characteristics at $Ta = 25^{\circ}C$

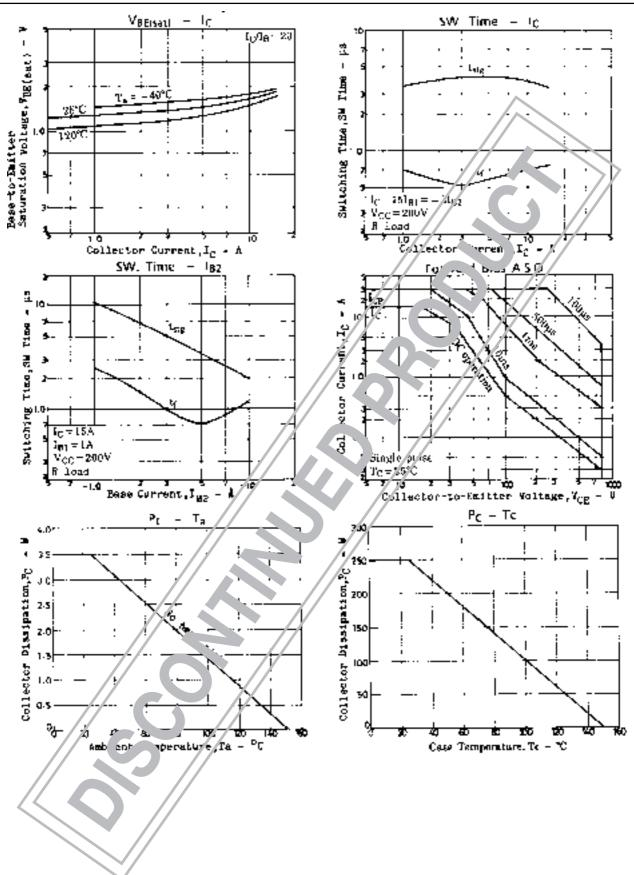
Parameter	Symbol	Conditions	Ratings			Unit
		Conditions		typ	max	Unit
Collector Cutoff Current	ICBO	V _{CB} =800V, I _E =0			0.1	mA
Emitter Cutoff Current	IEBO	V _{EB} =5V, I _C =0			600	mA
DC Current Gain	hFE	V _{CE} =5V, I _C =15A	25			
Collector Sustain Voltage	V _{CEO(sus)}	I _C =100mA, I _B =0	800			V
Collector-to-Emitter Saturation Voltage	V _{CE(sat)}	I _C =15A, I _B =0.75A			3.0	V
Base-to-Emitter Saturation Voltage	V _{BE(sat)}	I _C =15A, I _B =0.75A			2.5	V
Collector-to-Base Breakdown Voltage	V(BR)CBO	I _C =5mA, I _E =0	1 ,0			V
Diode Forward Voltage	VF	I _{EC} =15A			2 J	V
Fall Time	t _f	I_{C} =15A, I_{B1} =1A, I_{B2} =-5A, V_{CC} =200V, R_{L} =73.3 Ω			2.5	μs

Switching Time Test Circuit



Unit (resistance : V, capacitance : F)





- Specifications of any and all SA 1Y roc, cts described or contained herein stipulate the performance, characteristics, and functions the destribed products in the independent state, and are not guarantees of the performance characteristic, and functions of the described products as mounted in the customer's products or equipment. To v. if y symptoms and states that cannot be evaluated in an independent device, the customer should always evaluate the and test devices mounted in the customer's products or equipment.
- SANYO Electric Co., Ltd. vives to supply high-quality high-reliability products. However, any and all semiconductor products if w. n some probability. It is possible that these probabilistic failures could give rise to accident some more that could endanger human lives, that could give rise to smoke or fire, or that could cause comercise to other property. When designing equipment, adopt safety measures so that these kind of accidents or events cannot occur. Such measures include but are not limited to protective circuits and encorporate for safe design, redundant design, and structural design.
- In the evolution that any and all SANYO products described or contained herein fall under strategic products incluments services) controlled under the Foreign Exchange and Foreign Trade Control Law of Japan, such products must not be exported without obtaining export license from the Ministry of International made and industry in accordance with the above law.
- N part c this publication may be reproduced or transmitted in any form or by any means, electronic or meanic, including photocopying and recording, or any information storage or retrieval system, or othe se, without the prior written permission of SANYO Electric Co., Ltd.
- Any and all information described or contained herein are subject to change without notice due to product/technology improvement, etc. When designing equipment, refer to the "Delivery Specification" for the SANYO product that you intend to use.
- Information (including circuit diagrams and circuit parameters) herein is for example only ; it is not guaranteed for volume production. SANYO believes information herein is accurate and reliable, but no guarantees are made or implied regarding its use or any infringements of intellectual property rights or other rights of third parties.

This catalog provides information as of August, 1998. Specifications and information herein are subject to change without notice.