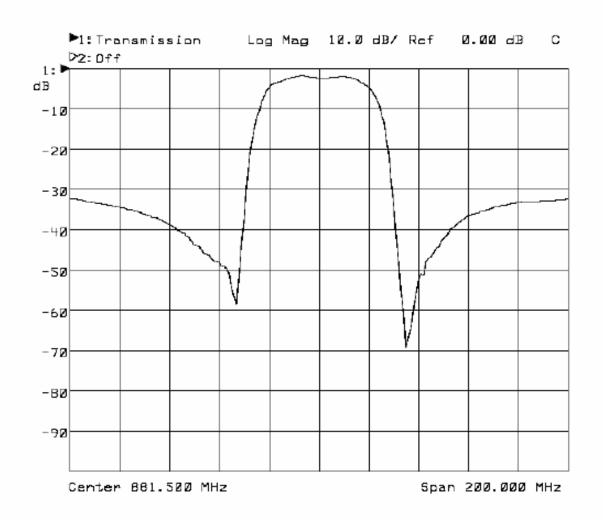


### DESCRIPTION

Miniature 869 to 894 MHz surface acoustic wave (SAW) bandpass filter in a 3.0x3.0 mm LCC package to be used as an RF front end filter in cellular phone equipment.

## **TYPICAL PERFORMANCE**





### MAXIMUM RATINGS

Parameter	Min	Max	Units
Operating Temperature Range	-40	+85	°C
Storage Temperature Range	-40	+85	°C
Input Power Level		+23	dBm
Max. D. C. Voltage between Each Terminal		10	V

### **SPECIFICATION**

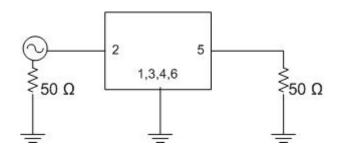
Parameter	Min	Тур	Max	Units
Center Frequency F <sub>C</sub>		881.5		MHz
Bandwidth	25			MHz
Insertion Loss <sup>1</sup>			3.0	dB
Passband Amplitude Ripple <sup>1</sup>			1.8	dB
Stopband Rejection <sup>2</sup> , DC to 800 MHz	20			dB
Stopband Rejection <sup>2</sup> , 824 to 869 MHz	35			dB
Stopband Rejection <sup>2</sup> , 978 to 106 MHz	25			dB
Stopband Rejection <sup>2</sup> , 1088 to 1119 MHz	30			dB
Stopband Rejection <sup>2</sup> , 1119 to 2600 MHz	20			
Return Loss <sup>1</sup>	10			dB
Terminating Impedance		50		Ω// 0nF

Notes: 1. Within passband: 869 to 894 MHz MHz

2. Rejection relative to insertion loss

# **TEST CIRCUIT**

50 ohm single-ended No matching circuit required

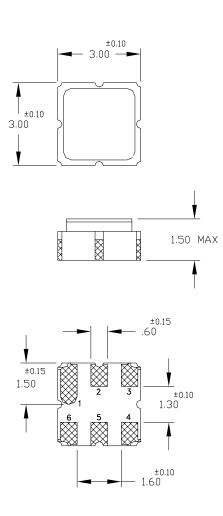


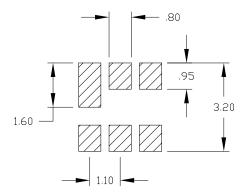


# PACKAGE OUTLINE AND SUGGESTED PCB FOOTPRINT

3.0 X 3.0 MM, SMP

SUGGESTED PCB FOOTPRINT





PIN NO.	DESCRIPTION	
2	INPUT	
5	OUTPUT	
1, 3, 4, 6	GROUND	

NOTES: DIMENSIONS IN MM

All specifications are believed to be accurate and reliable. However, ICS reserves the right to make changes without notice. © 2005 Integrated Circuit Systems, Inc. All rights reserved.