4-35

SRS 3D SURROUND AUDIO PROCESSOR

GENERAL DESCRIPTION

The NJM2178 is a SRS 3D surround audio processor regenerating the 3D surround sound by two speakers.

It regenerates 3D surround sound from both of monaural and stereo input.

The features of wide operating voltage range, wide dynamic range, low output noise are suitable for any audio applications.

(4.7 to 13V)

(>110dB)

(-3dB typ.)

SD1P30, SDMP30

(11mA typ. at 3D-STEREO mode)

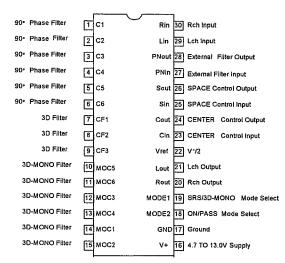
 $(22 \mu Vrms typ. at 3D-STERE0 mode)$

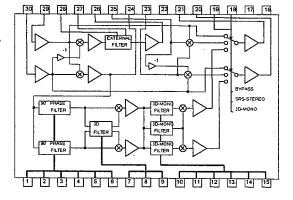
FEATURES

- Operating Voltage
- Low Supply Current
- Wide Dynamic Range
- Low Output Noise
- BYPASS Gain
- BYPASS FUNCTION (Through)
- SPACE and CENTER control
- Internal Mode Control Switch (2bit)
- Bipolar Technology
- Package Outline

PIN CONFIGURATION

BLOCK DIAGRAM







TANALANA

NJM2178L

NJM2178M



PACKGE OUTLINE



PRELIMINARY



SRS(

NJM2178

MABSOLUTE MAXIMUM RATING (Ta=25°C)

PARAMETER	SYMBOL	RATINGS	UNIT
Supply Voltage	۷+	7	V
Power Dissipation	Pp	(SD1P30) 700 (SDMP30) 700	mW
Operating Temperature Range	Topr	-20 to +75	°C
Storage Temperature Range	Tstg	-40 to +125	°C

■ELECTRICAL CHARACTERISTICS (V⁺=12V, Ta=25°C, Vin=OdBu(775mVrms), unless otherwise specified)

PARAMETER	SYMBOL	TEST CONDITION		MIN	ТҮР	MAX	UNIT
Operating Voltage	۷+			4. 7	12. 0	13. 0	٧
			BYPASS		9.0	14. 0	
Operating Current	l _{cc}	No Signal	3D-STEREO	-	11.0	17.0	mA
			3D-MONAURAL	-	14. 0	21.0	
Reference Voltage	V _{REF}	V ⁺ /2	-	5. 5	V ⁺ /2	6.5	۷
Maximum Input Voltage	V _{I NMAX}	Vin=Lch f=1kHz Vout=Lch at THD=3%	BYPASS	8.0 (1.95)	10. 0 (2. 45)	I	
		Vin=Lch f=125Hz Vout=Rch at THD=3% SPACE VR Max CENTER VR Min	3D-STEREO	2. 8 (1. 07)	4. 8 (1. 35)	-	dBu (Vrms)
		Vin=L, Rch f=300Hz Vout=Lch at THD=3%	3D-MONAURAL	5.0 (1.38)	7.0 (1.74)	-	
Channel Balance	CH _{BAL}	f=1kHz SPACE VR Min CENTER VR Min Lch→Rch Rch→Lch	3D-STEREO	-1.0	0. 0	1.0	dB
Output Noise	V _{NOISE}	Vin=GND DIN-AUDIO	3D-STERE0	-	22. 0	60. 0	
		Vin=GND DIN-AUDIO	3D-MONAURAL	-	35. 0	60. 0	μVrms
Total Harmonic Distortion	THD	Vin=-10dBu Lch f=1kHz SPACE VR Max CENTER VR Min	3D-STEREO	_	0. 10	_	%
		Vin=-10dBu L,Rch f=1kHz	3D-MONAURAL	-	0. 05	-	
Bypass Gain	G _{Bypass}	f=1kHz	BYPASS	-5.0	-3.0	-1.0	dB
Feed Through Gain	G _{through}	f≕1kHz SPACE VR Min CENTER VR Min L,Rch→L or Rch	3D-STEREO	-15. 3	-13. 3	-11.3	dB

4-36-

PARAMETER	SYMBOL	TEST CONDITION		MIN	түр	MAX	UNIT
L+R Gain	G _{L+R}	f=1kHz SPACE VR Min CENTER VR Max Lch→Rch	3D-STEREO	-10. 5	-8.5	-6.5	dB
L-R Gain	G _{L-R}	f=125Hz SPACE VR Max CENTER VR Min Lch→Rch	3D-STEREO	7. 0	9. 0	11.0	dB
3D-MONO Gain at Lch out	G _{MONOEL}	f=125Hz L, Rch—→Lch	3D-MONAURAL	2. 4	4.4	6. 4	dB
3D-MONO Gain at Rch out	G _{KONOER}	f=125Hz L, Rch—→Rch	3D-MONAURAL	2. 2	4. 2	6. 2	dB
MODE Select	VMODE	Vin=HIGH LEVEL	····	2.0	-	۷+	v
Control Voltage		Vin=LOW LEVEL		0.0	-	0.7	v

■ELECTRICAL CHARACTERISTICS (V⁺=12V, Ta=25°C, Vin=OdBu(775mVrms), unless otherwise specified)

MODE Switch

	MODE1	MODE2
BYPASS MODE	—	L
3D-STERE0	Н	Н
3D-MONAURAL	L	н

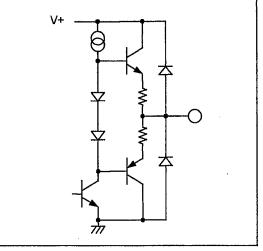
4

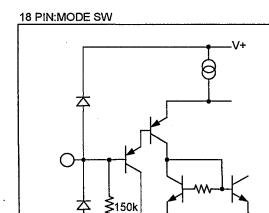
NJM2178

MIPIN FUNCTION

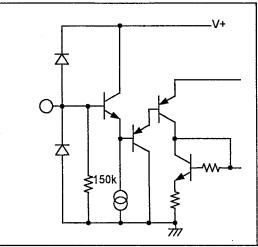
29,30 PIN:INPUT

20,21,22,24,26 PIN:OUTPUT





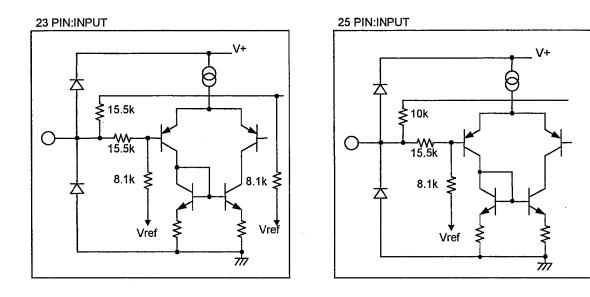




 $\overline{\mathcal{M}}$

4

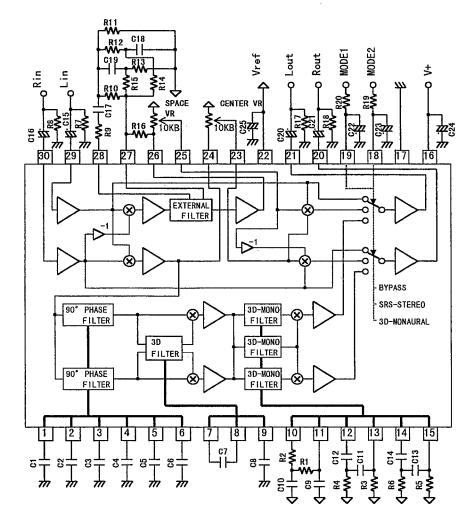
PIN FUNCTION



"New Japan Radio Co.,Ltd."

NJM2178

MAPPLICATION CIRCUIT

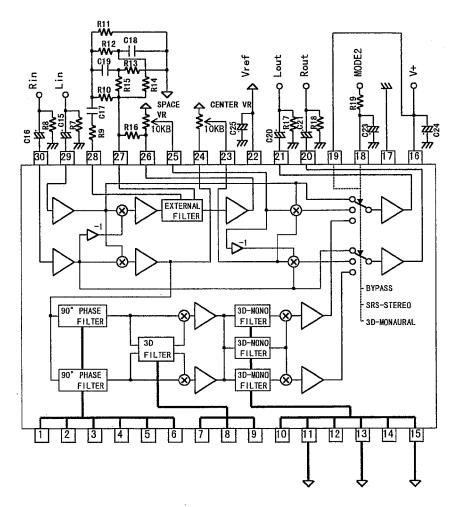


Parts No.	Value	Tolerance	Parts No.	Value	Tolerance
C1	0. 027 μ F		C24	100 μ F	
C2, C7	4700pF		R1, R3, R5	100k Ω	±5%
C3	470pF		R2, R4, R6, R17	10kΩ	±5%
C4, C10, C12, C14	0.1μF		R18, R19, R20	10kΩ	±5%
C5	0.015μF		R9	1kΩ	±5%
C6	2200pF		R10	110kΩ	±5%
C8	0. 47 μ F		R11	4. 3k Ω	±5%
C9, C11, C13	0. 01 μ F		R12	1.5kΩ	±5%
C17, C18	0. 47 μ F	±5%	R13	3. 9kΩ	±5%
C19	4700pF	±5%	R14	33kΩ	土5%
C15, C16, C20, C21	10 µ F		R7, R8, R15	47kΩ	±5%
C22, C23, C25	10 µ F		R16	62k Ω	±5%

4-40

-New Japan Radio Co.,Ltd.

APPLICATION CIRCUIT (only SRS 3D-STEREO mode)



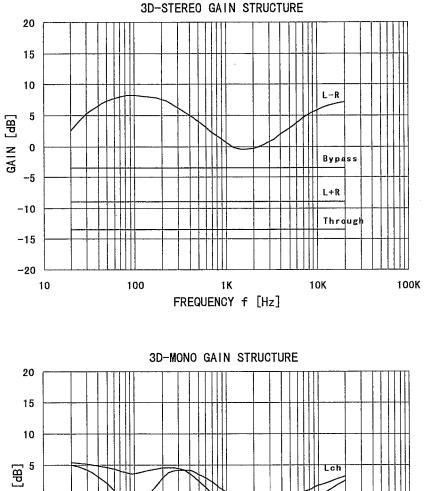
Parts No.	Value	Tolerance	Parts No.	Value	Tolerance
C17, C18	0.47μF	±5%	R10	110kΩ	±5%
C19	4700pF	±5%	R11	4.3kΩ	±5%
C15, C16, C20, C21	10 µ F		R12	1.5kΩ	±5%
C23, C25	10 µ F		R13	3.9kΩ	土5%
C24	100 μ F		R14	33k Ω	±5%
R17, R18, R19	10kΩ	土5%	R7, R8, R15	47kΩ	±5%
R9	1kΩ	±5%	R16	62k Ω	±5%

4

4-42-

4

TYPICAL CHARACTERISTICS



-New Japan Radio Co.,Ltd.

NOTE

The Sound Retrieval System (SRS) technology incorporated in the NJM2178 is owned by SRS Labs, a US Corporation. The SRS technology is protected under U.S. Patent No.4,866,774; 4,748,669; and 4,841,572 with numerous additional issued and pending foreign patents. The trademarks "SRS", "the SRS symbol" and "Sound Retrieval System" are registered in the U.S. and selected foreign countries.

In order to purchase and implement the NJM2178, all customers must enter into a license agreement directly with SRS Labs for the payment of royalties and to ensure proper trademark usage. Neither the purchase of the NJM2178, nor the corresponding sale of audio enhancement equipment conveys the right to commercialized recordings made with the Sound Retrieval System.

For further information, please contact: SRS Labs, Inc. 2909 Daimler Street. Santa Ana, CA 92705 USA Tel:949-442-1070 Fax:949-852-1099 http://www.srslabs.com

[CAUTION]

The specifications on this databook are only given for information, without any guarantee as regards either mistakes or omissions. The application circuits in this databook are described only to show representative usages of the product and not intended for the guarantee or permission of any right including the industrial rights.