



Electronics

# **Power Relay T92**

- 2 pole 30 A, 2 CO or 2 NO contacts
- High switching capacity up 30 A / 400 VAC
- DC- or AC coil
- 4 kV / 8 mm coil-contact
- Insulation to VDE 0631 and VDE 0700
- PCB- or quick connect terminals or chassis mount
- Adapter for DIN-rail mounting
- RoHS compliant (Directive 2002/95/EC) as per product date code 0509

Applications

Power supplies, heating & ventilation, control equipment



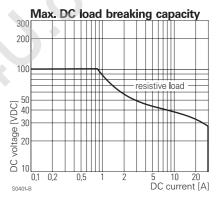
F0167-A

# Approvals

REG.-Nr. 5386 (addl. mounting version 5 in preperation), RL E22575, ILO15734 Technical data of approved types on request

## Contact data

Contact data			
Contact configuration	2 NO contacts	2 CO contacts	
Contact set	single contact		
Type of interruption	micro disconnection		
Rated current			
NO contact (PCB / flange mount)	30 / 25 A	30 / 25 A	
NC contact		3 A	
Rated voltage / max.switching voltage AC	400 / 600 VAC		
Maximum breaking capacity AC, NO / NC conta	ct 12 kVA	12 / 1.2 kVA	
Contact material	AgC	dO	
Minimum contact load	500m,	A, 12V	
Mechanical endurance	>5x10 <sup>6</sup>		
Rated frequency of operation with / without load	14 min <sup>-1</sup> /	120 min <sup>-1</sup>	



### Contact ratings

Туре	Load	Cycles
NO contacts, PCB version	30 A @ 400 VAC	1x10 <sup>5</sup>
NO contacts, flange mount version	25 A @ 400 VAC	1x10 <sup>5</sup>
NO / NC contacts, all versions	25 A / 3 A @ 400 VAC	3x10 <sup>4</sup>
NO / NC contacts, all versions	20 A / 3 A @ 28 VDC	1x10 <sup>5</sup>

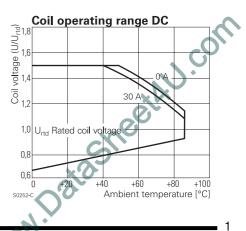
## Coil data

Rated coil voltage range DC coil	5110 VDC
AC coil	24240 VAC
Coil power DC coil	1700 mW
AC coil	4 VA
Operative range	1

### Coil versions, DC-coil

Coil	Rated	Operate	Release	Coil	Rated coil	
code	voltage	voltage	voltage	resistance	power	
	VDČ	VDC	VDČ	Ohm	mW	
12	12	9.0	1.2	86±10%	1674	
24	24	18.0	2.4	350±10%	1646	
48	48	36.0	4.8	1390±10%	1658	
110	110	83.0	11.0	7255±10%	1668	
All figures are given for call without presperaization, at embient temperature, 22°C						

All figures are given for coil without preenergization, at ambient temperature +23°C Other coil voltages on request



Datasheet Rev. EK1 Issued 2005/11 www.tycoelectronics.com www.schrackrelays.com Dimensions are in mm unless otherwise specified and are shown for reference purposes only. Product specification according to IEC 61810-1. Product data, technical parameters, test conditions and processing information only to be used together with the 'Definitions' at schrackrelays.com in the 'Schrack' section.

Specifications subject to change.



General Purpose Relays



Electronics

# Power Relay T92 (Continued)

### Coil versions, AC-coil 50/60 Hz

Coil	Rated	Frequ.	Operate	Release	DC-coil	Rated coil
code	voltage		voltage	voltage	resistance	power
	VAC	Hz	VAC	VAC	Ohm	VA
24	24	60	19.2	2.4	44±10%	4
120	110/120	50/60	96.0	12.0	950±10%	4
240	220/240	50/60	192.0	24.0	3800±10%	4
All figures are given for coil without preenergization, at ambient temperature +23°C						

Other coil voltages on request

## Insulation

Other data

RoHS - Directive 2002/95/EC

Shock resistance (destruction)

Operate- / release time Bounce time NO / NC contact

Category of protection

Flammability class according to UL94

Vibration resistance (function) NO / NC contact

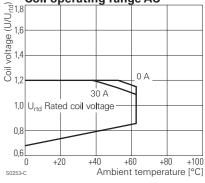
Shock resistance (function) NO / NC contact

AC-coil

Ambient temperature range DC-coil

insulation		
Insulation resistance coil-contact circuit	< 10 <sup>9</sup> Ohms	
Dielectric strength coil-contact circuit	4000 V <sub>rms</sub>	
open contact circuit	1500 V <sub>rms</sub>	
adjacent contact circuits	2000 V <sub>rms</sub>	
Clearance / creepage coil-contact circuit	≥ 8 / 9.5 mm	
Tracking index of relay base	PTI 100M	
Insulation to IEC 60664-1, VDE 0110b (2/79)		
Type of insulation coil-contact circuit	basic	
open contact circuit	functional	
adjacent contact circuits	basic	
Rated insulation voltage	400 V	
Pollution degree	2	
Rated voltage system	400/600 V	
Overvoltage category	III	

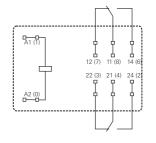
#### Coil operating range AC



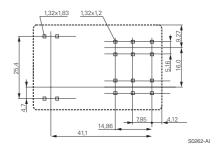
## PCB layout / terminal assignment

Bottom view on solder pins

#### PCB version







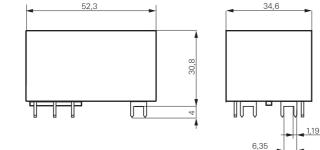
Only necessary terminals are present on 2 NO models.

## Dimensions

Relay weight

Packaging unit

PCB version



Datasheet Rev. EK1 Issued 2005/11 www.tycoelectronics.com www.schrackrelays.com Dimensions are in mm unless otherwise specified and are shown for reference purposes only. Product specification according to IEC 61810-1. Product data, technical parameters, test conditions and

compliant per product date code 0509

V-0

-40...+85°C

-40...+65°C

15 ms / 10 ms 10 ms / 15 ms

1.65 mm, 10...55 Hz

10 g, 11 ms half sine 100 g, 11 ms half sine

RT I (dust protected) RT III (wash tight)

86 g

30 pcs

processing information only to be used together with the 'Definitions' at schrackrelays.com in the

50292-4

'Schrack' section.

Specifications subject to change.

2

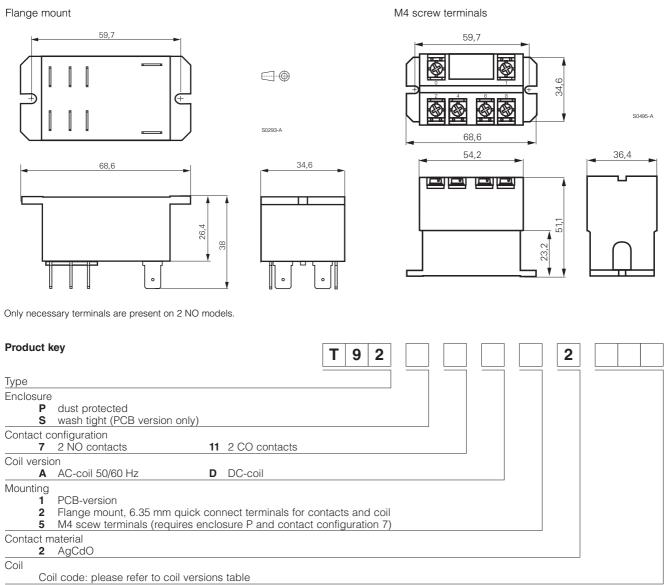


General Purpose Relays



Power Relay T92 (Continued)

## Dimensions



Other types on request

Product key	Version	Mounting	Cont.configuration	Coil	Coil	Part number
T92P11A22-24	dust-proof	flange mount	2 CO contacts	AC-coil	24 VAC	4-1393211-3
T92P11A22-240		Ŭ			240 VAC	4-1393211-4
T92P7A22-120			2 NO contacts		120 VAC	5-1393211-7
T92P7A22-240					240 VAC	6-1393211-2
T92P7D12-12		pcb-version		DC-coil	12 VDC	6-1393211-5
T92P7D22-12		flange mount				6-1393211-9
T92P7D22-24		-			24 VDC	7-1393211-1
T92S11A12-240	wash tight	pcb-version	2 CO contacts	AC-coil	240 VAC	8-1393211-2
T92S11A22-240	_	flange mount				8-1393211-7
T92S11D12-24		pcb-version		DC-coil	24 VDC	9-1393211-0
T92S7A12-240			2 NO contacts	AC-coil	240 VAC	9-1393211-9
T92S7A22-240		flange mount				0-1393212-5
T92S7D12-24		pcb-version		DC-coil	24 VDC	1-1393212-0
T92S7D22-24		flange mount				1-1393212-7

Datasheet Rev. EK1 Issued 2005/11 www.tycoelectronics.com www.schrackrelays.com

Dimensions are in mm unless otherwise specified and are shown for reference purposes only.

Product specification according to IEC 61810-1. Product data, technical para-meters, test conditions and

processing information only to be used together with the 'Definitions' at schrackrelays.com in the 'Schrack' section.

Specifications subject to change.

3