

RoHS Compliant



MABACT0059 V1P

1:1 Transmission Line Transformer 4.5 - 3000MHz

Features

- Surface mount
- Wide frequency range
- 1:1 impedance
- Lead Free
- RoHS* Compliant and is 260°C reflow compatible.
- Available on Tape and Reel, reel quantity 2000

Description

M/A Com's MABACT0059 is a 1:1 Transmission Line Transformer. The windings of the MABACT0059 are welded to the package substrate for improved reliability and to eliminate lead content. This Transformer is ideally suited for CATV and Satellite STB/Subscriber applications.

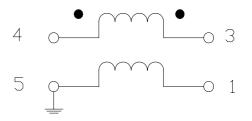
Ordering Information

Part Number	Package		
MABACT0059	2000 piece reel		

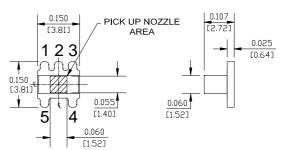
Pin Configuration

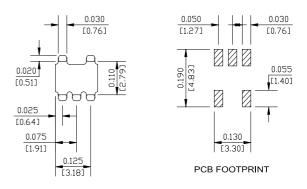
Function	Pin Number		
Secondary	1		
Not Connected	2		
Secondary Dot	3		
Primary dot	4		
Primary	5		


Schematic



Case Style SM-22B







^{*} Restrictions on Hazardous Substances, European Union Directive 2002/95/EC.

M/A-COM Inc. and its affiliates reserve the right to make changes to the product(s) or information contained herein without notice. M/A-COM makes no warranty, representation or guarantee regarding the suitability of its products for any particular purpose, nor does M/A-COM assume any liability whatsoever arising out of the use or application of any product(s) or information.

[•] North America Tel: 800.366.2266 / Fax: 978.366.2266

[•] **Europe** Tel: 44.1908.574.200 / Fax: 44.1908.574.300

[•] Asia/Pacific Tel: 81.44.844.8296 / Fax: 81.44.844.8298



RoHS Compliant



MABACT0059 V1P

1:1 Transmission Line Transformer 4.5 - 3000MHz

Electrical Specifications: $T_A = 25$ °C, $Z_0 = 75\Omega$

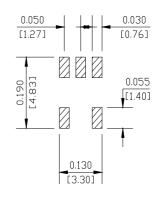
Parameter	Test Conditions	Units	Min.	Тур.	Max.
Frequency Range	4.5 – 3000 MHz				
Insertion Loss 1 (Pin 4 to Pin 3)	4.5 – 1000 MHz	dB	_	0.07	1.0
Insertion Loss 1	1000 – 2000 MHz	dB		0.63	2.0
Insertion Loss 1	2000 – 2500 MHz	dB		1.93	5.0
Insertion Loss 1	2500 – 3000 MHz	dB		4.20	6.5
Insertion Loss 2 (Pin 4 to Pin 1)	4.5 – 1000 MHz	dB	_	0.29	1.0
Insertion Loss 2	1000 – 2000 MHz	dB		0.08	2.0
Insertion Loss 2	2000 – 2500 MHz	dB		2.00	6.0
Insertion Loss 2	2500 – 3000 MHz	dB		5.30	8.4
Amp Unbalance (Nominal 0dB)	4.5 – 20 MHz	dB	_	±1.0	±1.2
	20 – 1000 MHz	dB		±0.3	±1.0
Phase Balance (Nominal 180°)	4.5 – 1000 MHz	0	_	±0.03	±20
Input return Loss (Pin 4)	4.5 – 1000 MHz	dB	15	26.30	_

Absolute Maximum Ratings ^{1,2}

	Absolute Maximum		
RF Power	250 mW		
DC Current	30 mA		
Operating/Storage Temperature	-40° C to +85° C		

Exceeding any one or combination of these limits may cause permanent damage to this device.

Suggested Footprint



PCB FOOTPRINT

M/A-COM does not recommend sustained operation near these survivability limits.

[•] North America Tel: 800.366.2266 / Fax: 978.366.2266

[•] Europe Tel: 44.1908.574.200 / Fax: 44.1908.574.300

[•] Asia/Pacific Tel: 81.44.844.8296 / Fax: 81.44.844.8298



RoHS Compliant



MABACT0059 V1P

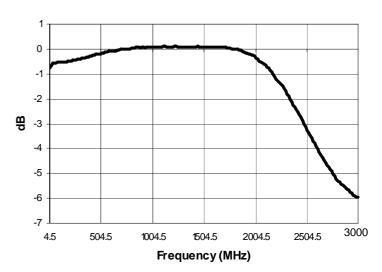
1:1 Transmission Line Transformer 4.5 - 3000MHz

Typical Performance Curves @ $T_A = 25$ °C, $Z_0 = 75\Omega$

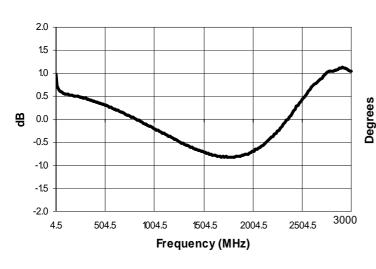
Insertion Loss Port 1 (Pin 4 to Pin 3)

9 -3 -4 -5 -6 -4.5 504.5 1004.5 1504.5 2004.5 2504.5 3000 Frequency (MHz)

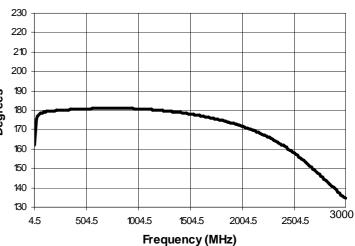
Insertion Loss Port 2 (Pin 4 to Pin 1)



Amplitude Unbalance



Phase Unbalance



M/A-COM Inc. and its affiliates reserve the right to make changes to the product(s) or information contained herein without notice. M/A-COM makes no warranty, representation or guarantee regarding the suitability of its products for any particular purpose, nor does M/A-COM assume any liability whatsoever arising out of the use or application of any product(s) or information.

North America Tel: 800.366.2266 / Fax: 978.366.2266

[•] Europe Tel: 44.1908.574.200 / Fax: 44.1908.574.300

[•] Asia/Pacific Tel: 81.44.844.8296 / Fax: 81.44.844.8298