

Point-of-Load Alliance

LA SMT30E Series ARTI



12 Vin Single Output

DC-DC CONVERTERS

Non-isolated POL Converter

NEW Product







- Input voltage range: 8 Vdc to 14 Vdc
- Output voltage range: 0.8 Vdc to 3.63 Vdc
- Ultra high efficiency: 91% @ 12 Vin and 3.3 Vout
- Extremely low internal power dissipation
- Minimal thermal design concerns
- Designed in reliability: MTBF of 3,289,053 hours per Telcordia SR-332
- Ideal solution where board space is at a premium or tighter card pitch is required
- Industry standard surface-mount footprint
- Available RoHS compliant

The SMT30E series are non-isolated dc-dc converters packaged in a surface-mount footprint giving designers a cost effective solution for conversion from a 12 V source. The SMT30E has a wide input range (8 Vdc to 14 Vdc) and offers a wide 0.8 Vdc to 3.63 Vdc output voltage range with a 30 A load, which allows for maximum design flexibility and a pathway for future upgrades. The SMT30E is designed for applications that include distributed power, workstations, optical network and wireless applications. Implemented using state of the art surface-mount technology and automated manufacturing techniques, the SMT30E offers compact size and efficiencies of up to 91%.



Patent No. 6,786,736





2 YEAR WARRANTY

All specifications are typical at 12 Vin and 1.5 Vout, full load at 25 °C unless otherwise stated. C_{out} = 100 μF

SPECIFICATIONS

OUTPUT SPECIFICATIONS

Voltage adjustability		0.8-3.63 Vdc
Setpoint accuracy		±1.3% typ.
Line regulation		±0.2% typ.
Load regulation		±1.5% typ.
Total error band		±3.0% typ.
Minimum load		0 A
Overshoot/undershoot		None
Ripple and noise	5 Hz to 20 MHz	60 mV pk-pk 25 mV rms
Temperature coefficient		±0.01%/°C
Transient response Slew rate = 0.5 A/μs	1.5 Vout	50% to 75% load step 3% max. deviation 10 μs recovery to within ±1.0%
Remote sense		10% Vo compensation

EMC CHARACTERISTICS

Electrostatic discharge	EN61000-4-2, IEC801-2
Conducted immunity	EN61000-4-6
Radiated immunity	EN61000-4-3

GENERAL SPECIFICATIONS

Efficiency	@ 12 Vin, 3.3 Vout		91% typ.	
Insulation voltage			Non-isolated	
Switching frequency	Fixed		1.3 MHz typ.	
Approvals and standards		ι	EN60950-1 JL/cUL60950-1	
Material flammability			UL94V-0	
Dimensions	(LxWxH)		3.46 x 8.10 mm x 0.319 inches	
Weight			6.3 g (0.22 oz)	
Coplanarity			100 µm	
MTBF	Telcordia SR	-332 3	3,289,053 hours	

INPUT SPECIFICATIONS

INPUT SPECIFICATIONS		
Input voltage range		8-14 Vdc
Input current	No load (max.)	250 mA
Input current (max.)		9.2 A max. @ lo max. and Vout = 3.3 V
Input reflected ripple		220 mA rms
Remote ON/OFF		(See Note 1)
Start-up time		20 ms

ENVIRONMENTAL SPECIFICATIONS

Thermal performance	Operating ambient, temperature	-40 °C to +85 °C		
	Non-operating	-40 °C to +125 °C		
MSL	JEDEC J-STD-020C	Level 3		

PROTECTION

Short-circuit	Continuous			
Thermal	Automatic recovery			

International Safety Standard Approvals



UL/cUL CAN/CSA 22.2 No. EI74104 UL 60950 File No. EI74104





Point-of-Load Alliance

LA SMT30E Series ARTI



12 Vin Single Output

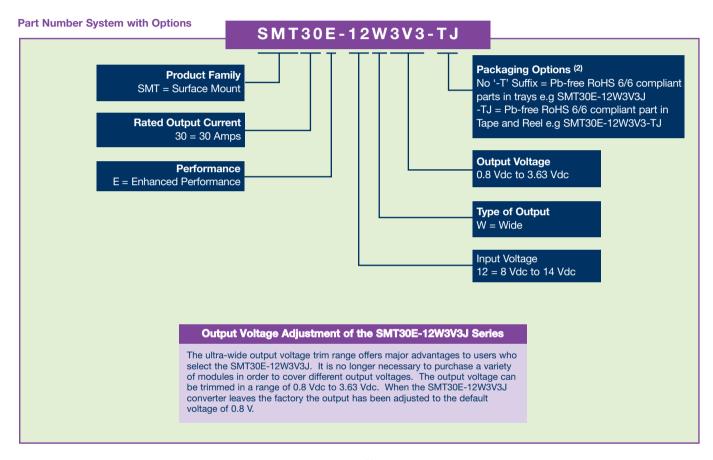
DC-DC CONVERTERS | Non-isolated POL Converter

2

For the most current data and application support visit www.artesyn.com/powergroup/products.htm

NEW Product

OUTPUT POWER	INPUT	OUTPUT	OUTPUT	OUTPUT CURRENT	EFFICIENCY	REGU	LATION	MODEL
(MAX.)	VOLTAGE	VOLTAGE	(MIN.)	(MAX.)	(MAX.)	LINE	LOAD	NUMBER (2, 3)
99 W	8-14 Vdc	0.8-3.63 Vdc	0 A	30 A	91%	±0.2%	±1.5%	SMT30E-12W3V3J



Notes

1 The SMT30E features a 'Positive Logic' Remote ON/OFF operation. If not using the Remote ON/OFF pin, leave the pin open (the converter will be on). The Remote ON/OFF pin is referenced to ground.

The following conditions apply for the SMT30E:

Configuration

Remote pin open circuit Remote pin pulled low [Von/off < 0.8 V] Remote pin pulled high [Von/off >2.8 V]

Converter Operation

Unit is ON Unit is OFF Unit is ON

A 'Negative Logic' Remote ON/OFF version is also possible with this converter. To order please place the suffix 'R' towards the end of the model number, e.g. SMT30E-12W3V3-TRJ.

- 2 TSE RoHS 5/6 (non Pb-free) compliant versions may be available on special request, please contact your local sales representative for details.
- NOTICE: Some models do not support all options. Please contact your local Artesyn representative or use the on-line model number search tool at http://www.artesyn.com/powergroup/products.htm to find a suitable alternative.

Notes

- A The derating curves represent the condition at which internal components are within the Artesyn derating guidelines.
- B Characteristic data has been developed from actual products tested at 25 °C. This data is considered typical data for the converter.



ASMT30E Series ART



12 Vin Single Output

DC-DC CONVERTERS

Non-isolated POL Converter

For the most current data and application support visit www.artesyn.com/powergroup/products.htm

NEW Product

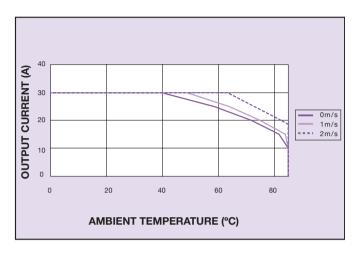


Figure 1 - Derating Curve Vin = 12 V, Output Voltage = 1.0 V (See Note A)

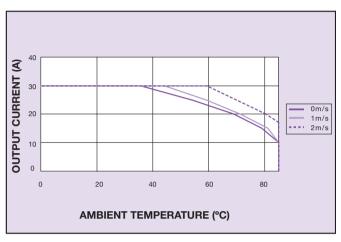


Figure 2 - Derating Curve Vin = 12 V, Output Voltage = 1.5 V (See Note A)

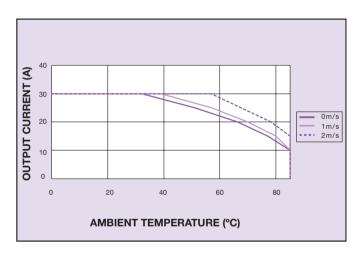


Figure 3 - Derating Curve Vin = 12 V, Output Voltage = 1.8 V (See Note A)

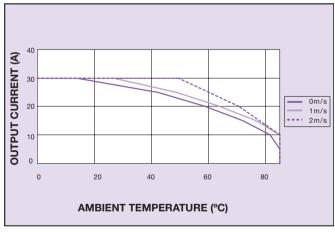


Figure 4 - Derating Curve Vin = 12 V, Output Voltage = 2.5 V (See Note A)

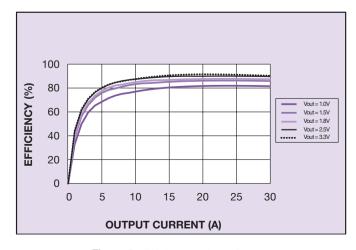


Figure 5 - Efficiency vs Load Current Vin = 12 V (See Note B)

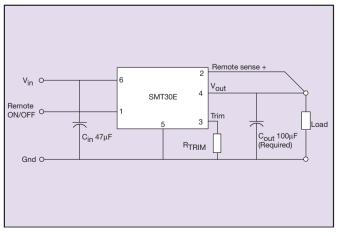


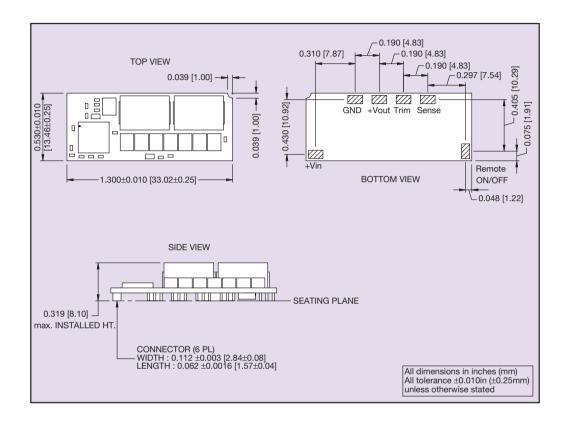
Figure 6 - Standard Application

DC-DC CONVERTERS Non-isolated POL Converter

4

For the most current data and application support visit www.artesyn.com/powergroup/products.htm

NEW Product



PIN CONNECTIONS			
PIN NUMBER	FUNCTION		
1	Remote ON/OFF		
2	Remote Sense +		
3	Trim		
4	+Vout		
5	Ground		
6 +Vin			

Figure 7 - Mechanical Drawing and Pinout Table

Datasheet © Artesyn Technologies® 2005

The information and specifications contained in this datasheet are believed to be correct at time of publication. However, Artesyn Technologies accepts no responsibility for consequences arising from printing errors or inaccuracies. The information and specifications contained or described herein are subject to change in any manner at any time without notice. No rights under any patent accompany the sale of any such product(s) or information contained herein.

Please consult our website for the following items: ✓ Application Note

www.artesyn.com