C&K PF Series5 Tumbler Miniature Snap-in Switchlocks

Features/Benefits

- Snap-in mounting
- Multi-pole and multi-position
- Positive detent

Typical Applications

- Computers
- Point-of-sale terminals
- Instrumentation





Specifications

CONTACT RATING: Q contact material: 4 AMPS @ 125 V AC or 28 V DC; 2 AMPS @ 250 V AC (UL/CSA). See page M-30 for additional ratings.

ELECTRICAL LIFE: 10,000 make-and-break cycles at full load. CONTACT RESISTANCE: Below 10 m Ω typ. initial @

2-4 V DC, 100 mA, for both silver and gold plated contacts.

INSULATION RESISTANCE: $10^9 \ \Omega$ min.

DIELECTRIC STRENGTH: 1,000 Vrms min. @ sea level.

INDEXING: 45°: 3 positions, 90°:2 positions.

Materials

LOCK: 6/6 nylon with matte finish (UL 94V-2), black,

5 tumbler, single bitted lock with integral detent mechanism.

KEYS: Two nickel plated brass keys with black plastic head.

SWITCH HOUSING: 6/6 nylon (UL 94V-2).

CONTACTS & TERMINALS: Q contact material: Copper, silver plated. See page M-30 for additional contact materials.

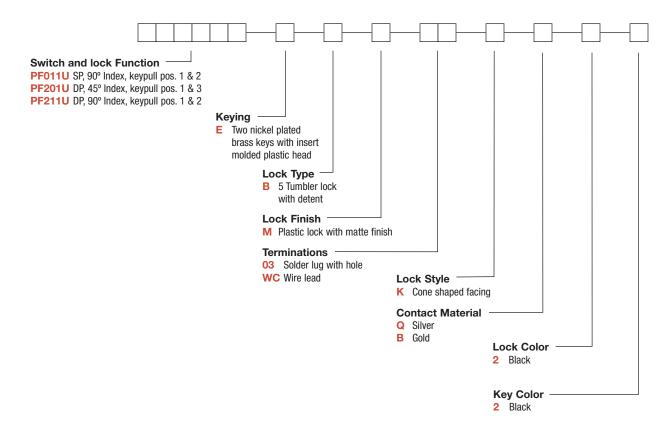
TERMINAL SEAL: Epoxy.

NOTE: Any models supplied with Q or B contact material are RoHS compliant. For the latest information regarding RoHS compliance, please go to: www.ittcannon.com/rohs.

NOTE: Specifications and materials listed above are for switchlocks with standard options. For information on specific and custom switchlocks, consult Customer Service Center.

Build-A-Switch

To order, simply select desired option from each category and place in the appropriate box. Available options are shown and described on pages M–28 through M–30. For additional options not shown in catalog, consult Customer Service Center.





Dimensions are shown: Inch (mm) Specifications and dimensions subject to change

C&K PF Series

5 Tumbler Miniature Snap-in Switchlocks

SWITCH AND LOCK FUNCTION -----

| | SINGLE & DOUBLE POLE SWITCHES | | | | | | |
|--------------|-------------------------------|---------------------|-----------------|----------|-----------------------|-----------------------|----------|
| | | CONNECTED TERMINALS | | | | | |
| NO. POLES | MODEL NO. | POS. 1 | POS. 2 | POS. 3 | KEY PULL POSITIONS | LOCK CONFIGURATION | INDEXING |
| DP | PF201U | 8-1, 4-5 | 1-2, 5-6 | 2-3, 6-7 | Positions 1 & 3 | POS. 1 | 45° |
| SP DP | PF011U PF211U | 8-1 8-1, 4-5 | 1-3 1-3, 5-7 | | Positions 1 & 2 | POS. 1 | 90° |

All models ${}_{\otimes}$ $\mbox{\bf 3}$ $\mbox{\bf 6}$ ${}^{\circ}$ with all options when ordered with 'Q' contact material.

LEGEND

• = Detent Positions (45° or 90°)

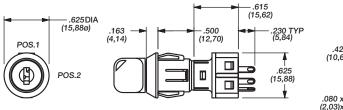
= Key pull possible in these positions.

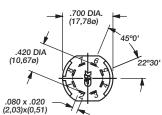
Stop Positions

TERMINAL NUMBERS



Terminal numbers molded on housing.

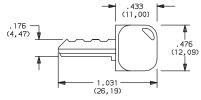




Part number shown: PF011UEBM03KQ22



TWO NICKEL PLATED BRASS KEYS WITH INSERT MOLDED PLASTIC HEAD



| Key | part | number: | 334C1004102 |
|-----|------|---------|-------------|


| OPTION CODE | KEY COLOR | | |
|----------------|-----------|--|--|
| 2 | BLACK | | |
| | | | |

NOTE: All orders keyed alike, standard. For more than one key code, replacement keys, or other special features, consult Customer Service Center.





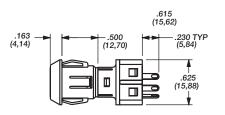
5 Tumbler Miniature Snap-in Switchlocks







5 TUMBLER LOCK WITH DETENT



| OPTION CODE | LOCK COLOR | |
|----------------|------------|--|
| 2 | BLACK | |

LOCK FINISH



PLASTIC LOCK WITH MATTE FINISH

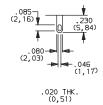


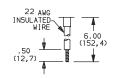
TERMINATIONS ---



03 SOLDER LUG WITH HOLE







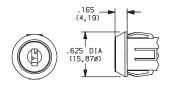
Black wire standard, other colors and lengths available, consult Customer Service Center. UL style 1015.

LOCK STYLE

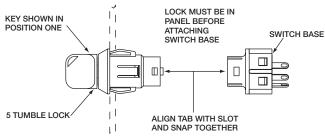




CONE SHAPED FACING

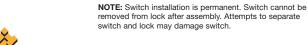


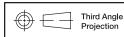
Switch and Lock Assembly Instructions



PANEL MOUNTING -.465 DIA. (11,81ø) . 225 - (5, 72) .562 (14,27)

Panel thickness: .050-.080 (1,27-2,03)





Dimensions are shown: Inch (mm) Specifications and dimensions subject to change

C&K PF Series 5 Tumbler Miniature Snap-in Switchlocks

CONTACT MATERIAL



| OPTION CODE | RoHS COMPLIANT* | RoHS COMPATIBLE* | CONTACT AND TERMINAL MATERIAL | RATING | |
|----------------|--------------------|---------------------|----------------------------------|-----------------------|---|
| Q | YES | YES | SILVER ² | POWER | 4 AMPS @ 125 V AC or 28 V DC; 2 AMPS @ 250 V AC (UL/CSA). |
| В | YES | YES | GOLD ¹ | LOW LEVEL/DRY CIRCUIT | 0.4 VA MAX. @ 20 V AC or DC MAX. |

^{*} Note: See Technical Data section of this catalog for RoHS compliant and compatible definitions and specifications.

AVAILABLE HARDWARE



Key Code: 041 PART NO. (ONE KEY) 334C1004102 BLACK

Material: Brass Finish: Nickel plate 6/6 Nylon insert molded head







Third Angle Projection

CONTACTS & TERMINALS: Copper, with gold plate over nickel plate.
CONTACTS & TERMINALS: Copper, silver plated (standard with all termination options).