

# **SA3417 / SA3417(B)**

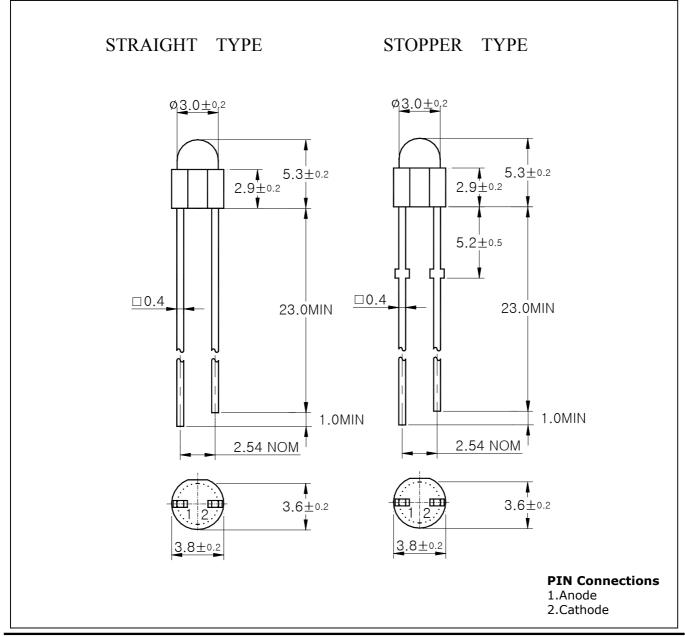
**LED Lamp** 

#### **Features**

- Red Colored transparency lens type
- \$\phi 3mm(T-1) all plastic mold type
- Available on tape

#### **Outline Dimensions**

unit: mm



KLA-9002-002

### Absolute maximum ratings

| Characteristic          | Symbol            | Ratings            | Unit |
|-------------------------|-------------------|--------------------|------|
| Power Dissipation       | $P_{D}$           | 85                 | mW   |
| Forward Current         | ${ m I}_{\sf F}$  | 30                 | mA   |
| *1Peak Forward Current  | ${ m I}_{\sf FP}$ | 50                 | mA   |
| Reverse Voltage         | $V_R$             | 4                  | V    |
| Operating Temperature   | $T_{opr}$         | -25~85             | °C   |
| Storage Temperature     | T <sub>stg</sub>  | -30~100            | °C   |
| *2Soldering Temperature | T <sub>sol</sub>  | 260° for 5 seconds |      |

<sup>\*1.</sup>Duty ratio = 1/16, Pulse width = 0.1ms

<sup>\*2.</sup>Keep the distance more than 2.0mm from PCB to the bottom of LED package



### **Electrical Characteristics**

| Characteristic                    | Symbol           | <b>Test Condition</b> | Min | Тур | Max | Unit |
|-----------------------------------|------------------|-----------------------|-----|-----|-----|------|
| Forward Voltage                   | $V_{F}$          | I <sub>F</sub> = 20mA | ı   | 2.0 | 2.7 | V    |
| * <sup>3</sup> Luminous Intensity | $I_{V}$          | $I_F=20mA$            | 43  | 80  | 155 | mcd  |
| Peak Wavelength                   | $\lambda_{ m P}$ | I <sub>F</sub> = 20mA | 1   | 630 | -   | nm   |
| Spectrum Bandwidth                | Δλ               | I <sub>F</sub> = 20mA | ı   | 35  | -   | nm   |
| Reverse Current                   | $ _{R}$          | V <sub>R</sub> =4V    | ı   | -   | 10  | uA   |
| * <sup>4</sup> Half Angle         | θ1/2             | I <sub>F</sub> = 20mA | -   | ±22 | -   | deg  |

<sup>\*3.</sup> Luminous Intensity Maximum tolerance for each Grade Classification limit is  $\pm 18\%$ 

<sup>\*3.</sup> Luminous Intensity classification

| J     | K      | L       |  |  |  |
|-------|--------|---------|--|--|--|
| 43~68 | 68~100 | 100~155 |  |  |  |

<sup>\*4.</sup>  $\theta$ 1/2 is the off-axis angle where the luminous intensity is 1/2 the peak intensity

KLA-9002-002

### **Characteristic Diagrams**

Fig. 1  $I_F$  -  $V_F$ 

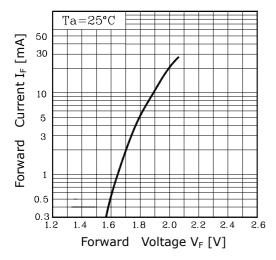


Fig.  $3 I_F - Ta$ 

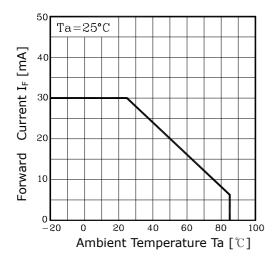


Fig. 2  $I_V$  -  $I_F$ 

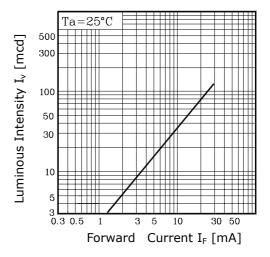


Fig.4 Spectrum Distribution

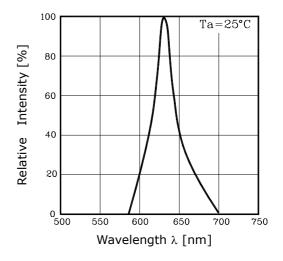
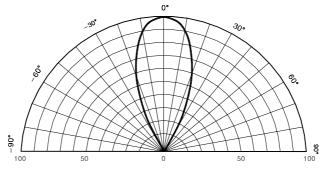


Fig. 5 Radiation Diagram



Relative Luminous Intensity Iv [%]

KLA-9002-002

## SA3417 / SA3417(B)

These AUK products are intended for usage in general electronic equipments (Office and communication equipment, measuring equipment, domestic electrification, etc.).

Please make sure that you consult with us before you use these AUK products in equipments which require high quality and/or reliability, and in equipments which could have major impact to the welfare of human life(atomic energy control, airplane, spaceship, traffic signal, combustion central, all types of safety device, etc.).

AUK cannot accept liability to any damage which may occur in case these AUK products were used in the mentioned equipments without prior consultation with AUK.

KLA-9002-002 4