

2x3mm QUAD-LEVEL RECTANGULAR LED LAMP

Part Number: WP917CK/4YGWT YELLOW / GREEN

Features

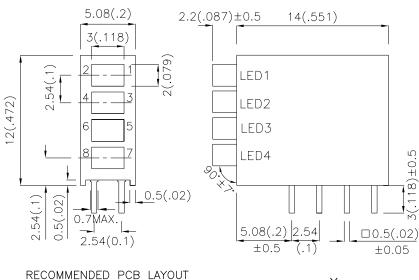
- •UNIFORM LIGHT OUTPUT.
- •SUITABLE FOR LEVEL INDICATOR.
- •LOW POWER CONSUMPTION.
- •I.C. COMPATIBLE.
- •LONG LIFE SOLID STATE RELIABILITY.
- •UL RATING:94V-0.
- •HOUSING MATERIAL: TYPE 66 NYLON.
- •RoHS COMPLIANT.

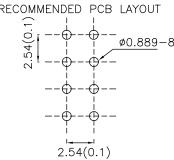
Description

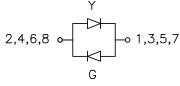
The Yellow source color devices are made with Gallium Arsenide Phosphide on Gallium Phosphide Yellow Light Emitting Diode.

The Green source color devices are made with Gallium Phosphide Green Light Emitting Diode.

Package Dimensions







- 1. All dimensions are in millimeters (inches).
- 2. Tolerance is $\pm 0.25(0.01")$ unless otherwise noted.
- 3. Lead spacing is measured where the leads emerge from the package.
- 4. Specifications are subject to change without notice.





SPEC NO: DSAF3498 **REV NO: V.3** DATE:APR/16/2007 **PAGE: 1 OF 5** APPROVED: WYNEC CHECKED: Allen Liu **DRAWN: S.J.LIU** ERP:1102002288

Selection Guide

Part No.	Dice	Lens Type	lv (mcd) [2] @ 20mA		Viewing Angle [1]
			Min.	Тур.	2 θ 1/2
WP917CK/4YGWT	YELLOW (GaAsP/GaP)	WHITE DIFFUSED	2.6	6	100°
	GREEN (GaP)	WHITE DIFFUSED	4	10	

Notes

- 1. θ 1/2 is the angle from optical centerline where the luminous intensity is 1/2 the optical centerline value.
- 2. Luminous intensity/ luminous Flux: +/-15%.

Electrical / Optical Characteristics at Ta=25°C

Symbol	Parameter	Device	Тур.	Max.	Units	Test Conditions
λpeak	Peak Wavelength	Yellow Green	590 565		nm	I _F =20mA
λD [1]	Dominant Wavelength	Yellow Green	588 568		nm	I _F =20mA
Δλ1/2	Spectral Line Half-width	Yellow Green	35 30		nm	I _F =20mA
С	Capacitance	Yellow Green	20 15		pF	V _F =0V;f=1MHz
V _F [2]	Forward Voltage	Yellow Green	2.1 2.2	2.5 2.5	V	I _F =20mA

Notes:

- 1.Wavelength: +/-1nm.
- 2. Forward Voltage: +/-0.1V.

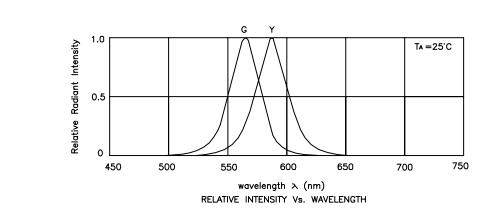
Absolute Maximum Ratings at Ta=25°C

Parameter	Yellow	Green	Units		
Power dissipation	75	62.5	mW		
DC Forward Current	30	25	mA		
Peak Forward Current [1]	140	140	mA		
Operating / storage Temperature	-40°C To +85°C				
Lead Solder Temperature [2]	260°C For 3 Seconds				
Lead Solder Temperature [3]	260°C For 5 Seconds				

Notes:

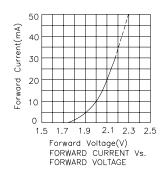
- 1. 1/10 Duty Cycle, 0.1ms Pulse Width.
- 2. 2mm below package base.
- 3. 5mm below package base.

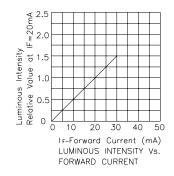
SPEC NO: DSAF3498 REV NO: V.3 DATE:APR/16/2007 PAGE: 2 OF 5
APPROVED: WYNEC CHECKED: Allen Liu DRAWN: S.J.LIU ERP:1102002288

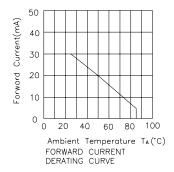


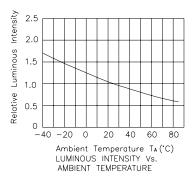
Yellow

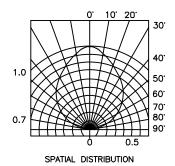
WP937RS/YGW





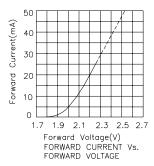


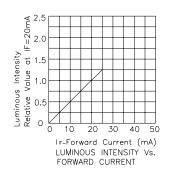


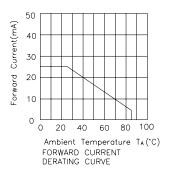


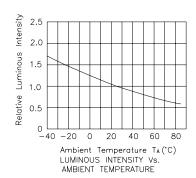
SPEC NO: DSAF3498 APPROVED: WYNEC REV NO: V.3 CHECKED: Allen Liu DATE:APR/16/2007 DRAWN: S.J.LIU PAGE: 3 OF 5 ERP:1102002288

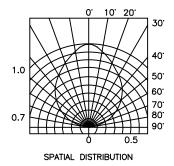
Green



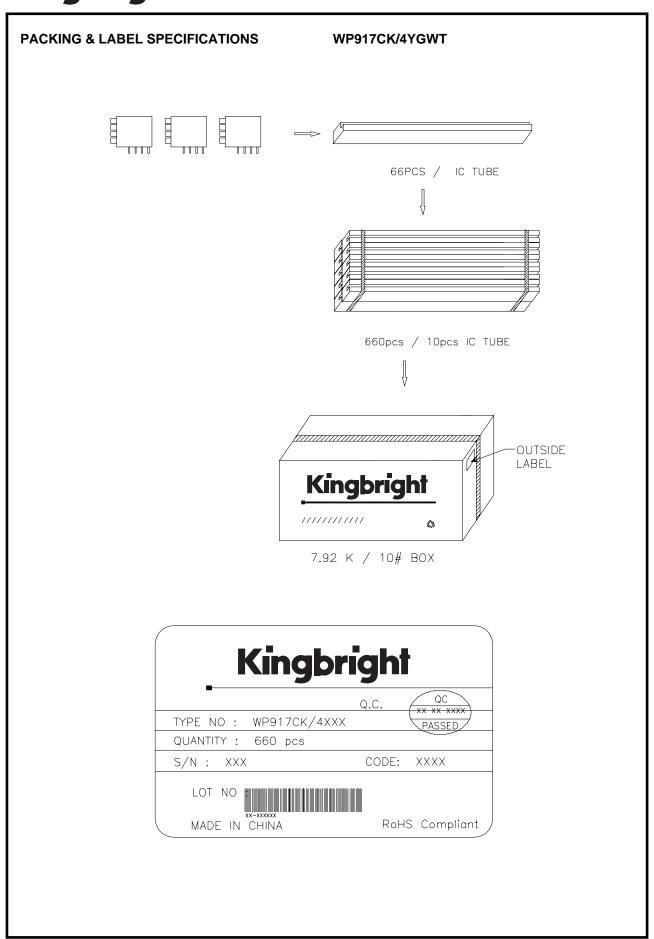








SPEC NO: DSAF3498 REV NO: V.3 DATE:APR/16/2007 PAGE: 4 OF 5
APPROVED: WYNEC CHECKED: Allen Liu DRAWN: S.J.LIU ERP:1102002288



SPEC NO: DSAF3498 APPROVED: WYNEC REV NO: V.3 CHECKED: Allen Liu DATE:APR/16/2007 DRAWN: S.J.LIU PAGE: 5 OF 5 ERP:1102002288