



# JUNCTION FIELD EFFECT TRANSISTOR 2SK2552B

# N-CHANNEL SILICON JUNCTION FIELD EFFECT TRANSISTOR FOR IMPEDANCE CONVERTER OF ECM

# DESCRIPTION

The 2SK2552B is suitable for converter of ECM.

General-purpose product.

#### **FEATURES**

- Low noise:
- -108.5 dB TYP. (V<sub>DD</sub> = 2.0 V, C = 5 pF, R<sub>L</sub> = 2.2 kΩ)
- Especially suitable for audio and telephone
- Small package: SC-75 (USM)

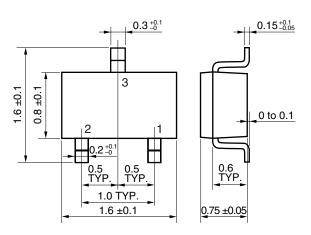
## **ORDERING INFORMATION**

PART NUMBER	PACKAGE
2SK2552B	SC-75 (USM)

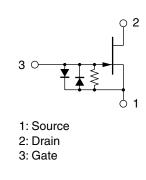
## ABSOLUTE MAXIMUM RATINGS (TA = 25°C)

Drain to Source Voltage (VGs = $-1.0$ V)	VDSX	20	V
Gate to Drain Voltage	Vgdo	-20	V
Drain Current	lо	10	mA
Gate Current	lg	10	mA
Total Power Dissipation	Pτ	100	mW
Junction Temperature	Tj	125	°C
Storage Temperature	Tstg	–55 to +125	°C

# PACKAGE DRAWING (Unit: mm)



#### **EQUIVALENT CIRCUIT**



Caution Please take care of ESD (Electro Static Discharge) when you handle the device in this document.

The information in this document is subject to change without notice. Before using this document, please confirm that this is the latest version. Not all products and/or types are available in every country. Please check with an NEC Electronics sales representative for availability and additional information.

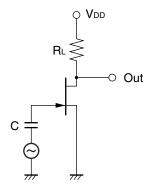
# ELECTRICAL CHARACTERISTICS (TA = 25°C)

CHARACTERISTICS	SYMBOL	TEST CONDITIONS	MIN.	TYP.	MAX.	UNIT
Zero Gate Voltage Drain Cut-off Current	IDSS VDS = 2.0 V, VGS = 0 V		90	200	430	μA
Gate Cut-off Voltage	V <sub>GS(off)</sub>	V <sub>DS</sub> = 2.0 V, I <sub>D</sub> = 1.0 μA		-0.37	-1.0	V
Forward Transfer Admittance	<b>y</b> fs1	V <sub>DS</sub> = 2.0 V, I <sub>D</sub> = 30 μA, f = 1.0 kHz	300	480		μS
	yfs2	V <sub>DS</sub> = 2.0 V, V <sub>GS</sub> = 0 V, f = 1.0 kHz	750	1300		μS
Input Capacitance	Ciss	V <sub>DS</sub> = 2.0 V, V <sub>GS</sub> = 0 V, f = 1.0 MHz		4.0		pF
Voltage Gain	Gv	V <sub>DD</sub> = 2.0 V, C = 5 pF, R <sub>L</sub> = 2.2 kΩ,		-1.0		dB
		Vıℕ = 10 mV, f = 1 kHz				
Noise Voltage	NV	V <sub>DD</sub> = 2.0 V, C = 5 pF, RL = 2.2 kΩ,		-108.5		dB
		A-curve				

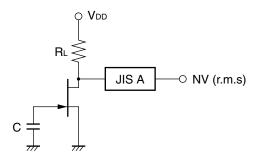
#### **IDSS CLASSIFICATION**

MARKING	CE	CF	СН	CJ
loss (µA)	90 to 180	150 to 240	210 to 350	320 to 430

# VOLTAGE GAIN TEST CIRCUIT

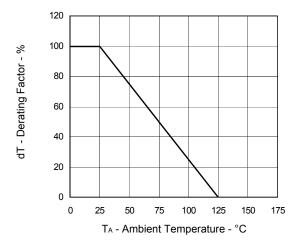


# NOISE VOLTAGE TEST CIRCUIT



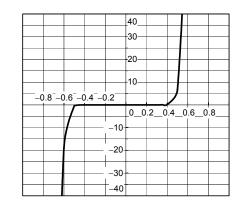
# **TYPICAL CHARACTERISTICS (TA = 25^{\circ}C)**

DERATING FACTOR OF POWER DISSIPATION

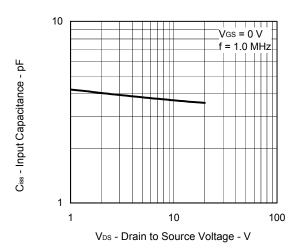


GATE TO SOURCE CURRENT vs. GATE TO SOURCE VOLTAGE

les - Gate to Source Current - μA

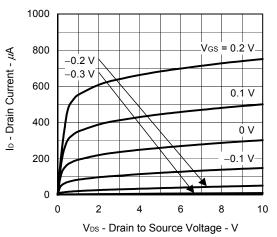


VGS - Gate to Source Voltage - V

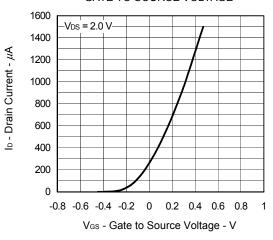


#### INPUT CAPACITANCE vs. DRAIN TO SOURCE VOLTAGE

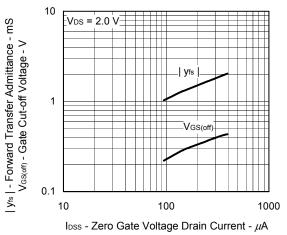
DRAIN CURRENT vs. DRAIN TO SOURCE VOLTAGE

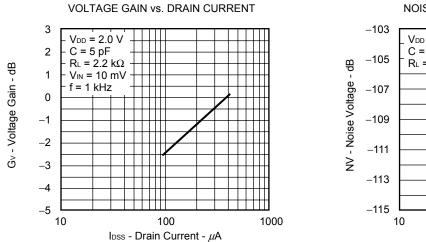


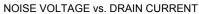
DRAIN CURRENT vs. GATE TO SOURCE VOLTAGE

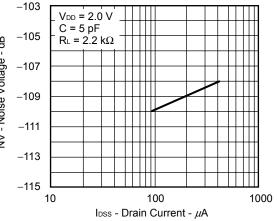


FORWARD TRANSFER ADMITTANCE AND GATE CUT-OFF VOLTAGE vs. ZERO GATE VOLTAGE DRAIN CURRENT









- The information in this document is current as of August, 2004. The information is subject to change without notice. For actual design-in, refer to the latest publications of NEC Electronics data sheets or data books, etc., for the most up-to-date specifications of NEC Electronics products. Not all products and/or types are available in every country. Please check with an NEC Electronics sales representative for availability and additional information.
- No part of this document may be copied or reproduced in any form or by any means without the prior written consent of NEC Electronics. NEC Electronics assumes no responsibility for any errors that may appear in this document.
- NEC Electronics does not assume any liability for infringement of patents, copyrights or other intellectual property rights of third parties by or arising from the use of NEC Electronics products listed in this document or any other liability arising from the use of such products. No license, express, implied or otherwise, is granted under any patents, copyrights or other intellectual property rights of NEC Electronics or others.
- Descriptions of circuits, software and other related information in this document are provided for illustrative purposes in semiconductor product operation and application examples. The incorporation of these circuits, software and information in the design of a customer's equipment shall be done under the full responsibility of the customer. NEC Electronics assumes no responsibility for any losses incurred by customers or third parties arising from the use of these circuits, software and information.
- While NEC Electronics endeavors to enhance the quality, reliability and safety of NEC Electronics products, customers agree and acknowledge that the possibility of defects thereof cannot be eliminated entirely. To minimize risks of damage to property or injury (including death) to persons arising from defects in NEC Electronics products, customers must incorporate sufficient safety measures in their design, such as redundancy, fire-containment and anti-failure features.
- NEC Electronics products are classified into the following three quality grades: "Standard", "Special" and "Specific".

The "Specific" quality grade applies only to NEC Electronics products developed based on a customerdesignated "quality assurance program" for a specific application. The recommended applications of an NEC Electronics product depend on its quality grade, as indicated below. Customers must check the quality grade of each NEC Electronics product before using it in a particular application.

- "Standard": Computers, office equipment, communications equipment, test and measurement equipment, audio and visual equipment, home electronic appliances, machine tools, personal electronic equipment and industrial robots.
- "Special": Transportation equipment (automobiles, trains, ships, etc.), traffic control systems, anti-disaster systems, anti-crime systems, safety equipment and medical equipment (not specifically designed for life support).
- "Specific": Aircraft, aerospace equipment, submersible repeaters, nuclear reactor control systems, life support systems and medical equipment for life support, etc.

The quality grade of NEC Electronics products is "Standard" unless otherwise expressly specified in NEC Electronics data sheets or data books, etc. If customers wish to use NEC Electronics products in applications not intended by NEC Electronics, they must contact an NEC Electronics sales representative in advance to determine NEC Electronics' willingness to support a given application.

(Note)

- (1) "NEC Electronics" as used in this statement means NEC Electronics Corporation and also includes its majority-owned subsidiaries.
- (2) "NEC Electronics products" means any product developed or manufactured by or for NEC Electronics (as defined above).

This datasheet has been download from:

www.datasheetcatalog.com

Datasheets for electronics components.