

140 COMMERCE DRIVE MONTGOMERYVILLE, PA 18936-1013 PHONE: (215) 631-9840 FAX: (215) 631-9855

NPN SILICON LOW NOISE, HIGH-FREQUENCY TRANSISTOR

MMBR911LT1 MMBR911LT1G

* G Denotes RoHS Compliant, Pb Free Terminal Finish

 $I_{\rm C} = 60 \, {\rm mA}$

LOW NOISE HIGH-FREQUENCY

TRANSISTOR

NPN SILICON

DESCRIPTION:

Designed for low noise, wide dynamic range front–end amplifiers and low–noise VCO's. Available in a surface–mountable plastic package. This small–signal plastic transistor offers superior quality and performance at low cost.

FEATURES:

- High Gain–Bandwidth Product fT = 7.0 GHz (Typ) @ 30 mA
- Low Noise Figure NF = 1.7 dB (Typ) @ 500 MHz
- High Gain GNF = 17 dB (Typ) @ 10 mA/500 MHz
- State-of-the-Art Technology Fine Line Geometry Ion-Implanted Arsenic Emitters Gold Top Metallization and Wires Silicon Nitride Passivation
- Available in tape and reel packaging options: T1 suffix = 3,000 units per reel

MAXIMUM RATINGS

Symbol	Rating	Value	Unit	
V _{CEO}	Collector-Emitter Voltage	12	Vdc	
V _{CBO}	Collector-Base Voltage	20	Vdc	
V _{EBO}	Emitter-Base Voltage	2.0	Vdc	
Ic	Collector Current-Continuous	60	mA	
P _{D(max)}	Power Dissipation @ $T_{case} = 75^{\circ}C$ (1) Derate linearly above $T_{case} = 75^{\circ}C$	333 4.44	mW mW/°C	
T _{STG}	Storage Temperature	-55 to +150	°C	
T _{Jmax}	Maximum Junction Temperature	150	°C	



CASE 318-08, STYLE 6 SOT-23 LOW PROFILE



THERMAL CHARACTERISTICS

Symbol	Rating	Value	Unit
R _{θJC}	Thermal Resistance, Junction to Case	225	°C/W

ELECTRICAL SPECIFICATIONS (TC=25°C unless otherwise noted) OFF CHARACTERISTICS

Symbol	Characteristics		Unit		
		Min.	Тур.	Max.	
V _{(BR)CEO}	Collector-Emitter Breakdown Voltage $(I_C=1.0 \text{ mA}, I_B=0)$	12	-	-	Vdc
V _{(BR)CBO}	Collector-Base Breakdown Voltage $(I_C=0.1 \text{ mA}, I_E=0)$	20	-	-	Vdc
V _{(BR)EBO}	Emitter-Base Breakdown Voltage $(I_E=0.1 \text{ mA}, I_C=0)$	2.0	-	-	Vdc
I _{CBO}	Collector Cutoff Current (V _{CB} = 15 Vdc, I _E =0)	-	-	50	nAdc

ON CHARACTERISTICS

Symbol	Characteristics		Unit		
		Min.	Тур.	Max.	
H _{FE}	DC Current Gain (I _C =30 mAdc, V _{CE} =10 Vdc)	30	-	200	-

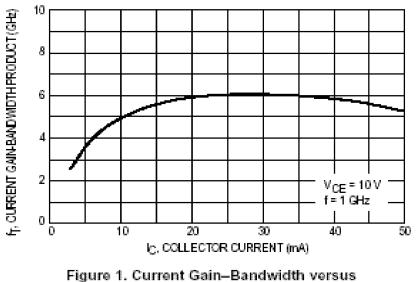
DYNAMIC CHARACTERISTICS

Symbol	Characteristics		Unit		
		Min.	Тур.	Max.	
C _{cb}	Collector-Base Capacitance (V _{CB} =10 Vdc, I _E =0, f=1.0 MHz)	-	-	1.0	pF
f _T	Current Gain-Bandwidth Product (V _{CE} =10 Vdc, I _C =30 mAdc, f=1.0 GHz)	-	6.0	-	GHz



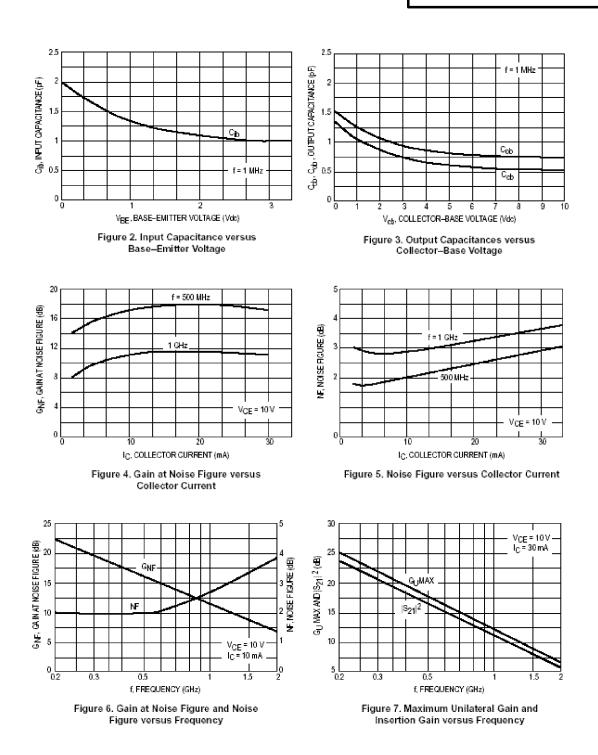
FUNCTIONAL TESTS

Symbol	Test Conditions		Unit			
			Min.	Тур.	Max.	
G _{NF}	Gain @ Noise Figure (I _C =10 mAdc, V _{CE} =10 Vdc)	f=0.5 GHz f=1.0 GHz	-	17 11	-	dB
NF	Noise Figure (I _C =10 mAdc, V _{CE} =10 Vdc)	f=0.5 GHz f=1.0 GHz	-	2.0 2.9	-	dB

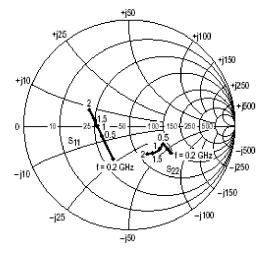


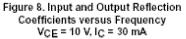
Collector Current @ 1.0 GHz











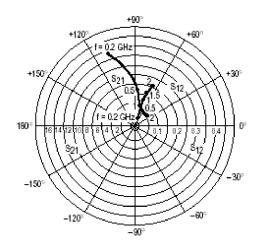


Figure 9. Forward and Reverse Transmission Coefficients versus Frequency VCE = 10 V, IC = 30 mA

VCE	lc.	lc f		f S11		S ₂₁		S ₁₂		\$ ₂₂	
(Volts)	(mĂ)	(MHz)	S ₁₁	Z¢	S ₂₁	∠¢	S ₁₂	∠¢	S ₂₂	Z¢	
10	2.0	200 500 1000 1500 2000	0.82 0.60 0.47 0.46 0.47	-45 -96 -149 -179 162	4.14 3.23 2.16 1.59 1.35	145 112 85 71 57	0.06 0.09 0.11 0.13 0.16	66 49 49 55 62	0.88 0.71 0.62 0.58 0.56	-16 -27 -34 -43 -51	
	5.0	200 500 1000 1500 2000	0.66 0.43 0.37 0.38 0.40	-63 -117 -163 176 160	8.63 5.29 3.05 2.17 1.81	134 100 82 70 57	0.05 0.07 0.11 0.15 0.19	64 58 63 65	0.75 0.55 0.48 0.45 0.43	-25 -31 -36 -44 -51	
	10	200 500 1000 1500 2000	0.49 0.33 0.32 0.35 0.37	-83 -134 -171 173 159	12.70 6.42 3.53 2.46 2.04	124 94 80 69 58	0.04 0.07 0.12 0.16 0.20	65 66 70 69 66	0.62 0.44 0.41 0.38 0.35	-30 -32 -36 -45 -52	
	20	200 500 1000 1500 2000	0.36 0.28 0.29 0.33 0.36	-103 -149 -176 172 158	15.25 6.95 3.73 2.60 2.14	114 90 78 68 58	0.03 0.06 0.12 0.17 0.21	69 72 73 71 67	0.52 0.39 0.37 0.34 0.32	-32 -30 -35 -43 -52	
	30	200 500 1000 1500 2000	0.32 0.27 0.29 0.34 0.37	- 114 156 178 170 156	15.64 6.92 3.71 2.58 2.13	109 88 78 68 57	0.03 0.06 0.12 0.16 0.21	71 73 74 72 68	0.48 0.38 0.37 0.34 0.32	-29 -27 -33 -44 -51	

Table 1. Common Emitter S-Parameters

Advanced Power Technology reserves the right to change, without notice, the specifications and information contained herein Visit our website at **WWW.ADVANCEDPOWER.COM** or contact our factory direct.



PACKAGE DIMENSIONS

