

## 1.8mm SOLID STATE LAMP

WP1060SRD

SUPER BRIGHT RED

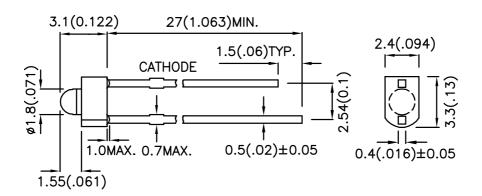
#### **Features**

- •1.8mm DIAMETER SMALL SIZE LED LAMP.
- •ULTRA BRIGHTNESS IS AVAILABLE.
- •RELIABLE AND RUGGED.
- •VERSATILE MOUNTING ON P.C. BOARD OR PANEL.
- •AVAILABLE IN DIFFUSED LENS.
- •Rohs Compliant.

## **Description**

The Super Bright Red source color devices are made with Gallium Aluminum Arsenide Red Light Emitting Diode.

# **Package Dimensions**



#### Notes:

- 1. All dimensions are in millimeters (inches).
- 2. Tolerance is  $\pm 0.25(0.01")$  unless otherwise noted.
- 3. Lead spacing is measured where the leads emerge from the package.
- Specifications are subject to change without notice.

SPEC NO: DSAF2117 APPROVED: J. Lu REV NO: V.1 CHECKED: Allen Liu DATE: APR/11/2005 DRAWN: W.J.ZHU PAGE: 1 OF 3 ERP:1101002693

# **Kingbright**

# **Selection Guide**

Part No.	Dice	Lens Type	lv (m @ 20	,	Viewing Angle
			Min.	Тур.	201/2
WP1060SRD	SUPER BRIGHT RED (GaAlAs)	RED DIFFUSED	70	200	70°

# Electrical / Optical Characteristics at T<sub>A</sub>=25°C

Symbol	Parameter	Device	Тур.	Max.	Units	Test Conditions
λpeak	Peak Wavelength	Super Bright Red	660		nm	IF=20mA
λD	Dominant Wavelength	Super Bright Red	640		nm	IF=20mA
Δλ1/2	Spectral Line Half-width	Super Bright Red	20		nm	IF=20mA
С	Capacitance	Super Bright Red	45		pF	VF=0V;f=1MHz
VF	Forward Voltage	Super Bright Red	1.85	2.5	V	IF=20mA
lR	Reverse Current	Super Bright Red		10	uA	VR = 5V

# Absolute Maximum Ratings at TA=25°C

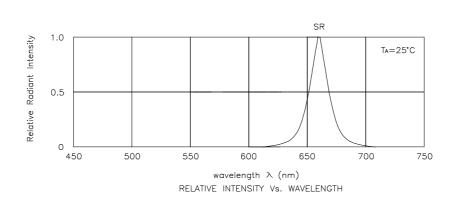
Parameter	Super Bright Red	Units		
Power dissipation	100	mW		
DC Forward Current	30	mA		
Peak Forward Current [1]	155	mA		
Reverse Voltage	5	V		
Operating / Storage Temperature	-40°C To +85°C			
Lead Solder Temperature [2]	260°C For 3 Seconds			
Lead Solder Temperature [3]	er Temperature [3] 260°C For 5 Seconds			

- 1. 1/10 Duty Cycle, 0.1ms Pulse Width.
- 2. 2mm below package base.
- 3. 5mm below package base.

SPEC NO: DSAF2117 **REV NO: V.1** DATE: APR/11/2005 PAGE: 2 OF 3 APPROVED: J. Lu **CHECKED: Allen Liu** DRAWN: W.J.ZHU ERP:1101002693

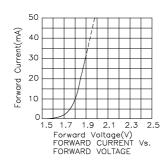
Note: 1.  $\theta$ 1/2 is the angle from optical centerline where the luminous intensity is 1/2 the optical centerline value.

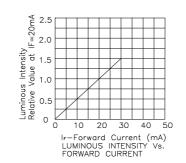
# **Kingbright**

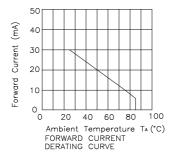


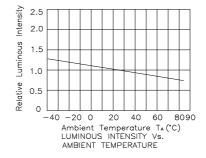
# **Super Bright Red**

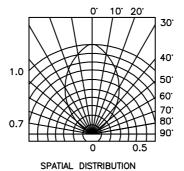
### **WP1060SRD**











#### Domarke.

If special sorting is required (e.g. binning based on forward voltage, luminous intensity, or wavelength), the typical accuracy of the sorting process is as follows:

- 1. Wavelength: +/-1nm
- 2. Luminous Intensity: +/-15%
- 3. Forward Voltage: +/-0.1V

Note: Accuracy may depend on the sorting parameters.

 SPEC NO: DSAF2117
 REV NO: V.1
 DATE: APR/11/2005
 PAGE: 3 OF 3

 APPROVED: J. Lu
 CHECKED: Allen Liu
 DRAWN: W.J.ZHU
 ERP:1101002693