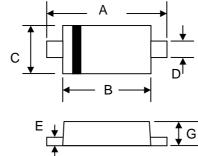


# SURFACE MOUNT FAST SWITCHING DIODE

#### **Features**

- High Conductance
- Fast Switching Speed
- Surface Mount Package Ideally Suited for Automatic Insertion
- For General Purpose Switching Application
- Plastic Material UL Recognition Flammability Classification 94V-O



SOD-323			
Dim	Min	Max	
Α	2.30	2.70	
В	1.75	1.95	
С	1.15	1.35	
D	0.25	0.35	
Е	0.05	0.15	
G	0.70	0.95	
Н	0.30	_	
All Dimensions in mm			

## **Mechanical Data**

Case: SOD-323, Molded Plastic

 Terminals: Plated Leads Solderable per MIL-STD-202, Method 208

Polarity: Cathode Band

Weight: 0.004 grams (approx.)

Marking: A2

Lead Free: For RoHS / Lead Free Version,
 Add "-LF" Suffix to Part Number, See Page 4

## Maximum Ratings @T<sub>A</sub>=25°C unless otherwise specified

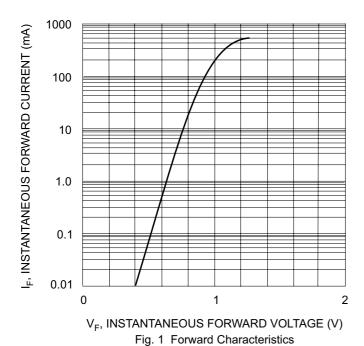
Characteristic	Symbol	1N4148WS	
Non-Repetitive Peak Reverse Voltage	VRM	100	V
Peak Repetitive Reverse Voltage Working Peak Reverse Voltage DC Blocking Voltage	VRRM VRWM VR	75	V
RMS Reverse Voltage	VR(RMS)	53	V
Forward Continuous Current (Note 1)	IFM	300	mA
Average Rectified Output Current (Note 1)	lo	150	mA
Non-Repetitive Peak Forward Surge Current @ t = 1.0µs @ t = 1.0s	IFSM	2.0 1.0	А
Power Dissipation (Note 1)	Pd	200	mW
Typical Thermal Resistance, Junction to Ambient Air (Note 1)	R θ JA	625	K/W
Operating and Storage Temperature Range	Tj, Tstg	-65 to +150	°C

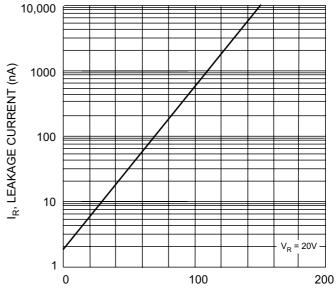
## Electrical Characteristics @TA=25°C unless otherwise specified

Characteristic		Symbol	1N4148WS	Unit
Forward Voltage Drop	@ IF = 10mA	VFM	1.0	V
Peak Reverse Leakage Current	@ VR = 75V	lгм	2.5	μΑ
Junction Capacitance (VR = 0V DC, f = 1.0MHz)		Cj	2.0	pF
Reverse Recovery Time (Note 2)		trr	4.0	nS

Note: 1. Valid provided that terminals are kept at ambient temperature.

2. Measured with IF = IR = 10mA, IRR = 0.1 x IR, RL = 100  $\Omega$ .

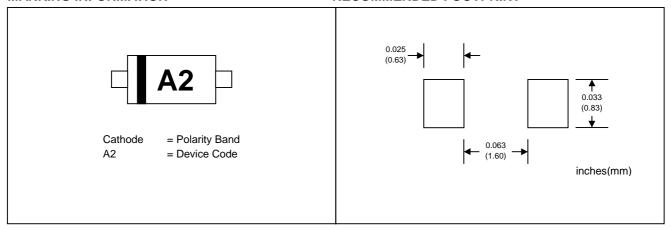




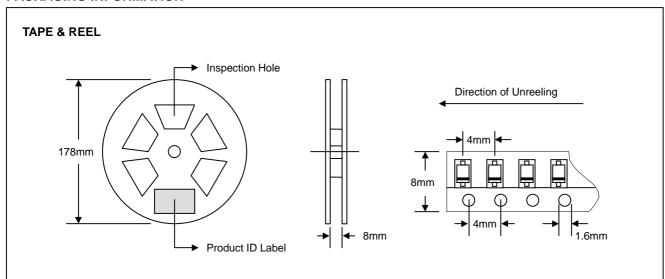
T<sub>j</sub>, JUNCTION TEMPERATURE (°C) Fig. 2 Leakage Current vs Junction Temperature

## **MARKING INFORMATION**

## **RECOMMENDED FOOTPRINT**



#### **PACKAGING INFORMATION**



Reel Diameter (mm)	Quantity (PCS)	Inner Box Size L x W x H (mm)	Quantity (PCS)	Carton Size L x W x H (mm)	Quantity (PCS)	Approx. Gross Weight (KG)
178	5,000	187 x 187 x 65	25,000	390 x 240 x 420	250,000	10.0

Note: 1. Anti-static plastic reel, white, water clear or blue color. Inspection hole might be varied in different alignment.

2. Components are packed in accordance with EIA standard 481-1 and 481-2.

#### **ORDERING INFORMATION**

Product No.	Package Type	Shipping Quantity		
1N4148WS-T1	SOD-323	5000/Tape & Reel		

- 1. Shipping quantity given is for minimum packing quantity only. For minimum
- order quantity, please consult the Sales Department.

  To order RoHS / Lead Free version (with Lead Free finish), add "-LF" suffix to part number above. For example, 1N4148WS-T1-LF. 2.

Won-Top Electronics Co., Ltd (WTE) has checked all information carefully and believes it to be correct and accurate. However, WTE cannot assume any responsibility for inaccuracies. Furthermore, this information does not give the purchaser of semiconductor devices any license under patent rights to manufacturer. WTE reserves the right to change any or all information herein without further notice.

**WARNING**: DO NOT USE IN LIFE SUPPORT EQUIPMENT. WTE power semiconductor products are not authorized for use as critical components in life support devices or systems without the express written approval.

Won-Top Electronics Co., Ltd.

No. 44 Yu Kang North 3rd Road, Chine Chen Dist., Kaohsiung, Taiwan

**Phone:** 886-7-822-5408 or 886-7-822-5410

Fax: 886-7-822-5417 Email: sales@wontop.com Internet: http://www.wontop.com

We power your everyday.