1.6X0.8mm SMD CHIP LED LAMP

Part Number: APH1608RWF/A

PRELIMINARY SPEC



ATTENTION OBSERVE PRECAUTIONS FOR HANDLING

ELECTROSTATIC DISCHARGE SENSITIVE DEVICES

Features

- •1.6mmX0.8mm SMT LED, 0.65mm THICKNESS.
- •LOW POWER CONSUMPTION.
- •WIDE VIEWING ANGLE.
- •IDEAL FOR BACKLIGHT AND INDICATOR.
- •PACKAGE: 2000PCS / REEL .
- •MOISTURE SENSITIVITY LEVEL: LEVEL 3.
- ELECTROSTATIC DISCHARGE THRESHOLD (HBM):1000V.
- TYP. COLOR TEMPERATURE:6500K
- COLOR COORDINATES:X=0.33,Y=0.34 ACC. TO CIE1931(WHITE).
- OPTICAL EFFICIENCY:7.9 lm/W(TYP.)
- COLOR REPRODUCTION INDEX:80
- •RoHS COMPLIANT.

Description

The source color devices are made with InGaN on SiC Light Emitting Diode.

WHITE

Static electricity and surge damage the LEDS.

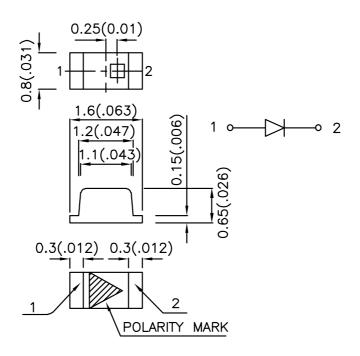
It is recommended to use a wrist band or anti-electrostatic glove when handling the LEDs.

All devices, equipment and machinery must be electrically arounded

Applications

- traffic signaling.
- backlighting (illuminated advertising , general lighting).
- interior and exterior automotive lighting.
- substitution of micro incandescent lamps.
- reading lamps.
- signal and symbol luminaire for orientation.
- marker lights (e.g. steps, exit ways, etc).
- decorative and entertainment lighting.
- indoor and outdoor commercial and residential architectural lighting.

Package Dimensions



Notes:

- All dimensions are in millimeters (inches).
- 2. Tolerance is $\pm 0.1 (0.004")$ unless otherwise noted.
- 3. Specifications are subject to change without notice.

 SPEC NO: DSAG3635
 REV NO: V.4
 DATE: MAY/23/2006
 PAGE: 1 OF 7

 APPROVED: J. Lu
 CHECKED: Allen Liu
 DRAWN: Y.L.LI
 ERP: 1203005370

Selection Guide

Part No.	Dice	Lens Type	luminous Intensity Note2 Iv(mcd) @ 20 mA		Φν (mlm) ^{Note3} @ 20 mA	Viewing Angle Note1
			Min.	Тур.	Тур.	201/2
APH1608RWF/A	WHITE (InGaN)	YELLOW FLUORESCENT	70	140	520	120°

Absolute Maximum Ratings at Ta=25°C

Parameter	Symbol	Value	Unit
Power dissipation	Pt	114	mW
Reverse Voltage	VR	5	V
Junction temperature	TJ	110	°C
Operating Temperature	Тор	-40 To +85	°C
Storage Temperature	Tstg	-40 To +100	°C
DC Forward Current	lF	30	mA
Peak Forward Current Note4	IFM	100	mA
Thermal resistance Junction/ambient Note5 Junction/solder point	Rth JA Rth JS	400 150	°C/W °C/W

Notes:

- 1.01/2 is the angle from optical centerline where the luminous intensity is 1/2 the optical centerline value.
- 2.Luminous intensity is measured by a current pulse of 10ms at a tolerance of $\pm 15\%$.
- 3.The typical data of Luminous Flux can only reflect statistical figures, actual parameters of individual product could differ from the typical data. For the purpose of product enhancement, the typical data is subject to change without prior notice.
- 4.1/10 Duty Cycle, 0.1ms Pulse Width.
- 5.Rth(J-A) Results from mounting on PC board FR4 (pad size \geq 16 mm 2 per pad),

Electrical / Optical Characteristics at Ta=25°C

Parameter	Symbol	Value	Unit	
Chromaticity coordinate x acc.to CIE1931 IF=20mA [Typ.]	X Note1	0.33	-	
Chromaticity coordinate y acc.to CIE1931 IF=20mA [Typ.]	Y Note1	0.34	-	
Forward Voltage IF=20mA [Min.]	VF Note2	2.7	V	
Forward Voltage IF=20mA [Typ.]		3.3		
Forward Voltage IF=20mA [Max.]		3.8		
Reverse Current (VR=5V) [Typ.]	- IR	0.01	^	
Reverse Current (VR=5V) [Max.]	IK	10	μΑ	
Temperature coefficient of x IF=20mA, -10°C≤ T≤100°C [Typ.]	TCx	-0.1	10 ⁻³ /°C	
Temperature coefficient of y IF=20mA, -10° C \leq T \leq 100 $^{\circ}$ C [Typ.]	ТСу	-0.2	10 ⁻³ /°C	
Temperature coefficient of VF IF=20mA, -10°C≤ T≤100°C [Typ.]	TCv	-2.5	mV/°C	

Notes:

 SPEC NO: DSAG3635
 REV NO: V.4
 DATE: MAY/23/2006
 PAGE: 2 OF 7

 APPROVED: J. Lu
 CHECKED: Allen Liu
 DRAWN: Y.L.LI
 ERP: 1203005370

^{1.}Chromaticity coordinates are measured by a current pulse of 20ms with a tolerance of ±0.01 in X and Y color coordinates.

^{2.} Forward voltage is measured with a current pulse of 10ms at a tolerance of ±0.1V.

Brightness codes

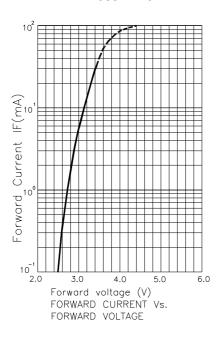
luminous Intensity ^{Note1} Iv(mcd) @ 20 mA			Φν (mlm) Note2 @ 20 mA
Code.	Min.	Max.	Тур.
M	70	130	300
N	110	220	480
Р	180	320	710
Q	280	420	960

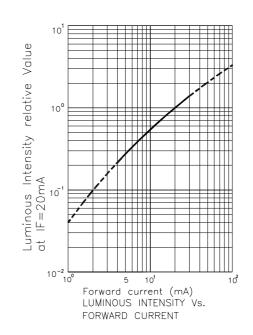
Notes

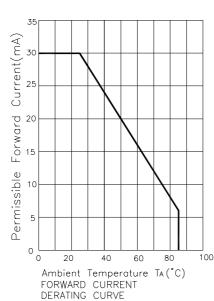
- 1.Luminous intensity is measured by a current pulse of 10ms at a tolerance of ±15%.
- 2.The typical data of Luminous Flux can only reflect statistical figures, actual parameters of individual product could differ from the typical data. For the purpose of product enhancement, the typical data is subject to change without prior notice.

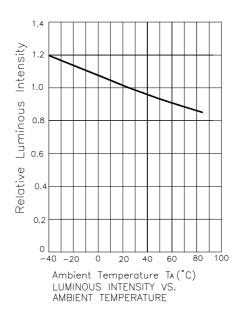
White

APH1608RWF/A



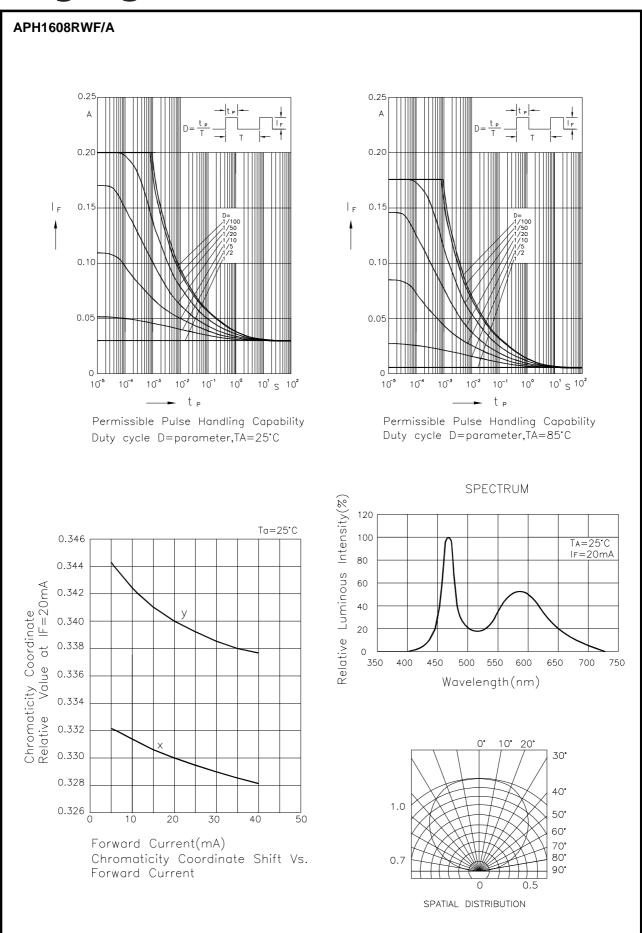




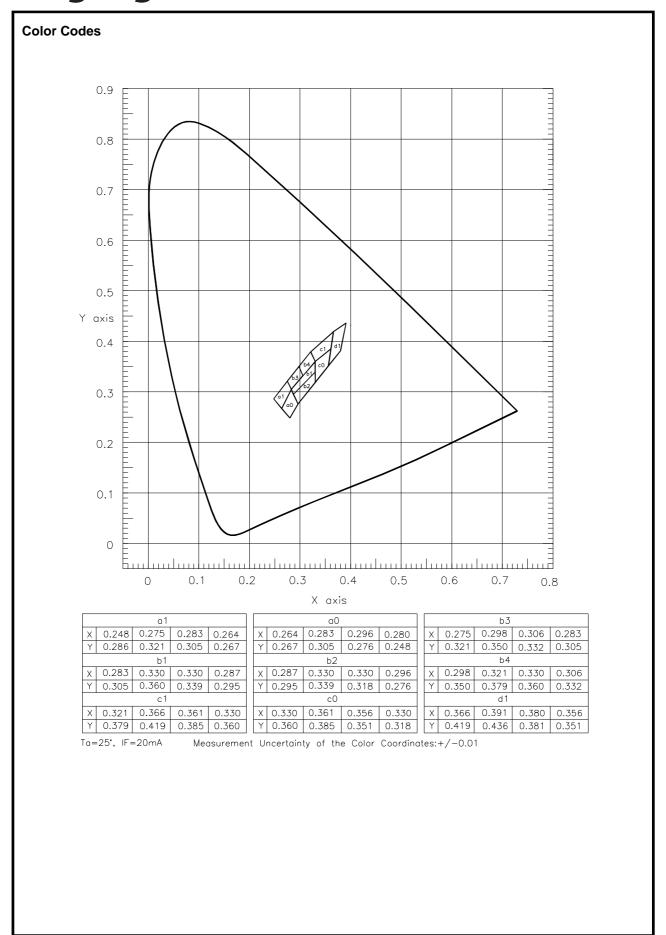


 SPEC NO: DSAG3635
 REV NO: V.4
 DATE: MAY/23/2006
 PAGE: 3 OF 7

 APPROVED: J. Lu
 CHECKED: Allen Liu
 DRAWN: Y.L.LI
 ERP: 1203005370



SPEC NO: DSAG3635 APPROVED: J. Lu REV NO: V.4 CHECKED: Allen Liu DATE: MAY/23/2006 DRAWN: Y.L.LI PAGE: 4 OF 7 ERP: 1203005370

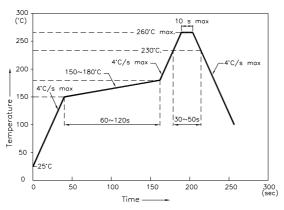


 SPEC NO: DSAG3635
 REV NO: V.4
 DATE: MAY/23/2006
 PAGE: 5 OF 7

 APPROVED: J. Lu
 CHECKED: Allen Liu
 DRAWN: Y.L.LI
 ERP: 1203005370

APH1608RWF/A

Reflow Soldering Profile For Lead-free SMT Process.



- NOTES:

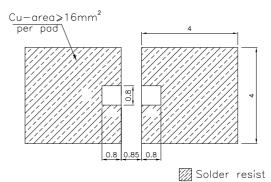
 1.We recommend the reflow temperature 245°C(+/-5°C). The maximum soldering temperature should be limited to 260°C.
 - 2.Don't cause stress to the epoxy resin while it is exposed to high temperature.
 - 3. Number of reflow process shall be 2 times or less.

Recommended Soldering Pattern

(Units: mm; Tolerance: ± 0.1)

Pad design for improved heat dissipation

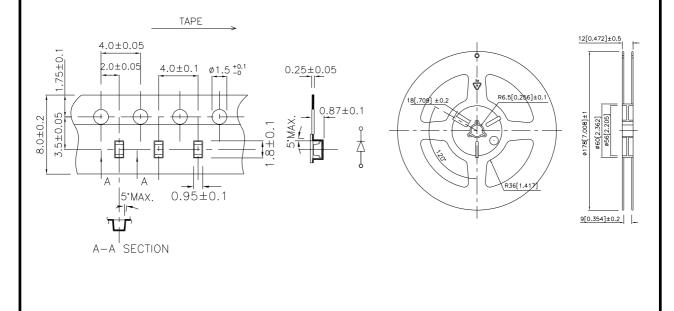




Tape Specifications

(Units: mm)

Reel Dimension

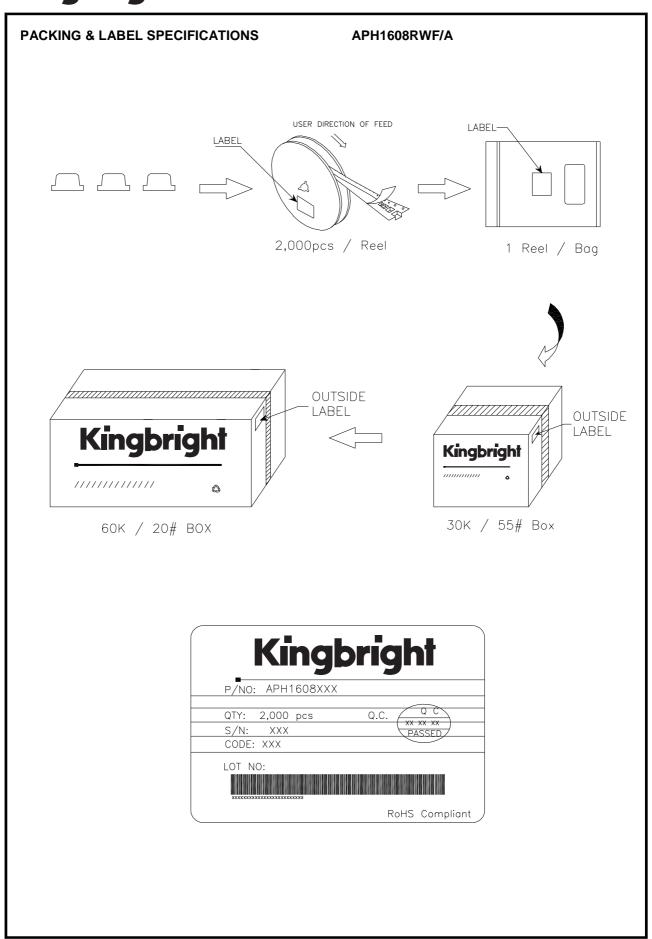


SPEC NO: DSAG3635 APPROVED: J. Lu

REV NO: V.4 CHECKED: Allen Liu DATE: MAY/23/2006 DRAWN: Y.L.LI

PAGE: 6 OF 7

ERP: 1203005370



SPEC NO: DSAG3635 APPROVED: J. Lu REV NO: V.4 CHECKED: Allen Liu DATE: MAY/23/2006 DRAWN: Y.L.LI PAGE: 7 OF 7 ERP: 1203005370