

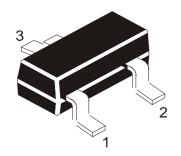
Continental Device India Limited

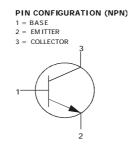
An ISO/TS 16949, ISO 9001 and ISO 14001 Certified Company





NPN SILICON PLANAR EPITAXIAL TRANSISTOR





CMBTH10

SOT-23 Formed SMD Package

Marking Code = 3E

VHF/UHF Transistor

ABSOLUTE MAXIMUM RATINGS

DESCRIPTION	SYMBOL	VALUE	UNITS
Collector Emitter Voltage	V_{CEO}	25	V
Collector Base Voltage	V_{CBO}	30	V
Emitter Base Voltage	V_{EBO}	3.0	V

THERMAL CHARACTERISTICS

*Device Dissipation FR-5 Board, T _a =25°C	P_{D}	225	mW
Derate above=25°C		1.8	mW/ºC
Thermal Resistance Junction to Ambient in free Air	R _{th (j-a)}	556	°C/mW
**Device Dissipation Alumina Substrate, T _a =25°C	P_{D}	300	mW
Derate above=25°C		2.4	mW/ºC
Thermal Resistance Junction to Ambient in free Air	R _{th (j-a)}	417	°C/mW
Junction and Storage Temperature	$T_{j,} T_{stg}$	150	°C

^{*} FR-5 Board=25.4 x 19.05 x 1.58 mm (1.0 x 0.75 x 0.062 inches)

Electrical Characterstics (T_a=25°C unless specified otherwise)

DESCRIPTION	SYMBOL	SYMBOL CONDITIONS		MAX	UNIT	
Collector Emitter Voltage	V _{CEO}	$I_C=1$ mA, $I_B=0$	25		V	
Collector Base Voltage	V _{CBO}	$I_{C}=100\mu A, I_{E}=0$	30		V	
Emitter Base Voltage	V _{EBO}	$I_{E}=10\mu A, I_{C}=0$	3		V	
Collector Cut Off Current	I _{CBO}	$V_{CB}=25V$, $I_{E}=0$		100	nA	
Emitter Cut Off Current	I _{EBO}	$V_{EB}=2V$, $I_{C}=0$		100	nA	
DC Current Gain	h _{FE}	V_{CE} =10V, I_{C} =4mA	60			
Collector Emitter Saturation Voltage	V _{CE(sat)}	I _C =4mA, I _B =0.4mA		0.50	V	
Base Emitter On Voltage	$V_{BE(on)}$	V_{CE} =10V, I_{C} =4mA		0.95	V	

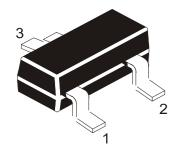
^{**} Alumina Substrate=10.16 x 7.62 x 0.61 mm (0.4 x 0.3 x 0.024 inches) 99.5% alumina.

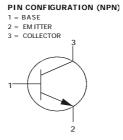
NPN SILICON PLANAR EPITAXIAL TRANSISTOR

CMBTH10

SOT-23 Formed SMD Package

Page 2 of 4





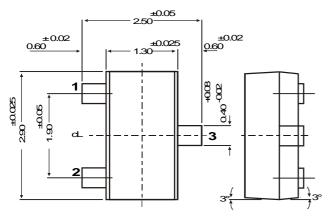
Electrical Characterstics (T_a=25°C unless specified otherwise)

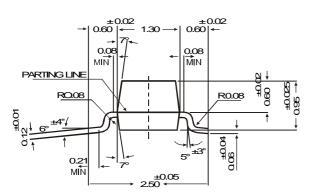
DYNAMIC CHARACTERISTICS

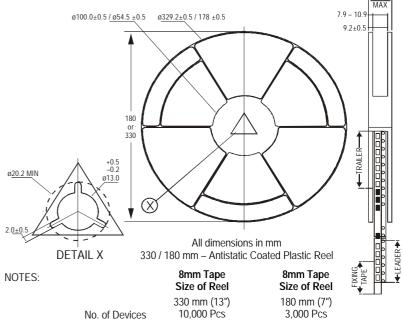
DESCRIPTION	SYMBOL	CONDITIONS	MIN	MAX	UNIT
Current Gain - Bandwidth Product	f _⊤	V_{CE} =10V, I_{C} =4mA, f =100MHz	650		MHz
Collector Base Capacitance	C_{cb}	$V_{CB}=10V$, $I_{E}=0$, $f=1MHz$		0.70	pF
Common Base Feedback Capacitance	C _{rb}	$V_{CB} = 10V$, $I_E = 0$, $f = 1MHz$		0.65	pF
Collector Base Time Constant	rb' C _c	V _{CB} =10V, Ic=4mA, f=31.8MHz		9.0	ps

SOT-23 Formed SMD Package

SOT-23 Package Reel Information Reel Specifications for W Packing (13") and 7"

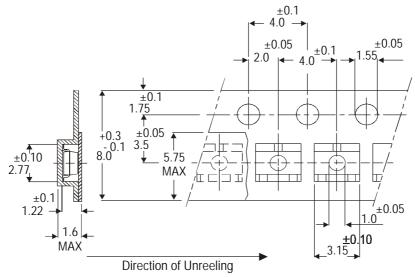






- 1. The bandolier of 330 mm reel contains at least 10,000 devices.
- 2. The bandolier of 180 mm reel contains at least 3,000 devices.
- No more than 0.5% missing devices / reel. 50 empty compartments for 330 mm reel.
 empty compartments for 180 mm reel.
- 4. Three consecutive empty places might be found provided this gap is followed by 6 consecutive devices.
- 5. The carrier tape (leader) starts with at least 75 empty positions (equivalent to 330 mm). In order to fix the carrier tape a self adhesive tape of 20 to 50 mm is applied. At the end of the bandolier at least 40 empty positions (equivalent to 160 mm) are there.

Tape Specification for SOT-23 Surface Mount Device



Packing Detail

All dimensions in mm

PACKAGE	STANDARD PACK		INNER CARTON BOX		OUTER CARTON BOX		
	Details	Net Weight/Oty	Size	Qty	Size	Qty	Gr Wt
SOT-23 T&R	3K/reel	136 gm/3K pcs	3" x 7.5" x 7.5"	12 K	17" x 15" x 13.5"	192 K	12 kgs
			9" x 9" x 9"	51 K	19" x 19" x 19"	408 K	28 kgs
	10K/reel	415 gm/10K pcs	13" x 13" x 0.5"	10 K	17" x 15" x 13.5"	300 K	16 kgs

Notes CMBTH10

SOT-23 Formed SMD Package

Disclaimer

The product information and the selection guides facilitate selection of the CDIL's Discrete Semiconductor Device(s) best suited for application in your product(s) as per your requirement. It is recommended that you completely review our Data Sheet(s) so as to confirm that the Device(s) meet functionality parameters for your application. The information furnished in the Data Sheet and on the CDIL Web Site/CD are believed to be accurate and reliable. CDIL however, does not assume responsibility for inaccuracies or incomplete information. Furthermore, CDIL does not assume liability whatsoever, arising out of the application or use of any CDIL product; neither does it convey any license under its patent rights nor rights of others. These products are not designed for use in life saving/support appliances or systems. CDIL customers selling these products (either as individual Discrete Semiconductor Devices or incorporated in their end products), in any life saving/support appliances or systems or applications do so at their own risk and CDIL will not be responsible for any damages resulting from such sale(s).

CDIL strives for continuous improvement and reserves the right to change the specifications of its products without prior notice.

CDIL is a registered Trademark of

Continental Device India Limited

C-120 Naraina Industrial Area, New Delhi 110 028, India.

Telephone + 91-11-2579 6150, 5141 1112 Fax + 91-11-2579 5290, 5141 1119

email@cdil.com www.cdilsemi.com

CMBTH10Rev190402E