
POWET-ONE°

HHS40 Series – 40A Half-Brick DC/DC Converter 48V Input 3.3V, 2.5V Output



Applications

- Distributed power architectures
- Telecommunications equipment
- LAN/WAN applications
- Data processing applications

Features

- Open frame design with Insulated Metal Substrate
- Low profile 12.7 mm height
- Input/output isolation: 1500VDC, meets basic insulation requirements
- Efficiency in excess of 90%
- Output back-drive capability
- Low conducted and radiated EMI
- Output over-current protection
- Output over-voltage protection
- Over-temperature protection
- Remote sense
- Set point accuracy ± 2%
- Remote on/off (primary referenced), positive or negative logic
- Output voltage trim, positive or negative
- UL 1950 Recognition, CSA 22.2 No. 950-95 certification, TUV IEC950

Description

The HHS40 is a series of high-density Halfbrick size, High-current, Single-output DC/DC converters with through-hole mounting. The products provide on-board conversion of standard Telecom and Datacom input voltages to isolated, precisely regulated low output voltages. Very high efficiency and superior thermal design enable the products to deliver full rated power at 55° C with 300 LFM or 45° C with 200LFM forced air without addition of a heatsink. Such level of performance is presently not matched by other 40A rated products on the market.

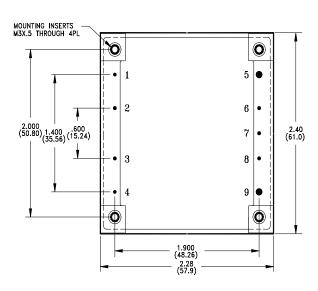
Selection Chart							
Model	Input voltage VDC	Input current, max, ADC	Output voltage, VDC	Output rated current, ADC	Output Ripple/ Noise, mV p-p	Typical Efficiency @40A %	
HHS40ZE	36-75	5.0	3.3	40	150	90	
HHS40ZD	36-75	3.5	2.5	40	100	88	

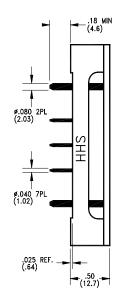
Product Brief



HHS40 Series – 40A Half-Brick DC/DC Converter 48V Input 3.3V, 2.5V Output

Mechanical Drawing





Pin #	Functio n
1	-Vin
2	Case
3	ON/OFF
4	+Vin
5	-Vout
6	-Sense
7	Trim
8	+Sense
9	+Vout

Bottom (Pin) View

Side View

 Tolerances:
 .xx \pm .020 (.5)

 .xxx \pm .010 (.25)

 Pin diameter
 \pm .0.002 (.05)

Ordering Information

Options	Suffixes to add to part number		
Remote On/Off	Positive- Standard, no suffix required		
	Negative- Add "N" suffix		
Trim	Negative- Standard, no suffix required		
	Lucent compatible- Add "T" suffix		
Pin Length	0.18"- Standard, no suffix required		
-	0.11"- Add "8" suffix		
	0.15"- Add "9" suffix		

Notes

1. Consult factory for the complete list of available options.

2. Power-One products are not authorized for use as critical components in life support systems, equipment used in hazardous environments, or nuclear control systems without the express written consent of the President of Power-One, Inc.

3. Specifications are subject to change without notice.