

Cree® Mini-Dorado LED Model # LD-300CPG2-C5 Data Sheet

3 x 3 mm, QFN-type, high-power, green LED with water-clear-compound encapsulated

Applications

- High-luminous-flux output for illumination
- Exposed-pad design for excellent heat transfer
- Designed for high-current operation
- Reflow soldering applicable

Absolute Maximum Ratings $(T_A = 25^{\circ}C)$

Items	Symbol	Absolute Maximum Rating	Unit
Forward Current	\mathbf{I}_{F}	100	mA
Peak Forward Current Note 1	I _{FP}	150	mA
Reverse Voltage	V_R	5	V
Power Dissipation	$P_{_{D}}$	0.48	W
Operation Temperature	T_{opr}	-40 ~ +85	°C
Storage Temperature	T_{stg}	-40 ~ +85	°C
Junction Temperature	$T_{_{\mathtt{J}}}$	110	°C
Junction-to-Ambient Note 2	$\theta_{\scriptscriptstyle \mathrm{JA}}$	135	°C/W
Junction-to-Case Note 2	θ_{JC}	70	°C/W

Notes:

- 1. Pulse width ≤ 0.1 msec, duty $\leq 1/10$.
- 2. Rth test condition: mounted on 1.7 mm, Al-based PCB in size of 12 x 12 mm

Typical Electrical & Optical Characteristics at $T_A = 25$ °C (on metal core PCV) Note

Characteristics	Symbol	Condition	Unit	Minimum	Typical	Maximum
Forward Voltage	V_{F}	I _F = 100 mA	V		4.0	4.8
Reverse Current	I_R	$V_R = 5 V$	μΑ			10
Dominant Wavelength	$\lambda_{_{ m D}}$	$I_F = 100 \text{ mA}$	nm	510	525	535
Luminous Flux	lumen	$I_F = 100 \text{ mA}$	lm	3	5	
50% Power Angle	2θ1⁄2H-H	$I_F = 100 \text{ mA}$	°C		125	
	2θ1/2V-V	$I_F = 100 \text{ mA}$	°C		115	

Note: A metal core PCB has an effective heat-transmission substrate (thickness of 1.7 mm, Al-based PCB in 12 x 12 mm, θ_{1c} <50°C/W should suffice).

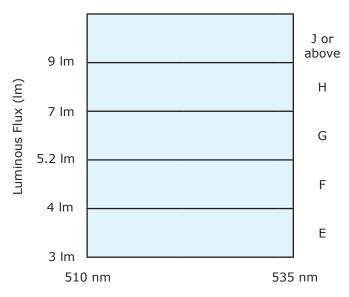


Standard Bins for LD-300CPG2-C5 ($I_F = 100 \text{ mA}$)

Lamps are sorted to luminous flux (Im), V_F and dominant wavelength (λ_D) bins shown.

Orders for LD-300CPG2-C5 may be filled with any or all bins contained as below.

All luminous flux (lm), V_F and dominant wavelength (λ_D) values shown and specified are at $I_F = 100$ mA.



Dominant Wavelength (λ_{D})

Forward Voltage (V_F)

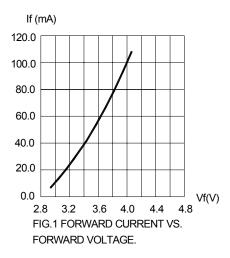
Rank	V5a	V5b	V6a	V6b	V7a	V7b	V8a	V8b
Voltage	3.2-3.4 V	3.4-3.6 V	3.6-3.8 V	3.8-4.0 V	4.0-4.2 V	4.2-4.4 V	4.4-4.6 V	4.6-4.8 V

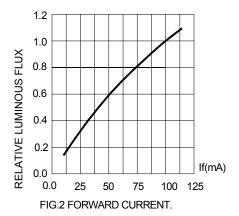
Important Notes:

- 1. All ranks will be included per delivery; rank ratio will be based on the dice distribution.
- 2. Pb content <1000 ppm.
- 3. Tolerance of measurement of luminous flux is $\pm 10\%$.
- 4. Tolerance of measurement of dominant wavelength is ± 1 nm.
- 5. Tolerance of measurement of V_F is ± 0.01 V.
- 6. Packaging methods are available for selection; please refer to the "Cree LED Lamp Packaging Standard" document
- 7. Please refer to the "Cree LED Lamp Reliability Test Standards" document for reliability test conditions.
- 8. Please refer to the "Cree LED Lamp Soldering & Handling" document for information about how to use this LED product safely.



Graphs





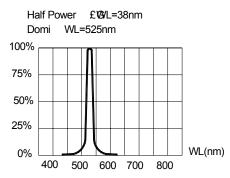


FIG.3 RELATIVE LUMINOUS FLUX VS. WAVELENGTH.

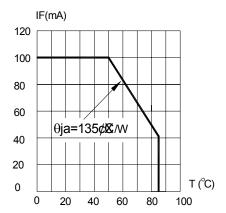


FIG.4 MAXIMUM FORWARD DC CURRENT VS TEMPERATURE. DERATING BASED ON Tjmax=110 $^{\circ}\!\mathrm{C}$

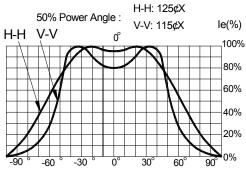
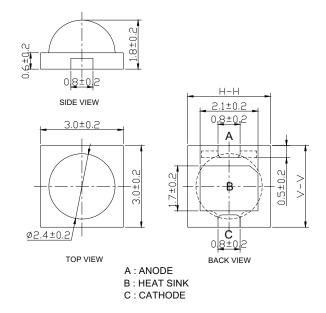


FIG.5 FAR FIELD PATTERN



Mechanical Dimensions

All dimensions are in mm.



Notes

RoHS Compliance

The levels of environmentally sensitive, persistent biologically toxic (PBT), persistent organic pollutants (POP), or otherwise restricted materials in this product are below the maximum concentration values (also referred to as the threshold limits) permitted for such substances, or are used in an exempted application, in accordance with EU Directive 2002/95/EC on the restriction of the use of certain hazardous substances in electrical and electronic equipment (RoHS), as amended through April 21, 2006.

Vision Advisory Claim

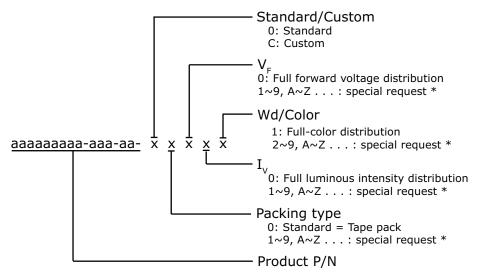
Users should be cautioned not to stare at the light of this LED product. The bright light can damage the eye.



Kit Number System

Cree LED lamps are tested and sorted into performance bins. A bin is specified by ranges of color, forward voltage, and brightness. Sorted LEDs are packaged for shipping in various convenient options. Please refer to the "Cree LED Lamp Packaging Standard" document for more information about shipping and packaging options.

Cree LEDs are sold by order codes in combinations of bins called kits. Order codes are configured in the following manner:



^{*} Contact your Cree sales representative for ordering information.

Standard Available Kits*

Kit Number	Description
LD-300CPG2-C5-00001	MD 125 Green 525nm, FULL RANK, Tape and Reel

^{*} Please contact your Cree representative about the availability of non-standard kits.