

# Cree® P4 LED Model # LP476PBL1-90G-03 Data Sheet

90-degree, 7.6  $\times$  7.6 LED lamp in blue color with water-transparent lens and stopper

# **Applications**

- Advertising Signs
- Indicators
- Message Boards

# Absolute Maximum Ratings $(T_A = 25^{\circ}C)$

Items	Symbol	Absolute Maximum Rating	Unit	
Forward Current	$\mathbf{I}_{_{\mathbf{F}}}$	30	mA	
Peak Forward Current Note	I <sub>FP</sub>	100	mA	
Reverse Voltage	$V_R$	5	V	
Power Dissipation	$P_{_{D}}$	132	mW	
Operation Temperature	$T_{opr}$	-40 ~ +100	°C	
Storage Temperature	$T_{stg}$	-40 ~ +100	°C	
Lead Soldering Temperature	$T_{sol}$	Max. 260°C for 3 sec. max. (3 mm from the base of the epoxy bulb)		

**Note:** Pulse width  $\leq 0.1$  msec, duty  $\leq 1/10$ .

# Typical Electrical & Optical Characteristics $(T_A = 25^{\circ}C)$

Characteristics	Symbol	Condition	Unit	Minimum	Typical	Maximum
Forward Voltage	$V_{\rm F}$	$I_F = 30 \text{ mA}$	V		3.6	4.4
Reverse Current	$I_R$	$V_R = 5 V$	μΑ			100
Dominant Wavelength	$\lambda_{_{D}}$	$I_F = 30 \text{ mA}$	nm	462	470	475
Luminous Intensity	$I_{v}$	$I_F = 30 \text{ mA}$	mcd	390	600	
50% Power Angle	2θ1⁄2H-H	$I_F = 30 \text{ mA}$	deg		90	
30 % Fower Aligie	2θ1/2V-V	$I_F = 30 \text{ mA}$	deg		35	

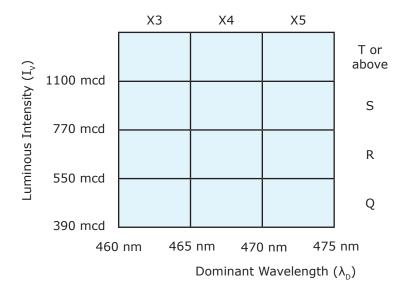


# Standard Bins for LP476PBL1-90G-03 ( $I_F = 30 \text{ mA}$ )

Lamps are sorted to luminous intensity  $(I_{_{V}})$ ,  $V_{_{E}}$  and dominant wavelength  $(\lambda_{_{D}})$  bins shown.

Orders for LP476PBL1-90G-03 may be filled with any or all bins contained as below.

All luminous intensity ( $I_v$ ),  $V_F$  and dominant wavelength ( $\lambda_D$ ) values shown and specified are at  $I_F$  = 30 mA.



# Forward Voltage (V<sub>E</sub>)

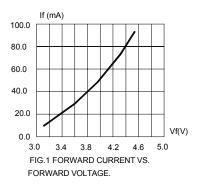
Rank	V7	V8	V9	V10	V11	V12	V13	V14
Voltage	2.8-3.0 V	3.0-3.2 V	3.2-3.4 V	3.4-3.6 V	3.6-3.8 V	3.8-4.0 V	4.0-4.2 V	4.2-4.4 V

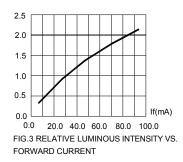
### Important Notes:

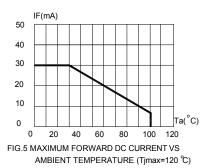
- 1. All ranks will be included per delivery; rank ratio will be based on the dice distribution.
- 2. Tolerance of measurement of luminous intensity is  $\pm 15\%$ .
- 3. Tolerance of measurement of dominant wavelength is  $\pm 1$  nm.
- 4. Tolerance of measurement of  $V_F$  is  $\pm 0.05$  V.
- Packaging methods are available for selection; please refer to the "Cree LED Lamp Packaging Standard" document.
- 6. Please refer to the "Cree LED Lamp Reliability Test Standards" document for reliability test conditions.
- 7. Please refer to the "Cree LED Lamp Soldering & Handling" document for information about how to use this LED product safely.



# **Graphs**







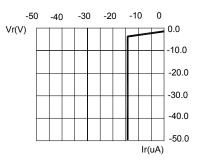


FIG.2 REVERSE CURRENT VS. REVERSE VOLTAGE.

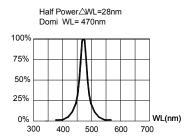
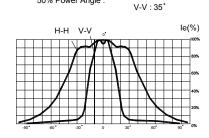


FIG.4 RELATIVE LUMINOUS INTENSITY VS. WAVELENGTH.

50% Power Angle :



H-H: 90°

FIG.6 FAR FIELD PATTERN

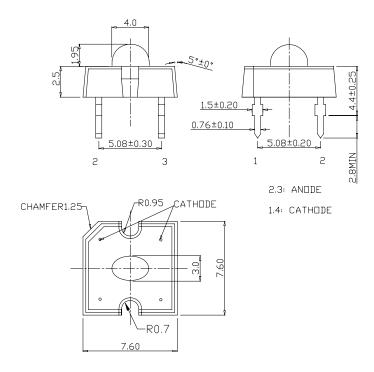


## **Mechanical Dimensions**

All dimensions are in mm. Tolerance is  $\pm 0.25$  mm unless otherwise noted.

An epoxy meniscus may extend about 1.5 mm down the leads.

Burr around bottom of epoxy may be 0.5 mm max.



### **Notes**

### RoHS Compliance

The levels of environmentally sensitive, persistent biologically toxic (PBT), persistent organic pollutants (POP), or otherwise restricted materials in this product are below the maximum concentration values (also referred to as the threshold limits) permitted for such substances, or are used in an exempted application, in accordance with EU Directive 2002/95/EC on the restriction of the use of certain hazardous substances in electrical and electronic equipment (RoHS), as amended through April 21, 2006.

## Vision Advisory Claim

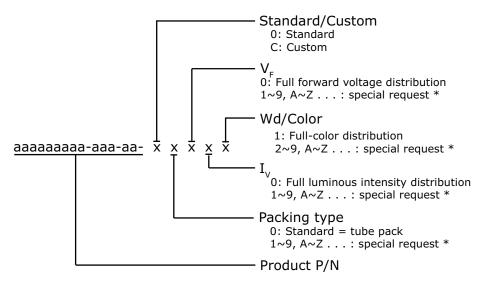
Users should be cautioned not to stare at the light of this LED product. The bright light can damage the eye.



# **Kit Number System**

Cree LED lamps are tested and sorted into performance bins. A bin is specified by ranges of color, forward voltage, and brightness. Sorted LEDs are packaged for shipping in various convenient options. Please refer to the "Cree LED Lamp Packaging Standard" document for more information about shipping and packaging options.

Cree LEDs are sold by order codes in combinations of bins called kits. Order codes are configured in the following manner:



<sup>\*</sup> Contact your Cree sales representative for ordering information.

# Standard Available Kits\*

Kit Number	Description		
LP476PBL1-90G-03-00001	P4 90 Blue 470nm, FULL RANK, Tube Pack		

<sup>\*</sup> Please contact your Cree representative about the availability of non-standard kits.