

# DATA SHEET: **SPNovaLED**<sup>™</sup> AllnGaP : SPNovaLED-175

#### **SPNovaLED**<sup>™</sup>

Featuring a staggering brilliance and significant flux output, the SPNovaLED<sup>™</sup> showcases the latest technological advent in this range. With its extremely high level of brightness and the ultra low high profile, which is only 1.5 mm are highly suitable for both conventional lighting and specialized application such as automotive signal lights, traffic lights, channel lights, tube lights and garden lights among others.





- > Super high brightness surface mount LED.
- > High flux output.
- > 120° viewing angle.
- > Compact package outline (LxWxH) of 6.0 x 6.0 x 1.5mm.
- > Ultra low height profile 1.5 mm.
- > Designed for high current drive; typically 175 mA.
- > Low thermal resistance; Rth (js) = 20 K/W.
- > Qualified according to JEDEC moisture sensitivity Level 2.
- > Compatible to both IR reflow soldering and TTW soldering.
- > Environmental friendly; RoHS compliance.

#### **Applications:**

> Automotive: exterior applications, eg: Center High Mounted Stop Light (CHMSL), Rear Combination Lights (RCLs), Signal lightting, Fog-lamp, etc.

- > Communication: indicator and backlight in mobilephone.
- > Industry: white goods (eg: Oven, microwave, etc.).
- > Lighting: garden light, architecture lighting, general lighting. etc





@ 2005 SPNovaLED is a trademark of DOMINANT Semiconductors. All rights reserved. Product specifications are subject to change without notice.

Part Ordering Number	Chip Technology / Color	Viewing Angle°	Luminous Intensity @ IF = 175mA (mcd)
NPR-SSS-WX2-1	AllnGaP	120	1124.0 - 2850.0
NPR-SSS-W1	Red, 625		1124.0 - 1400.0
NPR-SSS-W2			1400.0 - 1800.0
• NPR-SSS-X1			1800.0 - 2240.0
• NPR-SSS-X2			2240.0 - 2850.0
NPY-SSS-XY2-1	AllnGaP	120	1800.0 - 4500.0
• NPY-SSS-X1	Yellow, 587		1800.0 - 2240.0
• NPY-SSS-X2			2240.0 - 2850.0
• NPY-SSS-Y1			2850.0 - 3550.0
• NPY-SSS-Y2			3550.0 - 4500.0

NOTE

1. Luminous intensity is measured with an accuracy of  $\pm$  11%.

2. Wavelength binning is carried for all units as per the wavelength-binning table. Only one wavelength group is allowed for each reel.

#### **Wavelength Grouping**

Color	Group	Wavelength distribution (nm)
NPR; Red	Full	620 - 630
NPY; Yellow	Full	582 - 594
,	W	582 - 585
	Х	585 - 588
	Υ	588 - 591
	Z	591 - 594

Dominant wavelength is measured with an accuracy of ±1 nm.

# Electrical Characteristics at Ta=25°C

	Vf @ If = 175mA		V <sub>r</sub> @ I <sub>r</sub> = 100uA	
Part Number	Тур. (V)	Max. (V)	Min. (V)	
NPR	2.2	2.8	15	
NPY	2.2	2.8	15	

Forward voltages are measure using a current pulse of 1 ms and with an accuracy of  $\pm$  0.1V.

#### Optical Characteristics at Ta=25°C, if=175mA, Rja=100K/W

Part Number	Total Flux ( Min (mlm)	@ lf=175mA Typ. (mlm)	Intensity @ If=175mA Typ. (mcd)
NPR-SSS-WX2	3500	5000	1800
NPY-SSS-XY2	3500	5500	2000

# Vf Binning (Optional)

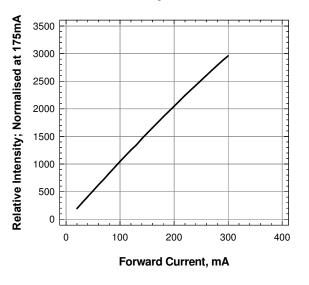
Vf Bin @ 175 mA	Forward Voltage (V)	
Standard	1.9 2.8	
01	1.9 2.2	
02	2.2 2.5	
03	2.5 2.8	

Forward voltage, Vf is measured with an accuracy of  $\pm 0.1$  V. Please consult sales and marketing for special part number to incorporate Vf binning.

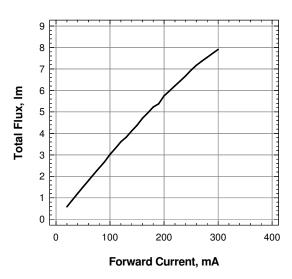
### **Absolute Maximum Ratings**

	Maximum Value	Unit
DC forward current	175	mA
Reverse Voltage	15	V
ESD Threshold (HBM)	2000	V
LED junction temperature	125	°C
Operating temperature	-40 +100	°C
Storage temperature	-40 +100	°C
Power dissipation (at room temperature)	525	mW

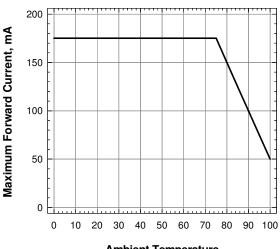
#### **Relative Intensity Vs Forward Current**



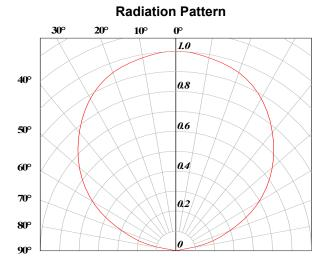
**Total Flux Vs Forward Current** 



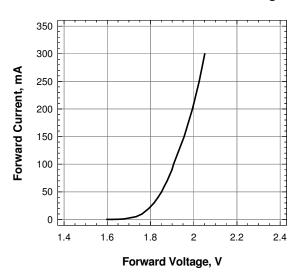
**Maximum Forward Current Vs. Ambient Temperature** 



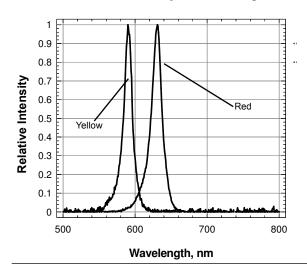
**Ambient Temperature** 



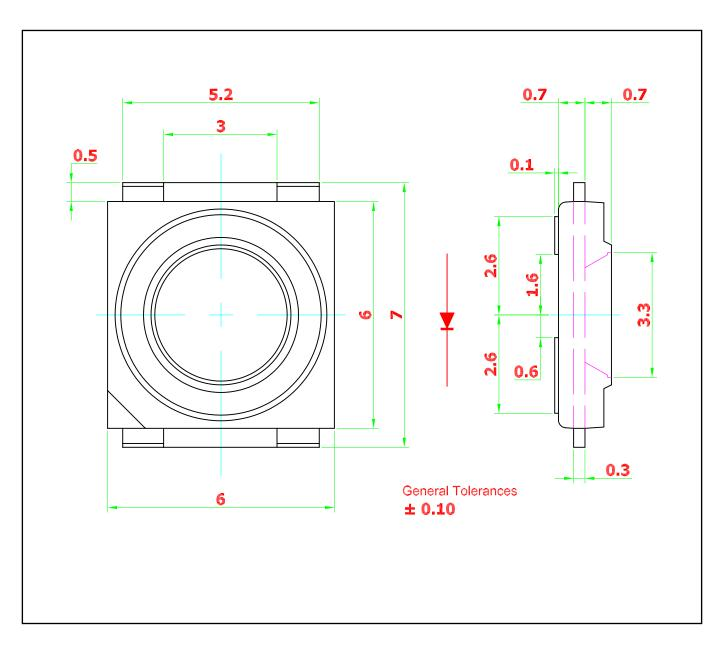
Forward Current Vs Forward Voltage



**Relative Intensity Vs Wavelength** 



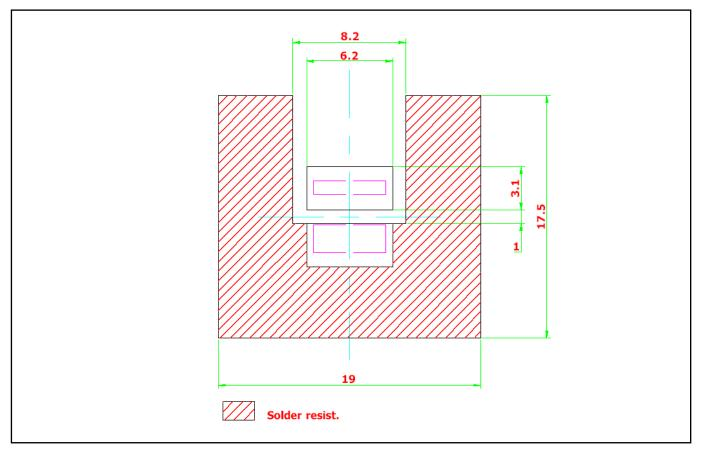
28/11/2006 V7.0



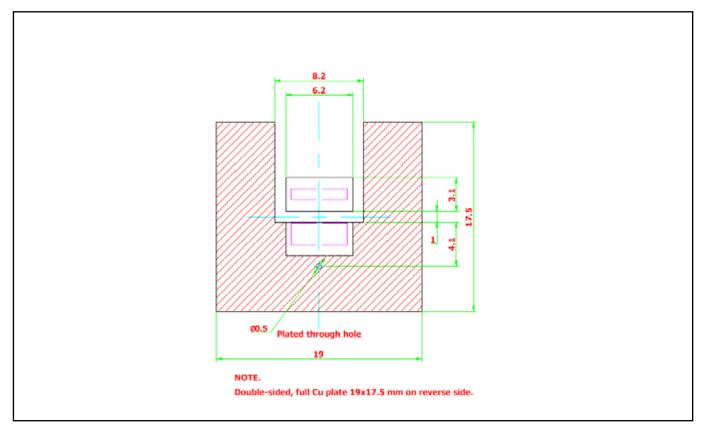
# SPNovaLED<sup>™</sup> • AlInGaP : SPNovaLED-175 Package Outlines



### Solder Pad Design

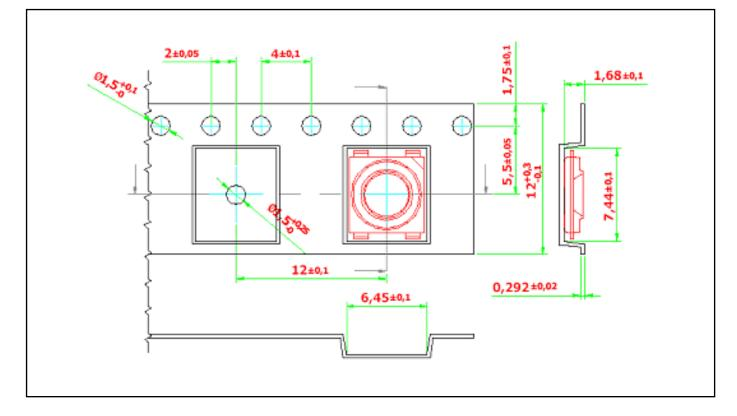


### **Recommended Solder Pad Design For Better Heat Dissipation**



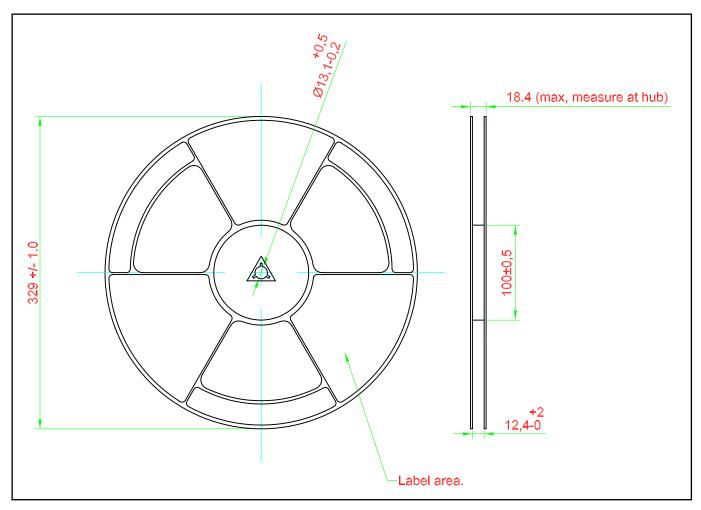
### **Taping and orientation**

- Reels come in quantity of 2000 units.
- Reel diameter is 330 mm.



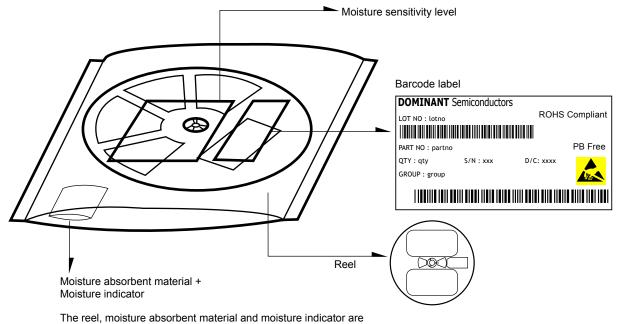


# **Packaging Specification**




DOMINANT ™ Semiconductors Innovating Illumination

### **Packaging Specification**



sealed inside the moisture proof foil bag

	Average 1pc SPNovaLED	1 completed bag (2000pcs)
Weight (gram)	0.188	800 ± 10

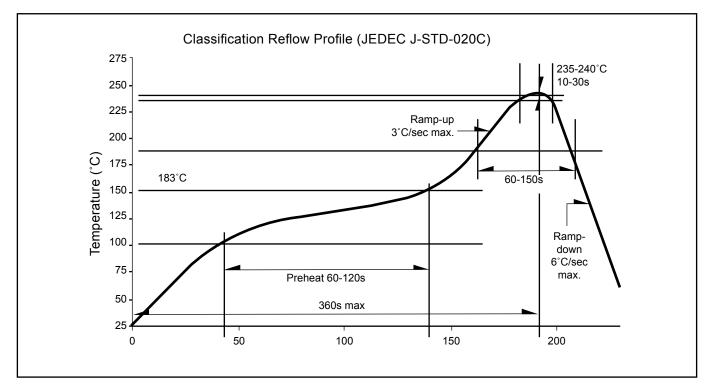


### For SPNovaLED<sup>™</sup>

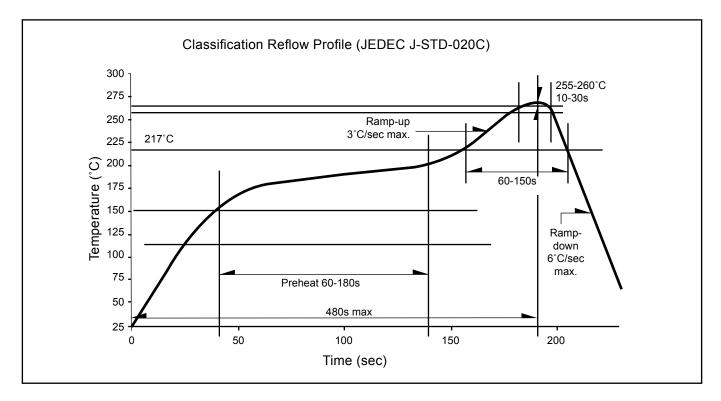
Cardboard Box Size	Dimensions (mm)	Empty Box Weight (kg)	Reel / Box	Quantity / Box (pcs)
Large	416 x 516 x 476	1.74	20 reels MAX	40,000 MAX



# Recommended Sn-Pb IR-Reflow Soldering Profile



# **Recommended Pb-free Soldering Profile**



### **Revision History**

Page	Subjects	Date of Modification
-	New Format	28 Nov 2006

#### NOTE

All the information contained in this document is considered to be reliable at the time of publishing. However, DOMINANT Semiconductors does not assume any liability arising out of the application or use of any product described herein.

DOMINANT Semiconductors reserves the right to make changes at any time without prior notice to any products in order to improve reliability, function or design.

DOMINANT Semiconductors products are not authorized for use as critical components in life support devices or systems without the express written approval from the Managing Director of DOMINANT Semiconductors.

#### About Us

DOMINANT Semiconductors is a dynamic Malaysian Corporation that is among the world's leading SMT LED Manufacturers. An excellence – driven organization, it offers a comprehensive product range for diverse industries and applications. Featuring an internationally certified quality assurance acclaim, DOMINANT's extra bright LEDs are perfectly suited for various lighting applications in the automotive, consumer and communications as well as industrial sectors. With extensive industry experience and relentless pursuit of innovation, DOMINANT's state-of-art manufacturing, research and testing capabilities have become a trusted and reliable brand across the globe. More information about DOMINANT Semiconductors can be found on the Internet at http://www.dominant-semi.com.

#### Please contact us for more information:

#### Head Quarter

DOMINANT Semiconductors Sdn. Bhd. Lot 6, Batu Berendam, FTZ Phase III, 75350 Melaka, Malaysia Tel: (606) 283 3566 Fax: (606) 283 0566 E-mail: sales@dominant-semi.com

#### DOMINANT China Sales Office

DOMINANT Semiconductors (Shenzhen) Co. Ltd. 24B.C Newbaohui Building, No. 1007 West Nanhai Blvd., Nanshan, Shenzhen, China P.C. 518054 Tel: +86 (755) 86031785 / +86 (755) 86031786 Fax: +86 (755) 86031789 E-mail: sales\_china@dominant-semi.com

#### DOMINANT Korea Sales Office

DOMINANT Semiconductors Korea Inc. 902 Sunil Technopia, 440 Sangdaewon-dong, Jungwon-gu, Sungnam-si, Kyunggi-do, Korea 462726 Tel: 82-31-777-3978 Fax: 82-31-777-3976 E-mail: sales\_korea@dominant-semi.com



