

NEC's InGaAsP MQW-DFB LASER DIODE IN CAN PACKAGE FOR 2.5 Gb/s, CWDM APPLICATIONS

NX6508 Series

FEATURES

- OPTICAL OUTPUT POWER Po = 5.0 mW
- PEAK EMISSION WAVELENGTH $\lambda_p = 1~470$ to 1 610 nm (Based on ITU-T recommendations)
- LOW THRESHOLD CURRENT Itn = 10 mA
- HIGH SPEED tr = 100 ps MAX
- SIDE MODE SUPPRESSION RATIO SMSR = 40 dB
- OPERATING CASE TEMPERATURE RANGE Tc = -20 to +85°C
- · InGaAs MONITOR PIN-PD
- CAN PACKAGE Ø5.6 mm
- BASED ON TELCORDIA RELIABILITY



DESCRIPTION

NEC's NX6508 Series are 1 470 to 1 610 nm Multiple Quantum Well (MQW) structured Distributed Feed-Back (DFB) laser diode with InGaAs monitor PIN-PD. These devices are ideal for 2.5 Gb/s CWDM application.

ELECTRO-OPTICAL CHARACTERISTICS (TC = -20 to +85°C, unless otherwise specified)

	PART NUMBER		NX6508 SERIES			
SYMBOLS	P/	ARAMETER AND CONDITIONS	UNIT	MIN.	TYP.	MAX.
Р∘	Optical Output Power from Fiber, CW		mW		5.0	
Vop	Operating Voltage, P₀ = 5.0	Operating Voltage, P₀ = 5.0 mW			1.1	1.6
Ith	Threshold Current, Tc = 25°C		mA		10	20
						50
ηd	Differential Efficiency	P _o = 5.0 mW, Tc = 25°C	W/A	0.18	0.25	
		P₀= 5.0 mW		0.10		
Δηα	Temperature Dependence of Differential Efficiency $\Delta \eta_{d} = 10 \text{ log } \frac{\eta_{d} \text{ (@ Tc°C)}}{\eta_{d} \text{ (@ 25°C)}}$		dB	-3.0	-1.6	
λ_{p}	Peak Emission Wavelength, P₀ = 5.0 mW		nm	λ _p –2	λ _p *1	λ _p +2
Δλ/ΔΤ	Temperature Dependence	of Peak Emission Wavelength, CW	nm/°C	0.08	0.1	0.12
SMSR	Side Mode Suppression Ra	atio, P _o = 5.0 mW	dB	30	40	
t r	Rise Time, 20-80%, P _o = 5.	0 mW	ps			100

Continued on next page

ELECTRO-OPTICAL CHARACTERISTICS (TC = -20 to +85°C, unless otherwise specified)

	PART NUMBER		NX6508 SERIES			
SYMBOLS	PARAMETER AND CONDITIONS		UNIT	MIN.	TYP.	MAX.
t _f	Fall Time, 80-20%, Po = 5.0 mW		ps			150
lm	Monitor Current, V _R = 1.5 V, P _o = 5.0 mW		μΑ	200	1 000	2 000
ΙD	Monitor Dark Current	V _R = 1.5 V, T _C = 25°C	nA		0.1	10
		V _R = 1.5 V			10	100

^{*1} Available Available for CWDM Wavelengths based on ITU-T recommendations λ_p = 1 470, 1 490, 1 510, 1 530, 1 550, 1 570, 1 590, 1 610 nm Please refer to **Table A**.

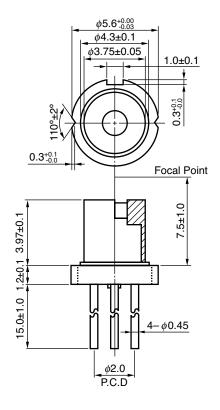
Table A: CWDM wavelength code (@ $Tc = 25^{\circ}C$)

WAVELENGTH CODE	MIN. (nm)	TYP. (nm)	MAX. (nm)
47	1 468	1 470	1 472
49	1 488	1 490	1 492
51	1 508	1 510	1 512
53	1 528	1 530	1 532
55	1 548	1 550	1 552
57	1 568	1 570	1 572
59	1 588	1 590	1 592
61	1 608	1 610	1 612

ABSOLUTE MAXIMUM RATINGS

SYMBOL	PARAMETER	UNIT	RATINGS
Po	Optical Output Power	mW	10
	from Fiber		
lF	Forward Current of LD	mA	150
V R	Reverse Voltage of LD	V	2.0
lF	Forward Current of PD	mA	2.0
V R	Reverse Voltage of PD	V	15
Tc	Operating Case	°C	-20 to +85
	Temperature		
Tstg	Storage Temperature	°C	-40 to +85
T _{sld}	Lead Soldering	°C	350 (3 sec.)
	Temperature		
RH	Relative Humidity	%	85

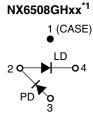
PACKAGE DIMENSIONS (Units in mm)

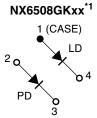


BOTTOM VIEW



PIN CONNECTIONS





*1 Please refer to ORDERING INFORMATION.

ORDERING INFORMATION

PART NUMBER	PACKAGE
NX6508-AZ*	Can Package



*NOTE:

Please refer to the last page of this data sheet, "Compliance with EU Directives" for Pb-Free RoHS Compliance Infomation.

Life Support Applications

These NEC products are not intended for use in life support devices, appliances, or systems where the malfunction of these products can reasonably be expected to result in personal injury. The customers of CEL using or selling these products for use in such applications do so at their own risk and agree to fully indemnify CEL for all damages resulting from such improper use or sale.

California Eastern Laboratories, Your source for NEC RF, Microwave, Optoelectronic, and Fiber Optic Semiconductor Devices.
4590 Patrick Henry Drive • Santa Clara, CA 95054-1817 • (408) 988-3500 • FAX (408) 988-0279 • www.cel.com

DATA SUBJECT TO CHANGE WITHOUT NOTICE

05/03/2004





4590 Patrick Henry Drive Santa Clara, CA 95054-1817 Telephone: (408) 919-2500

Facsimile: (408) 988-0279

Subject: Compliance with EU Directives

CEL certifies, to its knowledge, that semiconductor and laser products detailed below are compliant with the requirements of European Union (EU) Directive 2002/95/EC Restriction on Use of Hazardous Substances in electrical and electronic equipment (RoHS) and the requirements of EU Directive 2003/11/EC Restriction on Penta and Octa BDE.

CEL Pb-free products have the same base part number with a suffix added. The suffix –A indicates that the device is Pb-free. The –AZ suffix is used to designate devices containing Pb which are exempted from the requirement of RoHS directive (*). In all cases the devices have Pb-free terminals. All devices with these suffixes meet the requirements of the RoHS directive.

This status is based on CEL's understanding of the EU Directives and knowledge of the materials that go into its products as of the date of disclosure of this information.

Restricted Substance per RoHS	Concentration Limit per RoHS (values are not yet fixed)	Concentration contained in CEL devices	
Lead (Pb)	< 1000 PPM	-A Not Detected	-AZ (*)
Mercury	< 1000 PPM	Not Detected	
Cadmium	< 100 PPM	Not Detected	
Hexavalent Chromium	< 1000 PPM	Not De	etected
PBB	< 1000 PPM	Not De	etected
PBDE	< 1000 PPM	Not Detected	

If you should have any additional questions regarding our devices and compliance to environmental standards, please do not hesitate to contact your local representative.

Important Information and Disclaimer: Information provided by CEL on its website or in other communications concerting the substance content of its products represents knowledge and belief as of the date that it is provided. CEL bases its knowledge and belief on information provided by third parties and makes no representation or warranty as to the accuracy of such information. Efforts are underway to better integrate information from third parties. CEL has taken and continues to take reasonable steps to provide representative and accurate information but may not have conducted destructive testing or chemical analysis on incoming materials and chemicals. CEL and CEL suppliers consider certain information to be proprietary, and thus CAS numbers and other limited information may not be available for release.

In no event shall CEL's liability arising out of such information exceed the total purchase price of the CEL part(s) at issue sold by CEL to customer on an annual basis.

See CEL Terms and Conditions for additional clarification of warranties and liability.