

SB1620CT - SB16100CT



16A DUAL SCHOTTKY BARRIER RECTIFIER

Features

- Schottky Barrier Chip
- Guard Ring for Transient Protection
- Low Forward Voltage Drop
- Low Reverse Leakage Current
- High Surge Current Capability
- Plastic Material has UL Flammability Classification 94V-O

Mechanical Data

Case: TO-220, Molded Plastic

 Terminals: Plated Leads Solderable per MIL-STD-202, Method 208

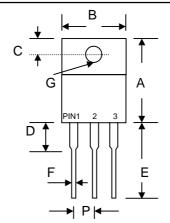
Polarity: See Diagram

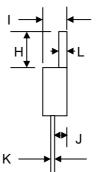
Weight: 2.24 grams (approx.)

Mounting Position: Any

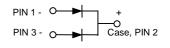
Mounting Torque: 11.5 cm-kg (10 in-lbs) Max.

Lead Free: For RoHS / Lead Free Version,
 Add "-LF" Suffix to Part Number, See Page 4





TO-220						
Dim	Min	Max				
Α	13.90	15.90				
В	9.80	10.70				
С	2.54 3.43					
D	3.56	4.56				
Е	12.70 14.73					
F	0.51	0.96				
G	3.55 Ø	4.09 Ø				
Н	5.75	6.85				
ı	4.16	5.00				
J	2.03	2.92				
K	0.30	0.65				
L	1.14	1.40				
Р	2.29	2.79				
All Dimensions in mm						

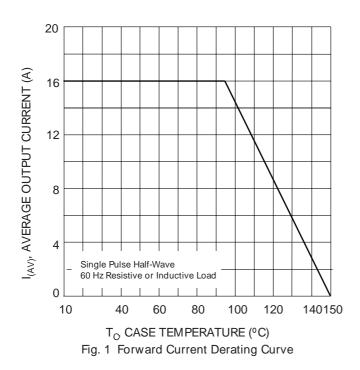


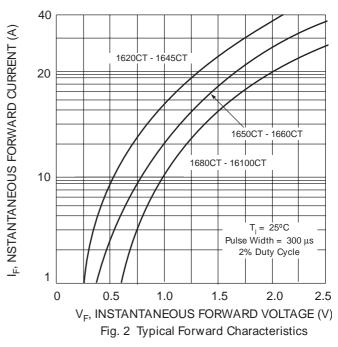
Maximum Ratings and Electrical Characteristics @TA=25°C unless otherwise specified

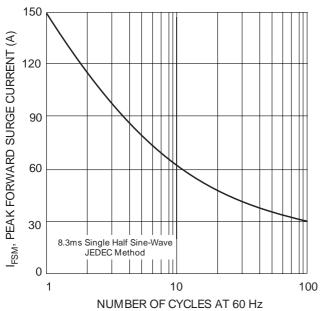
Single Phase, half wave, 60Hz, resistive or inductive load. For capacitive load, derate current by 20%.

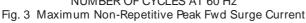
Characteristic	Symbol	SB 1620CT	SB 1630CT	SB 1640CT	SB 1645CT	SB 1650CT	SB 1660CT	SB 1680CT	SB 16100CT	Unit
Peak Repetitive Reverse Voltage Working Peak Reverse Voltage DC Blocking Voltage	Vrrm Vrwm Vr	20	30	40	45	50	60	80	100	٧
RMS Reverse Voltage	VR(RMS)	14	21	28	32	35	42	56	70	٧
Average Rectified Output Current @T _c = 95°C	Ю	16							Α	
Non-Repetitive Peak Forward Surge Current 8.3ms Single half sine-wave superimposed on rated load (JEDEC Method)	IFSM	150							А	
Forward Voltage @I _F = 8.0A	VFM	0.55 0.75 0.85			85	V				
Peak Reverse Current $@T_A = 25^{\circ}C$ At Rated DC Blocking Voltage $@T_A = 100^{\circ}C$	IRM	0.5 100					mA			
Typical Junction Capacitance (Note 1)	Cj	700							pF	
Operating and Storage Temperature Range	Тj, Тsтg	-65 to +150							°C	

Note: 1. Measured at 1.0 MHz and applied reverse voltage of 4.0V D.C.









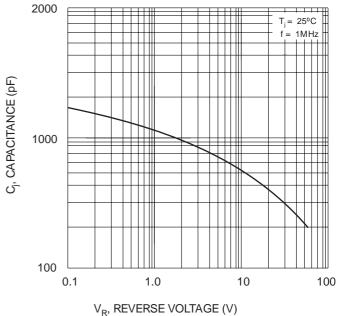



Fig. 4 Typical Junction Capacitance

MARKING INFORMATION



WTE = Manufacturer's Logo SB16xxCT = Device Number

xx = 20, 30, 40, 45, 50, 60, 80 or 100

Polarity = As Marked on Body

PACKAGING INFORMATION

BULK

Tube Size	Quantity	Inner Box Size	Quantity	Carton Size	Quantity	Approx. Gross Weight (KG)
L x W x H (mm)	(PCS)	L x W x H (mm)	(PCS)	L x W x H (mm)	(PCS)	
525 x 31 x 6	50	555 x 145 x 95	2,000	572 x 306 x 218	8,000	19.0

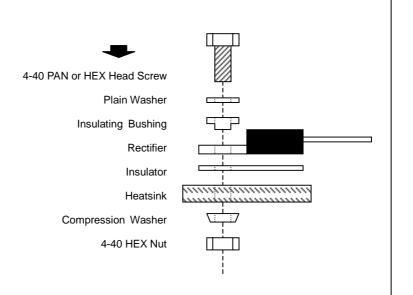
Note: 1. Anti-static tube, water clear color.

RECOMMENDED SCREW MOUNTING ARRANGEMENT

Recommended isolated mounting when screw is at heatsink potential. 4-40 hardware is used.

Screw should not be tightened with any type of air-forced torque or equipment that may cause high impact on device package. The insulating bushing inside the mounting hole will insure the screw threads do not contact the metal base.

The interface should apply a layer of thermal grease or a highly conductive thermal pad for better heat dissipation.



ORDERING INFORMATION

Product No.	Package Type	Shipping Quantity
SB1620CT	TO-220	50 Units/Tube
SB1630CT	TO-220	50 Units/Tube
SB1640CT	TO-220	50 Units/Tube
SB1645CT	TO-220	50 Units/Tube
SB1650CT	TO-220	50 Units/Tube
SB1660CT	TO-220	50 Units/Tube
SB1680CT	TO-220	50 Units/Tube
SB16100CT	TO-220	50 Units/Tube

- 1. Shipping quantity given is for minimum packing quantity only. For minimum
- order quantity, please consult the Sales Department.

 To order RoHS / Lead Free version (with Lead Free finish), add "-LF" suffix to part number above. For example, SB1620CT-LF. 2.

Won-Top Electronics Co., Ltd (WTE) has checked all information carefully and believes it to be correct and accurate. However, WTE cannot assume any responsibility for inaccuracies. Furthermore, this information does not give the purchaser of semiconductor devices any license under patent rights to manufacturer. WTE reserves the right to change any or all information herein without further notice.

WARNING: DO NOT USE IN LIFE SUPPORT EQUIPMENT. WTE power semiconductor products are not authorized for use as critical components in life support devices or systems without the express written approval.

Won-Top Electronics Co., Ltd.

No. 44 Yu Kang North 3rd Road, Chine Chen Dist., Kaohsiung, Taiwan

Phone: 886-7-822-5408 or 886-7-822-5410

Fax: 886-7-822-5417 Email: sales@wontop.com Internet: http://www.wontop.com

We power your everyday.