

Rectifier Diode

SK1 CCE SK 1

Features

- Reverse voltages up to 1600 V
- Taped for automatic insertion
- Available with formed leads on request
- Plastic material used carries Underwriter Laboratories flammability classification 94V-0

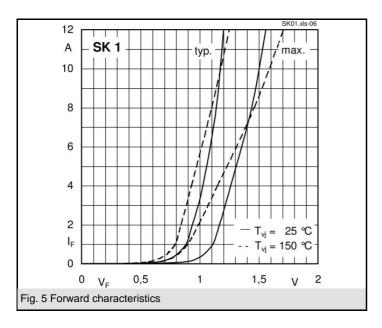
Typical Applications

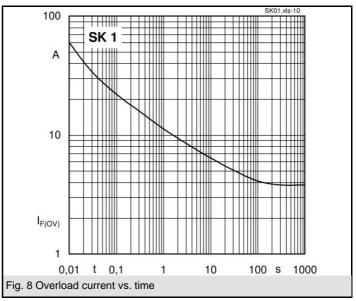
• All-purpose rectifier diodes

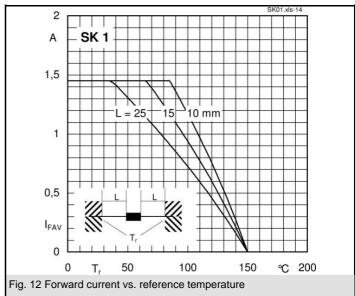
V _{RSM} V	V _{RRM} V	I_{FRMS} = 3 A (maximum value for continuous operation) I_{FAV} = 1 A (sin. 180; T_a = 60 °C)
1000	1000	SK 1/10
1200	1200	SK 1/12
1400	1400	SK 1/14
1600	1600	SK 1/16

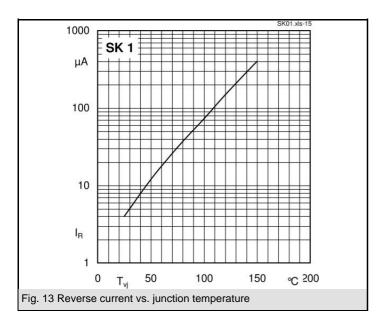
Symbol	Conditions	Values	Units
I _{FAV}	sin. 180; L = 10 mm; T _r = 85 (100) °C	1,45 (1,2)	Α
I _{FSM}	T _{vi} = 25 °C; 10 ms	60	Α
	T _{vi} = 150 °C; 10 ms	50	Α
i²t	T _{vj} = 25 °C; 8,3 10 ms	18	A²s
	T _{vj} = 150 °C; 8,3 10 ms	12,5	A²s
V _F	T _{vi} = 25 °C; I _F = 10 A	max. 1,5	V
$V_{(TO)}$	T _{vi} = 150 °C	max. 0,85	V
r _T	$T_{vj} = 150 ^{\circ}\text{C}$	max. 75	mΩ
I_{RD}	$T_{vj} = 150 ^{\circ}\text{C}; V_{RD} = V_{RRM}$	max. 0,4	mA
Q_{rr}	$T_{vj} = 150 ^{\circ}\text{C}; - di_{F}/dt = 10 \text{A/}\mu\text{s}; I_{F} = 10 \text{A}$	10	μC
R _{th(j-r)}	L = 10 mm	40	K/W
R _{th(j-a)}	PCB 50 x 50 mm	85	K/W
T_{vj}		- 40 + 150	°C
T _{stg}		- 40 + 150	°C
T _{sold}	max. 10 s; L > 9mm	250	°C
V _{isol}		-	V~
а		5 * 9,81	m/s²
m	approx.	0,5	g
Case	3500 diodes per reel	E 33	

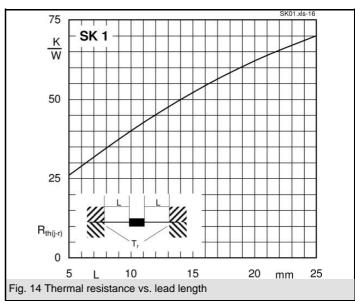


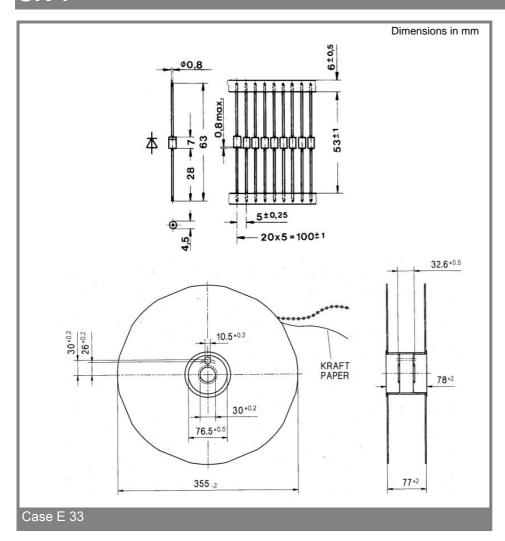












This technical information specifies semiconductor devices but promises no characteristics. No warranty or guarantee expressed or implied is made regarding delivery, performance or suitability.