
Semiconductor Solutions for High Speed Communications and Fiber Optic Applications

The Titan 19244 is a highly integrated single chip quadport STS-192 SONET/SDH TDM framer and pointer processor device.

The Titan 19244 provides section, line, and path overhead processing for quad STS-192/STM-64. The framer itself takes four 10 Gbit/s (16-bit bus at 622 Mbit/s) channels on the line side interface, which is compliant with SFI-4 standard. The framer outputs four STS-192 SONET links on the system side. The system block diagram on the next page depicts a configuration for a quad OC-192 TDM framer and pointer processor application. The Titan 19244 is compliant with SONET/SDH standards ITU G.707, Bellcore GR-253, GR-1377, and ANSI T1.105.



Applications

- SONET/SDH Digital Cross-Connects
- SONET/SDH Terminal Multiplexers
- Long Haul and Metro Network ADM
- Dense Wave Division Multiplexers
- SONET/SDH Add/Drop Multiplexers
- Multi-Service Provisioning Platforms

Features

- Quad-port STS-192/STM-64 SONET/SDH framer and pointer processor
- Terminates and generates section and line overhead layer for STS-192/STM-64
- Supports pointer processing at STS-1 granularity for STS-192/STM-64
- Supports flexible concatenation of payloads STS-2c, STS-3c, STS-4c, STS-5c, ... STS-12c, ... STS-48c, ... STS-192c
- Performs frame synchronous scrambling and de-scrambling of STS-192

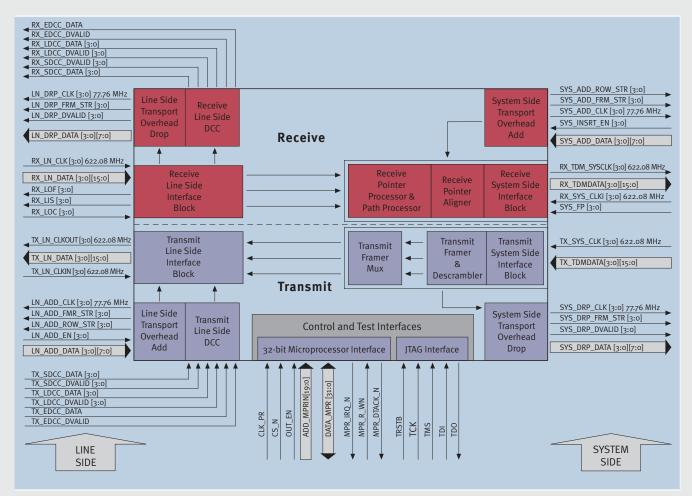
- Drops/Inserts section and line overhead data bytes in the receive/transmit direction onto an external bus on both line side & system side
- Drops/Inserts Data
 Communications Channel (DCC)
 bytes D1-D3, D4-D12 on a serial link
- Provides hardware assistance for APS via K1 & K2 bytes. A separate APS interrupt port is provided per port for quad STS-192/STM-64
- Supports external timing mode
- Detects Severely Errored Framing (SEF), Loss Of Signal (LOS), Loss Of Frame (LOF), Loss Of Pointer (LOP), and Loss Of Clock (LOC)
- Monitors Line Alarm Indication Signal (AIS-L), Line Remote Defect Indication (RDI-L), and Line Remote Error Indication (REI-L)
- Handles section trace identifier (Jo) and path trace identifier (J1) processing
- Calculates, monitors, and counts the Section BIP-8 (B1), Line BIP-8N (B2), and Path BIP-8 (B3) errors

- Supports BER algorithm for Signal Fail (SF) and Signal Degrade (SD)
- Supports Terminal Loopback and Facility Loopback
- Supports Path REI error counting and Path RDI monitoring
- Supports detection of path unequipped and payload label mismatch (Signal Label Mismatch)
- Provides four 16-bit LVDS parallel buses operating at 622 Mbit/s on the line side for quad STS-192
- Compliant with SFI-4 standard on the Line Side Interface
- Provides four 16-bit LVDS parallel buses at 622 MHz (STS-192 SONET links) on the system side
- Supports IEEE1149.1 JTAG testing
- Supports a 32-bit MPC860 Motorola microprocessor interface
- Meets ITU G.707, GR-253, GR-1377, and ANSI T1.105
- 1413-pin flip-chip BGA package

Titan 19244

SONET/SDH Framer & Pointer Processor





Block Diagram

Advantages

- Low power
- Small footprint
- High integration
- STS-768 support
- SONET/SDH support

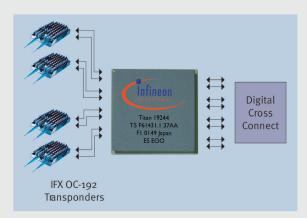
Standards

- GR-253
- GR-1377
- ITU G.707
- ANSI T1.105

Specifications

- 622 MHz LVDS I/Os
- 1413 ball FCBGA package
- Full-scan; JTAG; MemBIST
- o °C to 70 °C temperature range
- <12 W power requirement (typ.)</p>

Note: Specifications subject to change without notice.



Application Example

How to reach us:

http://www.infineon.com

Infineon Technologies NA Corp. 1730 North First Street San Jose, CA 95112 USA

Published by Infineon Technologies AG, St.-Martin-Strasse 53, D-81541 München

© Infineon Technologies AG 2002. All Rights Reserved.

Attention please!

The information herein is given to describe certain components and shall not be considered as warranted characteristics.

Terms of delivery and rights to technical change reserved.

We hereby disclaim any and all warranties, including but not limited to warranties of non-infringement, regarding circuits, descriptions and charts stated herein.

Infineon Technologies is an approved CECC manufacturer.

Information

For further information on technology, delivery terms and conditions and prices please contact your nearest Infineon Technologies Office in Germany or our Infineon Technologies Representatives worldwide.

Warnings

Due to technical requirements components may contain dangerous substances. For information on the types in question please contact your nearest Infineon Technologies Office.

Infineon Technologies Components may only be used in lifesupport devices or systems with the express written approval of Infineon Technologies, if a failure of such components can reasonably be expected to cause the failure of that life-support device or system, or to affect the safety or effectiveness of that device or system. Life support devices or systems are intended to be implanted in the human body, or to support and/or maintain and sustain and/or protect human life. If they fail, it is reasonable to assume that the health of the user or other persons may be endangered.