High Speed IR Emitting Diode in ø5 mm (T-13/4) Package

Description

TSFF5200 is a high speed infrared emitting diode in GaAlAs on GaAlAs double hetero (DH) technology, molded in a clear, untinted plastic package.

The new technology combines the high speed of DH–GaAlAs with the efficiency of standard GaAlAs and the low forward voltage of the standard GaAs technology.



- High modulation bandwidth (35 MHz)
- Extra high radiant power and radiant intensity
- Low forward voltage
- Suitable for high pulse current operation
- Standard T-13/4 (ø 5 mm) package
- Angle of half intensity $\varphi = \pm 10^{\circ}$
- Peak wavelength $\lambda_p = 870 \text{ nm}$
- High reliability
- Good spectral matching to Si photodetectors

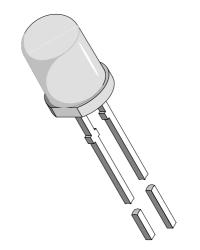
Applications

Infrared video data transmission between Camcorder and TV set. Free air data transmission systems with high modulation frequencies or high data transmission rate requirements.

Absolute Maximum Ratings

 $T_{amb} = 25^{\circ}C$

Parameter	Test Conditions	Symbol	Value	Unit
Reverse Voltage		V _R	5	V
Forward Current		I _F	100	mA
Peak Forward Current	$t_p/T = 0.5$, $t_p = 100 \mu s$	I _{FM}	300	mA
Surge Forward Current	$t_p = 100 \ \mu s$	I _{FSM}	1	Α
Power Dissipation	'	P _V	250	mW
Junction Temperature		T _i	100	°C
Operating Temperature Range		T _{amb}	-25+85	°C
Storage Temperature Range		T _{stq}	-25+85	°C
Soldering Temperature	$t \le 5$ sec, 2 mm from case	T _{sd}	260	°C
Thermal Resistance Junction/Ambient		R _{th,JA}	300	K/W



94 8390

TSFF5200

Vishay Telefunken



Basic Characteristics

 $T_{amb} = 25^{\circ}C$

Parameter	Test Conditions	Symbol	Min	Тур	Max	Unit
Forward Voltage	$I_F = 100 \text{ mA}, t_p = 20 \text{ ms}$	V_{F}		1.45	1.6	V
	$I_F = 1 \text{ A}, t_p = 100 \mu \text{s}$	V_{F}		2.5	3.0	V
Temp. Coefficient of V _F	I _F = 100mA	TK _{VF}		-2.4		mV/K
Reverse Current	$V_R = 5 V$	I_{R}			10	μΑ
Junction Capacitance	$V_R = 0 V, f = 1 MHz, E = 0$	C _i		160		pF
Radiant Intensity	$I_F = 100 \text{ mA}, t_p = 20 \text{ ms}$	Ι _e	80	160		mW/sr
	$I_F = 1 \text{ A}, t_p = 100 \mu \text{s}$	l _e	800	1600		mW/sr
Radiant Power	$I_F = 100 \text{ mA}, t_D = 20 \text{ ms}$	φ _е		40		mW
Temp. Coefficient of φ _e	I _F = 100 mA	TK_{\Phie}		-0.5		%/K
Angle of Half Intensity		φ		±10		deg
Peak Wavelength	I _F = 100 mA	λ_{p}		870		nm
Spectral Bandwidth	I _F = 100 mA	Δλ		40		nm
Temp. Coefficient of λ_p	I _F = 100 mA	TK_{\lambdap}		0.2		nm/K
Rise Time	I _F = 100 mA	t _r		10		ns
Fall Time	I _F = 100 mA	t _f		10		ns
Cut-Off Frequency	$I_{DC} = 70 \text{ mA}, I_{AC} = 30 \text{ mA pp}$	f _c		35		MHz

Typical Characteristics $(T_{amb} = 25^{\circ}C \text{ unless otherwise specified})$

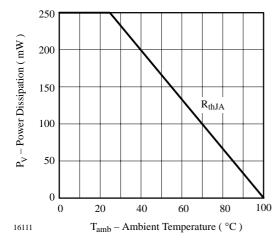


Figure 1. Power Dissipation vs. Ambient Temperature

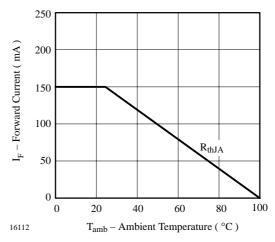


Figure 2. Forward Current vs. Ambient Temperature



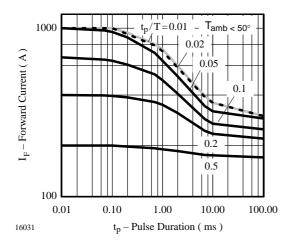


Figure 3. Pulse Forward Current vs. Pulse Duration

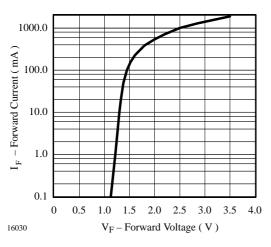


Figure 4. Forward Current vs. Forward Voltage

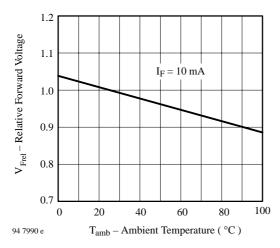


Figure 5. Relative Forward Voltage vs. Ambient Temperature

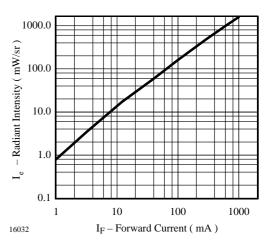


Figure 6. Radiant Intensity vs. Forward Current

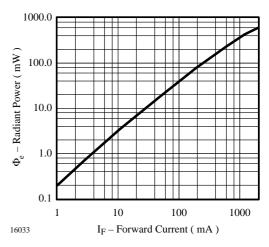


Figure 7. Radiant Power vs. Forward Current

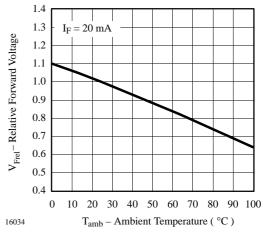


Figure 8. Rel. Radiant Intensity\Power vs. Ambient Temperature



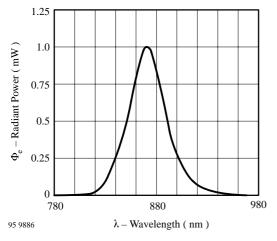


Figure 9. Relative Radiant Power vs. Wavelength

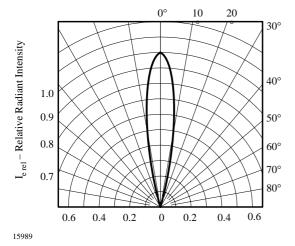


Figure 10. Relative Radiant Intensity vs.
Angular Displacement

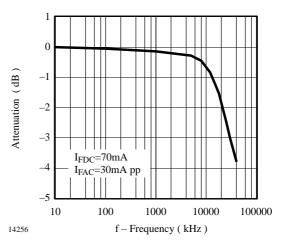
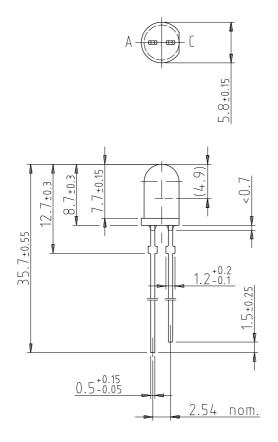
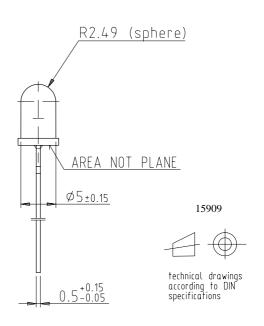


Figure 11. Attenuation vs. Frequency



Dimensions in mm





TSFF5200

Vishay Telefunken



Ozone Depleting Substances Policy Statement

It is the policy of Vishay Semiconductor GmbH to

- 1. Meet all present and future national and international statutory requirements.
- 2. Regularly and continuously improve the performance of our products, processes, distribution and operating systems with respect to their impact on the health and safety of our employees and the public, as well as their impact on the environment.

It is particular concern to control or eliminate releases of those substances into the atmosphere which are known as ozone depleting substances (ODSs).

The Montreal Protocol (1987) and its London Amendments (1990) intend to severely restrict the use of ODSs and forbid their use within the next ten years. Various national and international initiatives are pressing for an earlier ban on these substances.

Vishay Semiconductor GmbH has been able to use its policy of continuous improvements to eliminate the use of ODSs listed in the following documents.

- 1. Annex A, B and list of transitional substances of the Montreal Protocol and the London Amendments respectively
- 2. Class I and II ozone depleting substances in the Clean Air Act Amendments of 1990 by the Environmental Protection Agency (EPA) in the USA
- 3. Council Decision 88/540/EEC and 91/690/EEC Annex A, B and C (transitional substances) respectively.

Vishay Semiconductor GmbH can certify that our semiconductors are not manufactured with ozone depleting substances and do not contain such substances.

We reserve the right to make changes to improve technical design and may do so without further notice. Parameters can vary in different applications. All operating parameters must be validated for each customer application by the customer. Should the buyer use Vishay-Telefunken products for any unintended or unauthorized application, the buyer shall indemnify Vishay-Telefunken against all claims, costs, damages, and expenses, arising out of, directly or indirectly, any claim of personal damage, injury or death associated with such unintended or unauthorized use.

Vishay Semiconductor GmbH, P.O.B. 3535, D-74025 Heilbronn, Germany Telephone: 49 (0)7131 67 2831, Fax number: 49 (0)7131 67 2423