

SUPER FLUX LED LAMP

PRELIMINARY SPEC

Part Number: WP7678C2ZGC



Features:

- * High Luminance output.
- * Design for High Current Operation.
- * Uniform Color.
- * Low Power Consumption.
- * Low Thermal Resistance.
- * Low Profile.
- * Packaged in tubes for use with automatic insertion equipment.
- * RoHS Compliant.

Technical Data



ATTENTION
OBSERVE PRECAUTIONS
FOR HANDLING
ELECTROSTATIC
DISCHARGE
SENSITIVE
DEVICES

Description

Static electricity and surge damage the LEDS. It is recommended to use a wrist band or anti-electrostatic glove when handling the LEDs.

All devices, equipment and machinery must be electrically grounded.

Benefits:

- *Outstanding Material Efficiency.
- *Electricity savings.
- *Maintenance savings.
- *Reliable and Rugged.

Typical Applications:

- *Automotive Exterior Lighting.
- *Electronic Signs and Signals.
- *Specialty Lighting.

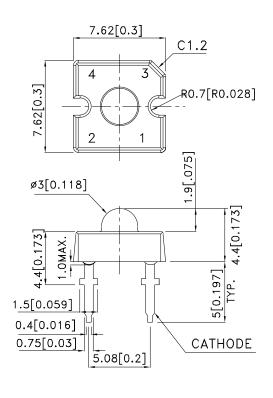


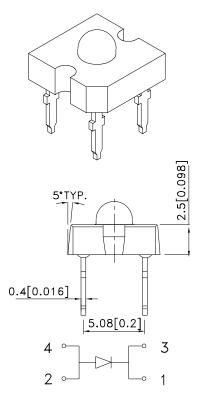


 SPEC NO: DSAH3825
 REV NO: V.1
 DATE: MAY/04/2007
 PAGE: 1 OF 5

 APPROVED: WYNEC
 CHECKED: Allen Liu
 DRAWN: Y.L.LI
 ERP: 1101020290

Outline Drawings





Notes:

- All dimensions are in millimeters (inches).
- 2. Tolerance is ±0.25(0.01") unless otherwise noted.
- Lead spacing is measured where the leads emerge from the package.
- 4. Specifications are subject to change without notice.

Absolute Maximum Ratings at TA=25°C

PARAMETER	ZG	UNITS
DC Forward Current	30	mA
Power dissipation	135	mW
Reverse Voltage	5	V
Operating Temperature	-40 To +85	°C
Storage Temperature	-55 To +85	°C
Lead Solder Temperature[1]	260°C For 5 Seconds	

1.1.5mm[0.06inch]below seating plane.

SPEC NO: DSAH3825 APPROVED: WYNEC REV NO: V.1 CHECKED: Allen Liu DATE: MAY/04/2007 DRAWN: Y.L.LI PAGE: 2 OF 5 ERP: 1101020290

Selection Guide

Part No.	LED COLOR	lv(cd)[1] @30mA Min. Typ.		Viewing Angle[2] 201/2 Typ.
WP7678C2ZGC	Green (AllnGaN)	3.8	6.5	40°

Notes:

Optical Characteristics at TA=25°C I_F=30mA Rθj-a=200°C/W

DEVICE TYPE	PEAK WAVELENGTH λΡΕΑΚ (nm) TYP.	DOMINANT[1] WAVELENGTH λDOM (nm) TYP.	SPECTRAL LINE WAVELENGTH Δλ1/2(nm) TYP.
ZG	515	525	30

Note:

Electrical Characteristics at TA=25°C

DEVICE TYPE	VF (VOLTAGE [1] VOLTS) @ =30mA	REVERSE CURRENT IR (uA) @ VR=5V	CAPACITANCE C (pF) @ VF=0V F=1MHZ	THERMAL RESISTANCE Rθj -pin °C/W
	TYP.	MAX.	MAX.	TYP.	TYP.
ZG	3.5	4.5	10	45	150

Note:

 SPEC NO: DSAH3825
 REV NO: V.1
 DATE: MAY/04/2007
 PAGE: 3 OF 5

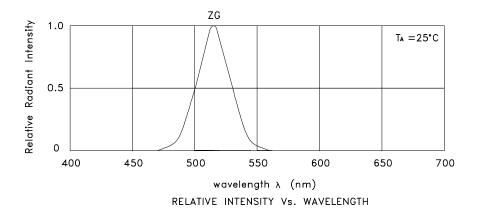
 APPROVED: WYNEC
 CHECKED: Allen Liu
 DRAWN: Y.L.LI
 ERP: 1101020290

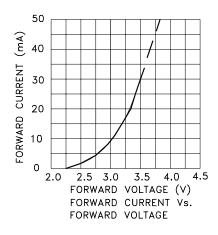
^{1.}Luminous intensity is measured with an integrating sphere after the device has stabilized; Luminous Intensity / luminous flux: +/-15%. 2.01/2 is the angle from optical centerline where the luminous intensity is 1/2 the optical centerline value.

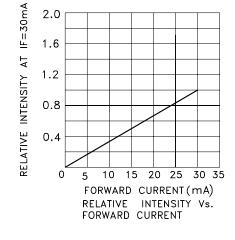
^{1.}The dominant wavelength is derived from the CIE Chromaticity Diagram and represents the perceived color of the device; Wavelength: +/-1nm.

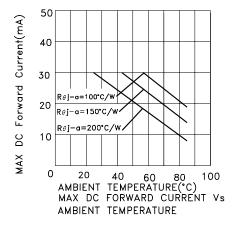
^{1.} Forward Voltage: +/-0.1V.

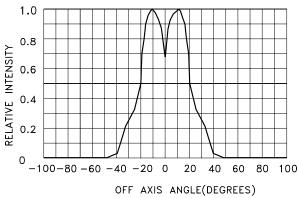
Figures







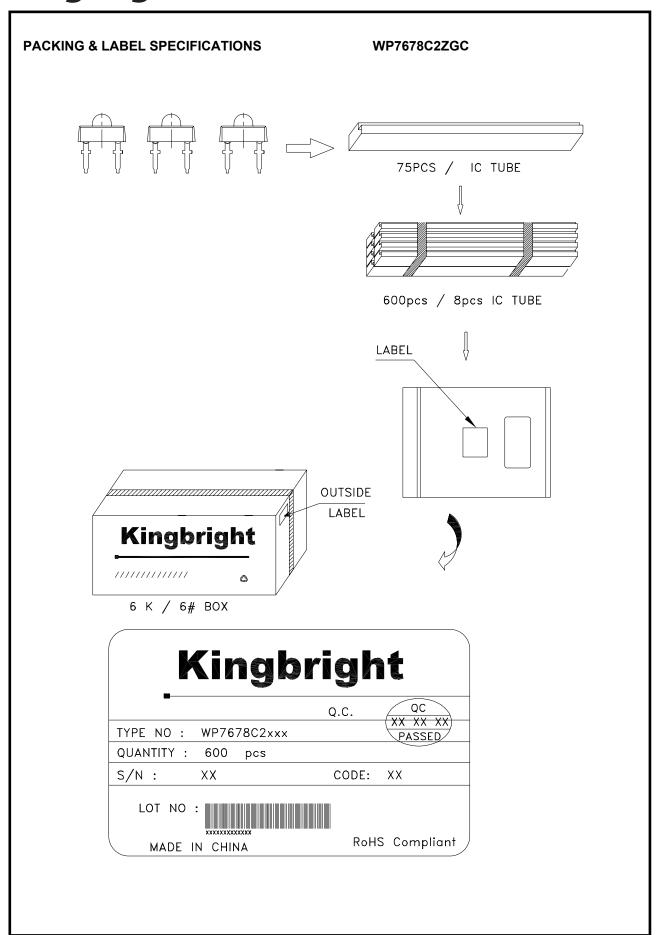




RELATIVE INTENSITY VS OFF AXIS ANGLE

SPEC NO: DSAH3825 REV NO: V.1 DATE: MAY/04/2007 PAGE: 4 OF 5

APPROVED: WYNEC CHECKED: Allen Liu DRAWN: Y.L.LI ERP: 1101020290



SPEC NO: DSAH3825 APPROVED: WYNEC REV NO: V.1 CHECKED: Allen Liu DATE: MAY/04/2007 DRAWN: Y.L.LI PAGE: 5 OF 5 ERP: 1101020290