

# T-1 (3mm) BI-LEVEL LED INDICATOR

Yellow

Part Number: WP934GE/2YD

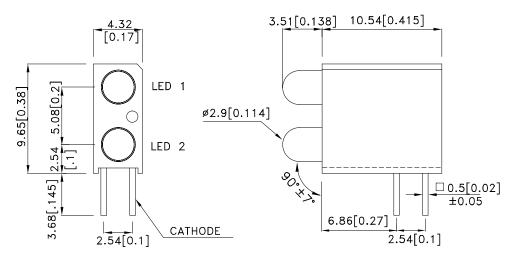
### **Features**

- PRE-TRIMMED LEADS FOR PC MOUNTING.
- I.C. COMPATIBLE.
- BLACK CASE ENHANCES CONTRAST RATIO.
- WIDE VIEWING ANGLE.
- HIGH RELIABILITY LIFE MEASURED IN YEARS.
- UL RATING: 94V-0.
- HOUSING MATERIAL: TYPE 66 NYLON.
- RoHS COMPLIANT.

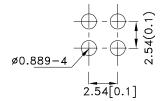
### Description

The Yellow source color devices are made with Gallium Arsenide Phosphide on Gallium Phosphide Yellow Light Emitting Diode.

### **Package Dimensions**



### RECOMMENDED PCB LAYOUT



- 1. All dimensions are in millimeters (inches).
- 2. Tolerance is  $\pm 0.25(0.01")$  unless otherwise noted.
- Lead spacing is measured where the leads emerge from the package.
   Specifications are subject to change without notice.





PAGE: 1 OF 4 SPEC NO: DSAF1883 **REV NO: V.2 DATE: MAY/19/2007** APPROVED: WYNEC **CHECKED: Allen Liu** DRAWN: Y.L.LI ERP: 1102003057

# Kingbright

### **Selection Guide**

Part No.	Dice	Lens Type	lv (mcd) [2] @ 10mA		Viewing Angle [1]
		,,	Min.	Тур.	201/2
WP934GE/2YD	Yellow (GaAsP/GaP)	YELLOW DIFFUSED	5	15	40°

### Notes:

- 1.  $\theta$ 1/2 is the angle from optical centerline where the luminous intensity is 1/2 the optical centerline value. 2. Luminous intensity/ luminous Flux: +/-15%.

# Electrical / Optical Characteristics at TA=25°C

Symbol	Parameter	Device	Тур.	Max.	Units	Test Conditions
λpeak	Peak Wavelength	Yellow	590		nm	IF=20mA
λD [1]	Dominant Wavelength	Yellow	588		nm	IF=20mA
Δλ1/2	Spectral Line Half-width	Yellow	35		nm	IF=20mA
С	Capacitance	Yellow	20		pF	VF=0V;f=1MHz
VF [2]	Forward Voltage	Yellow	2.1	2.5	V	IF=20mA
lR	Reverse Current	Yellow		10	uA	VR = 5V

- 1.Wavelength: +/-1nm.
- 2. Forward Voltage: +/-0.1V.

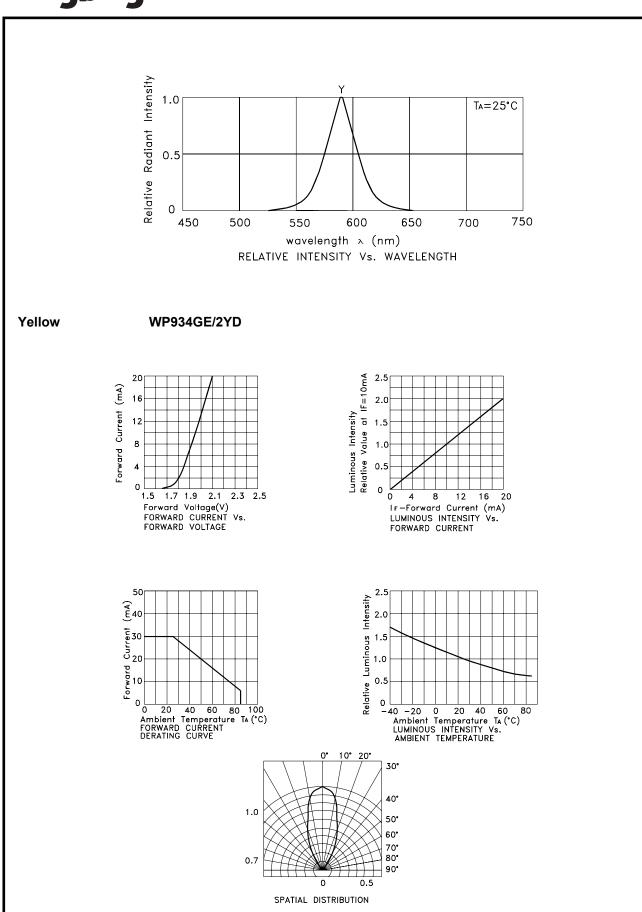
# Absolute Maximum Ratings at TA=25°C

Parameter	Yellow	Units		
Power dissipation	75	mW		
DC Forward Current	30	mA		
Peak Forward Current [1]	140	mA		
Reverse Voltage	5	V		
Operating/Storage Temperature	-40°C To +85°C			
Lead Solder Temperature [2]	260°C For 3 Seconds			
Lead Solder Temperature [3]	260°C For 5 Seconds			

- 1. 1/10 Duty Cycle, 0.1ms Pulse Width.
- 2. 2mm below package base.
   3. 5mm below package base.

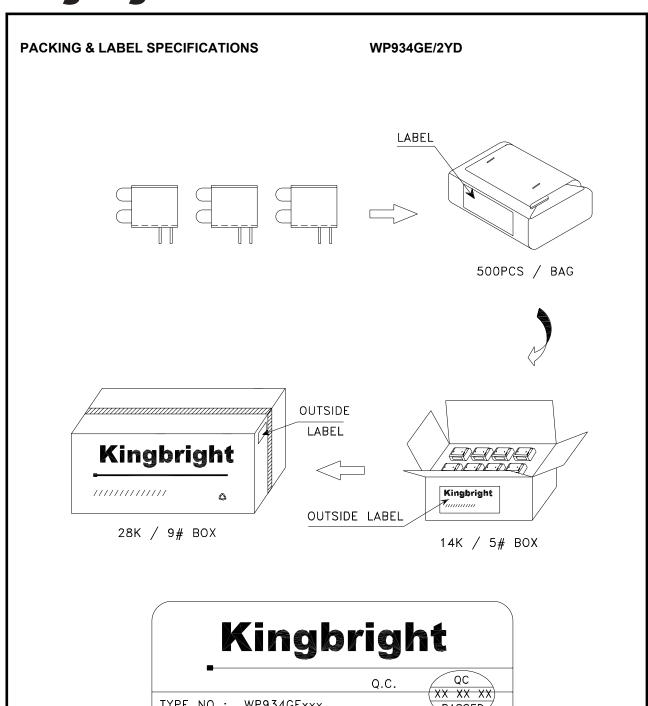
SPEC NO: DSAF1883 **REV NO: V.2** DATE: MAY/19/2007 PAGE: 2 OF 4 APPROVED: WYNEC **CHECKED: Allen Liu** DRAWN: Y.L.LI ERP: 1102003057

# Kingbright



SPEC NO: DSAF1883 REV NO: V.2 DATE: MAY/19/2007 PAGE: 3 OF 4
APPROVED: WYNEC CHECKED: Allen Liu DRAWN: Y.L.LI ERP: 1102003057

# Kingbright



# CODE: XX LOT NO: Wingbright Q.C. QC XX XX XX PASSED Q.C. QC XX XX XX PASSED ROHS Compliant

SPEC NO: DSAF1883 APPROVED: WYNEC REV NO: V.2 CHECKED: Allen Liu DATE: MAY/19/2007 DRAWN: Y.L.LI PAGE: 4 OF 4 ERP: 1102003057