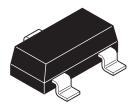
# 3.3 VOLT MINIATURE VOLTAGE REGULATOR

#### **DESCRIPTION**

The ZMR330 is a 3 terminal fixed 3.3 volt, 50mA, regulator. Internal current limiting and thermal overload protection are included thus protecting the device from some extreme operating conditions.

The circuit design offers low quiescent current of 170 $\mu$ A. Making the part suitable for low power applications.

The ZMR330 is designed with space saving in mind and the small SOT23 package is ideal where space is restricted.



SOT23

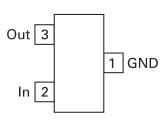
## **FEATURES**

- 3.3 volt output
- 5V to 24V input range
- 50mA output current
- 170 µA quiescent current.
- -55 to +125°C operating temperature
- SOT23 package

## **APPLICATIONS**

- Local power supply
- Automotive
- Industrial

# **PINOUT**



**TOP VIEW** 

#### **ORDERING INFORMATION**

DEVICE	PACKAGE	REEL SIZE	TAPE WIDTH	QUANTITY PER REEL
ZMR330FTA	SOT23	7"	8mm	3,000

#### **DEVICE MARKING**

• 330



## **ABSOLUTE MAXIMUM RATINGS**

Input voltage -0.6 to 24V

Output current 100mA

Operating temperature -55 to  $125^{\circ}$ C Storage temperature -65 to  $150^{\circ}$ C

Maximum junction temperature 150°C

Package power dissipation 400mW at TA = 25°C (De-rate to zero at 150°C)

The maximum power dissipation for the SOT23 package is calculated assuming that the device is mounted on a FR4 substrate measuring 15 x 15 x 0.6 mm.

Operation above the absolute maximum rating may cause device failure. Operation at the absolute maximum ratings, for extended periods, may reduce device reliability.

## **ELECTRICAL CHARACTERISTICS**

Test Conditions  $T_A$  = 25°C,  $V_{in}$ + = 7V,  $I_{out}$  = 10mA unless otherwise specified

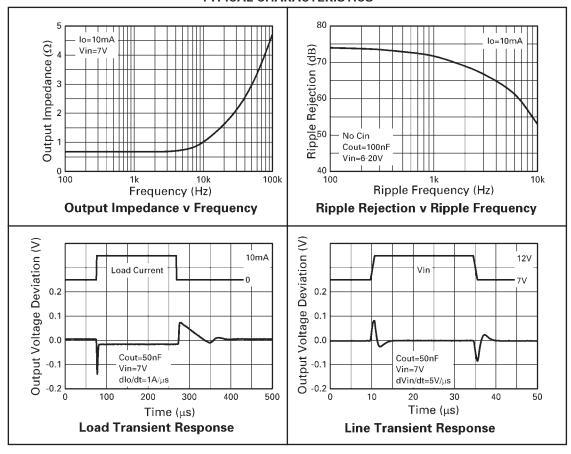
Symbol	Parameter	Conditions	Min	Тур	Max	Units
V <sub>out</sub>	Output voltage		3.217	3.3	3.383	V
		I <sub>O</sub> = 0 to 50mA.	3.148		3.393	V
		$T_j = -55 \text{ to } +125^{\circ}\text{C}$				
		V <sub>in</sub> = 5 to 24V,	3.148		3.408	V
		$T_{j} = -55 \text{ to } 125^{\circ}\text{C}$				
ΔV <sub>out</sub>	Line regulation	V <sub>in</sub> = 5 to 24V		1	10	mV
ΔV <sub>out</sub>	Load regulation	I <sub>O</sub> = 0 to 50mA		20	50	mV
		I <sub>O</sub> = 0 to 10mA		13		mV
I <sub>S</sub>	Supply current	T <sub>j</sub> = -55 to 125°C		120	170	μА
$\Delta I_{S}$	Supply current change	I <sub>O</sub> = 0 to 50mA		5	10	μА
		V <sub>in</sub> = 5 to 20V		2	10	μА
V <sub>n</sub>	Output noise voltage	F = 10Hz to 10kHz		80		μ <b>V rm</b> s
ΔV <sub>in</sub> /ΔV <sub>out</sub>	Ripple rejection	V <sub>in</sub> = 6 to 20V, f = 120Hz	55			dB
V <sub>in</sub>	Input voltage required to maintain regulation	V <sub>out</sub> = 3.217V	4.80	4.74		V

## NOTES

(1) Output capacitor of 1nF is recommended.

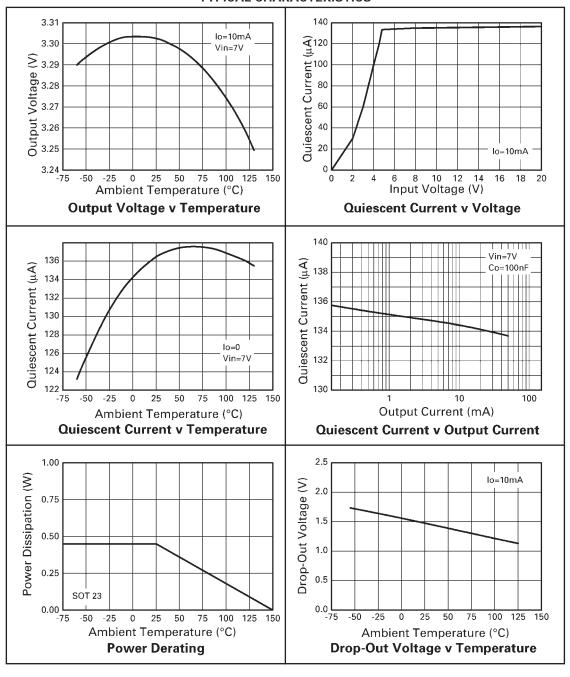


# **TYPICAL CHARACTERISTICS**





#### TYPICAL CHARACTERISTICS





NOTES:



NOTES:



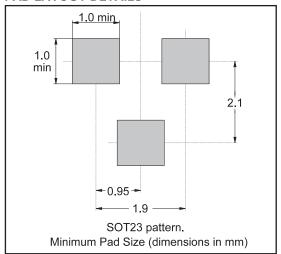
NOTES:



# **PACKAGE OUTLINE**

# 3 TEADS D

# PAD LAYOUT DETAILS



Controlling dimensions are in millimeters. Approximate conversions are given in inches

## **PACKAGE DIMENSIONS**

	Millin	neters	Inc	hes		Millimeters		Inches	
DIM	Min	Max	Min	Max	DIM	Min	Max	Max	Max
Α	2.67	3.05	0.105	0.120	Н	0.33	0.51	0.013	0.020
В	1.20	1.40	0.047	0.055	K	0.01	0.10	0.0004	0.004
С	_	1.10	_	0.043	L	2.10	2.50	0.083	0.0985
D	0.37	0.53	0.015	0.021	М	0.45	0.64	0.018	0.025
F	0.085	0.15	0.0034	0.0059	N	0.95	NOM	0.0375	NOM
G	1.90	NOM	0.075	NOM	_	-	_	-	_

#### © Zetex Semiconductors plc 2005

Europe	Americas	Asia Pacific	Corporate Headquarters		
Zetex GmbH	Zetex Inc	Zetex (Asia) Ltd	Zetex Semiconductors plc		
Streitfeldstraße 19	700 Veterans Memorial Hwy	3701-04 Metroplaza Tower 1	Zetex Technology Park		
D-81673 München	Hauppauge, NY 11788	Hing Fong Road, Kwai Fong	Chadderton, Oldham, OL9 9LL		
Germany	USA	Hong Kong	United Kingdom		
Telefon: (49) 89 45 49 49 0	Telephone: (1) 631 360 2222	Telephone: (852) 26100 611	Telephone (44) 161 622 4444		
Fax: (49) 89 45 49 49	Fax: (1) 631 360 8222	Fax: (852) 24250 494	Fax: (44) 161 622 4446		
europe.sales@zetex.com	<u>usa.sales@zetex.com</u>	asia.sales@zetex.com	hq@zetex.com		

These offices are supported by agents and distributors in major countries world-wide.

This publication is issued to provide outline information only which (unless agreed by the Company in writing) may not be used, applied or reproduced for any purpose or form part of any order or contract or be regarded as a representation relating to the products or services concerned. The Company reserves the right to alter without notice the specification, design, price or conditions of supply of any product or service.

For the latest product information, log on to www.zetex.com

