

DATA SHEET

200mWatts

SOT-323

.087(2.2)

.056(1.40)

.054(1.35)

.004(.10)MAX

Unit: inch (mm)

087(2.2) 078(2.0)

.006(.15)

.016(.40) .078(.20)

BAS116W/BAW156W/BAV170W/BAV199W

SURFACE MOUNT, LOW LEAKAGE SWITCHING DIODES

POWER

VOLTAGE 100 Volts

FEATURES

- Suface mount package ideally suited for automatic insertion.
- Very low leakage current. 2pA typical at VR=75V.
- Low capacitance. 2pF max at VR=0V, f=1MHz
- Both normal and Pb free product are available : Normal : 80~95% Sn, 5~20% Pb Pb free: 98.5% Sn above

MECHANICAL DATA

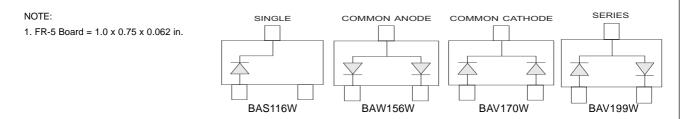
- Case: SOT-323 plastic
- Terminals: Solderable per MIL-STD-202, Method 208
- Approx weight: 0.0052 gram
- Marking: BAS116W :P1,BAW156W :P4,BAV170W :P3,BAV199W :P2

ABSOLUTE RATINGS (each diode)

		1	
PARAMETER	Sym bol	Value	Units
Reverse Voltage	VR	7 5	V
Peak Reverse Voltage	V r m	100	V
Continuous Forward Current	ΙF	0.2	А
Non-repetitive Peak Forward Surge Current at t=1.0us	IFSM	2.0	А

THERMAL CHARACTERISTICS

PARAMETER	Sym bol	Value	Units
PowerDissipation (Note 1)	Ртот	200	m W
ThermalResistance, Junction to Ambient (Note 1)	R θ_{JA}	625	°C/W
Junction Temperature	T_J	-55 to 150	° C
Storage Tem perature	Tstg	-55 to 150	°C





ELECTRICAL CHARACTERISTICS (each diode) (TA=25°C, unless otherwise noted)

PARAMETER	Sym bol	Test C ond ition	MIN.	TYP.	MAX.	Units
Reverse Breakdown Voltage	V (BR)	IR = 100 uA	75			V
Reverse Current	IR	V _R =75 V V _R =75 V,T _J =150 °C		0.002 8.0	5 8 0	nA
Forward Voltage	VF	IF = 1 m A IF = 1 0 m A IF = 5 0 m A IF = 1 5 0 m A			0.9 1.0 1.1 1.25	V
Total C apacitance	Ст	V R = 0 V , f= 1 M H z			2.0	pF
Reverse Recovery Time	Trr	${\rm I\!F}={\rm I\!R}=10{\rm m}{\rm A}$, R ${\rm _L}=100\Omega$			3.0	us

CHARACTERISTIC CURVES (each diode)

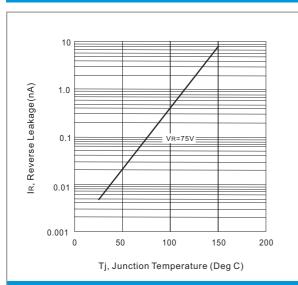
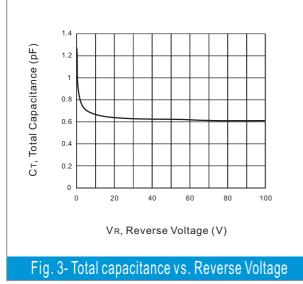


Fig. 1-Reverse Leakage vs. Junction Temperature



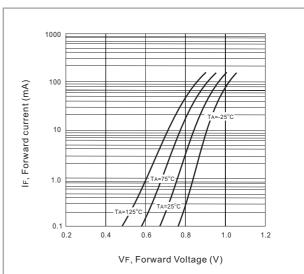
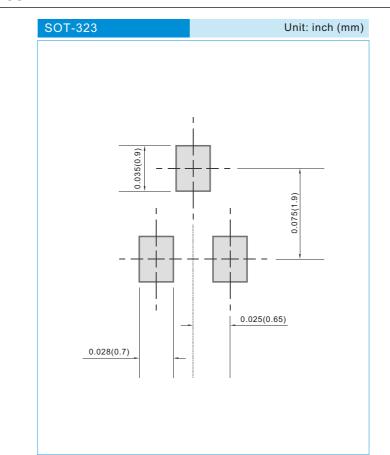


Fig. 2-Forward Current vs. Forward Voltage

1







ORDER INFORMATION

· Packing information

T/R - 12K per 13" plastic Reel

T/R - 3.0K per 7" plastic Reel

LEGAL STATEMENT

IMPORTANT NOTICE

This information is intended to unambiguously characterize the product in order to facilitate the customer's evaluation of the device in the application. The information will help the customer's technical experts determine that the device is compatible and interchangeable with similar devices made by other vendors. The information in this data sheet is believed to be reliable and accurate. The specifications and information herein are subject to change without notice. New products and improvements in products and product characterization are constantly in process. Therefore, the factory should be consulted for the most recent information and for any special characteristics not described or specified.

Copyright Pan Jit International Inc. 2003

All rights reserved. Reproduction in whole or in part is prohibited without the prior written consent of the copyright owner.

The information presented in this document does not form part of any quotation or contract. The information presented is believed to be accurate and reliable, and may change without notice in advance. No liability will be accepted by the publisher for any consequence of use.Publication thereof does not convey nor imply any license under patent or other industrial or intellectual property rights.