MSK B250/220-1,5



Bridge Rectifiers

MSK B250/220-1,5

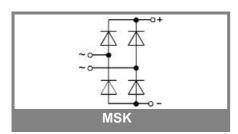
Features

- Plastic case with screw terminals
- High blocking voltage

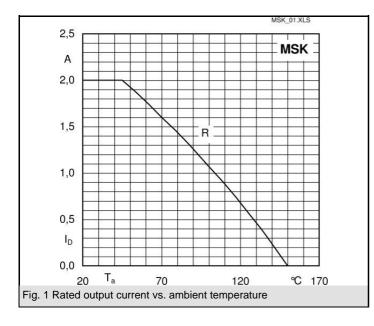
Typical Applications

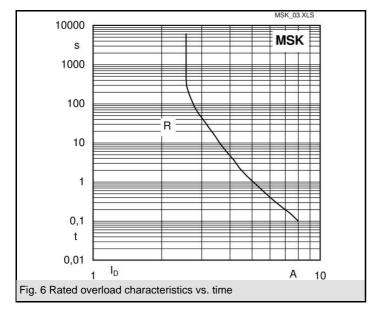
- Internal power supplies for electronic equipment
- DC power supplies
- Control equipment
- Recommended snubber network: RC: 10 nF, 20...50 Ω (P _R = 1 W)
- 1) Freely suspended or mounted on an insulator
- Mounted on a painted metal sheet of min.
 250 x 250 x 1 mm

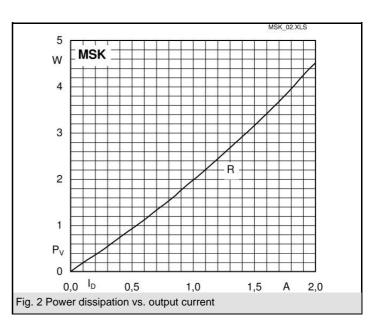
V _{RSM} , V _{RR} V	M V _{VRMS} V	I _D = 2 A (T _a = 45 Types	ο°C) C _{max} μF	R _{min} Ω
800	250	MSK B250/220-	1,5	
Symbol	Conditions		Values	Units
l _D	$T_a = 45 \text{ °C}$, isolate	d ¹⁾	2	A
D	T _a = 45 °C, chassis		2	А
I _{DCL}	T _a = °C,			А
DOL	T _a = °C,			А
	T _a = °C,			А
I _{FSM}	T _{vi} = 25 °C, 10 ms		58	А
1.011	T _{vi} = 150 °C, 10 m	s	50	А
i²t	T _{vi} = 25 °C, 8,3	10 ms	17	A²s
	T _{vj} = 150 °C, 8,3	. 10 ms	12,5	A²s
V _F	T _{vi} = 25°C, I _F = 10	A	max. 1,65	V
V _(TO)	T _{vj} = 150°C		max. 0,85	V
r _T	T _{vj} = 150°C		max. 100	mΩ
I _{RD}	$T_{vj} = 25^{\circ}C, V_{RD} = V_{I}$	RRM	5	μA
	$T_{vj} = °C, V_{RD} = V_{RRI}$	$M \ge N$		μA
I _{RD}	$T_{vj} = 150^{\circ}C, V_{RD} = 10^{\circ}C$		0,6	mA
	$T_{vj} = °C, V_{RD} = V_{RRI}$	$_{M} \ge V$		mA
t _{rr}	$T_{vj} = 25^{\circ}C$			μs
f _G			2000	Hz
R _{th(j-a)}			23	K/W
				K/W
T _{vj}			- 40 + 150	°C
T _{stg}			- 55 + 150	°C
V _{isol}				V~
M _s				Nm
M _t				Nm
a່				m/s²
w			25	g
Fu			2	А
Case			G 7	

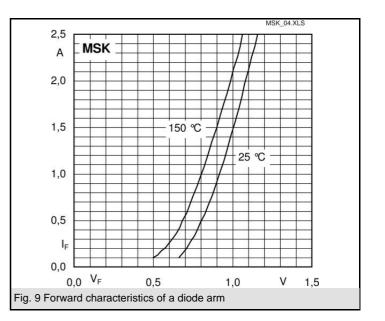


MSK B250/220-1,5

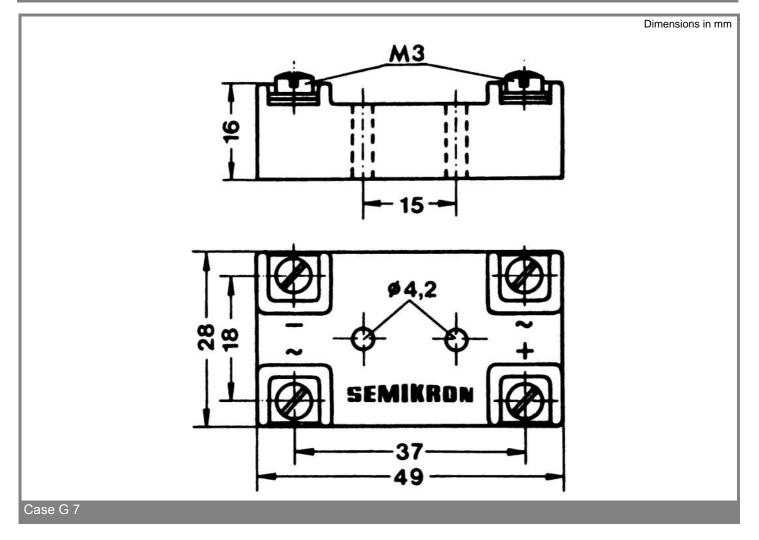








MSK B250/220-1,5



This technical information specifies semiconductor devices but promises no characteristics. No warranty or guarantee expressed or implied is made regarding delivery, performance or suitability.