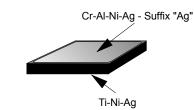


# SB039C025-0.5-W-Ag Schottky cr Barrier Diode Wafer 39 Mils, 25 Volt, 0.5 Amp, 0.34V<sub>F</sub>

# **Data Sheet**

## **Features**

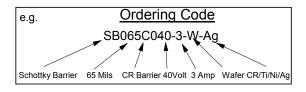
Oxide Passivated Junction Very Low Forward Voltage 125 ° C Junction Operating Low Reverse Leakage Supplied as Wafers Chromium Barrier >1000V ESD (MM)





Electrical Characteristics @ 25°C	Symbol	Unit	SB039C025-0.5-W-Ag (See ordering code below)
Maximum Repetitive Reverse Voltage (2)	$V_{RRM}$	Volt	25
Maximum Forward Voltage @ I <sub>F</sub> = 0.5A (1)(2)	V <sub>F</sub>	Volt	0.34
Typical Average Forward Rectified Current (2)	I <sub>F(AV)</sub>	Amp	0.5
Reverse Leakage Current @ V <sub>R</sub> = 25V (2)	I <sub>R(1)</sub>	μA	500
Reverse Leakage Current @ V <sub>R</sub> = 25V, 125°C (2)	I <sub>R(2)</sub>	mA	15
ESD Machine Model (MM)	V <sub>ESD(mm)</sub>	Volt	>1000
Junction Operating Temperature Range (2)	TJ	°C	-45 to +125
Storage Temperature Range (2)	T <sub>SG</sub>	°C	-45 to +125

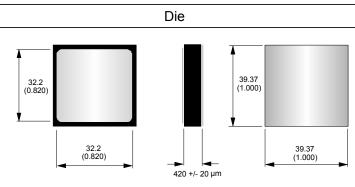
- (1) Pulse Width tp = < 300µS, Duty Cycle <2%
- (2) The characteristics above assume the die are assembled in industry standard packages using appropriate attach methods.



## **Mechanical Dimensions**

Wafer

- Wafer Diameter 100 mm (4")
- Wafer Thickness 420 +/- 20
- Top (Anode) CR/Ti/Ni/Ag (Suffix "Ag")
- Bottom (cathode) Ti/Ni/Ag
- Scribe line Width 80 μM



Third Angle Protection

Dimensions in mils (mm)

The information in this datasheet does not form part of any contract, quotation guarantee, warranty or representation, it has been produced in good faith and is believed to be accurate and may be changed without notice at anytime. Liability will not be accepted by Transys Electronics LTD for any consequences whatsoever in its use. This publication does not convey nor imply any license under patent or other intellectualifioutstrial property rights. The products within this specification are not designed for use in any life support apparatus whatsoever where malfunction can be reasonably expected to cause personal injury or death. Customers using these products in the aforementioned applications do so at their own risk and agree to fully indemnify Transys Electronics LTD for any damager legal fees either direct, incidental or consequential from this improper use or sale.



### Transys Electronics LTD

Email: sales@transyselectronics.com Website: www.transyselectronics.com

Tel: + 44 (0) 121 776 6321 Fax: + 44 (0) 121 776 6997

Page 1 of 1

SCD0966-1