


Wide Temperature Range, Miniature Type Permissible Abnormal Voltage series



- Improved safety feature for abnormally excessive voltage.
- High ripple current product.
- Adapted to the RoHS directive (2002/95/EC).

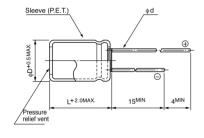




### ■Specifications

Item	Performance Characteristics							
Category Temperature Range	-40 ~ +105°C							
Rated Voltage Range	200V							
Rated Capacitance Range	33 ~ 330μF							
Capacitance Tolerance	±20% at 120Hz, 20°C							
Leakage Current	After 1 minute's application of rated voltage, leakage current is 0.04CV+100 (μA) or less.							
tan δ								
	Rated voltage (V)		200	Measurem	Measurement frequency : 120Hz			
Stability at Low Temperature	Impedance ratio ZT / Z20 (MAX.)	Z-25°C / Z+20°C	3					
	impedance ratio 21 / 220 (MAX.)	Z-40°C / Z+20°C	6					
	After an application of D.C. bias voltage plus the rated ripple					Within ±20% of initial value		
Endurance	current for 2000 hours at 105°C the peak voltage shall not exceed the rated D.C. voltage, capacitors meet the characteristic requirements listed at right.			tan δ		200% or less of initial specified value		
				Leakage current		Initial specified value or less		
Shelf Life	After leaving capacitors under no load at 105°C for 1000 hours, they meet the specified value for endurance characteristics listed above.							
Safety Performance	The pressure relief vent will operate in normal conditions, with no dangerous conditions such as flames, ignitions or dispersion of pieces of the capacitor and / or case.							
			Test conditions					
	voltage (V)		Limited DC current			Test Voltage		
	200	4A (5A :	330µF)		300VDC and 375VDC			
Marking	Printed with white color letter on dark brown sleeve.							

### ■Radial Lead Type



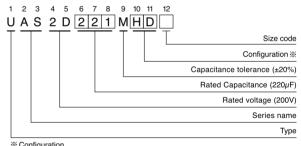


(mm)							
φD	10	12.5	16	18			
Р	5.0	5.0	7.5	7.5			
φd	0.6	0.6**	0.8	0.8			

 Please refer to page 21 about the end seal configulation.

※ In case L>25 for φ12.5 (D) case sizes, lead diameter φ0.8 (d) will be applied.

# Type numbering system (Example : $200V\ 220\mu F$ )



※ Configuration						
φD	Pb-free leadwire Pb-free PET sleeve					
10	PD					
12.5 ~ 18	HD					

## **■**Dimensions

	V	200 (2D)							
Cap.(μF) Code φD		<b>ф10</b>		ф12.5		φ16		φ18	
33	330	10×20	160				l I	Case size $\phi$ D × L (mm)	Rated ripple
47	470	10×25	195	▲12.5×20	195		l I		l
56	560		1	12.5 × 20	210				
68	680		ļ	12.5 × 25	320		l		1
82	820		1	12.5 × 25	360				
100	101			12.5 × 31.5	430	<b>▲</b> 16 × 20	430		!
150	151		1			16×25	460	▲ 18×20	460
180	181		1			16×31.5	600	▲ 18×25	600
220	221		1					18×31.5	710
270	271		1				l I	18 × 35.5	890
330	331		1				l	18×40	910

Rated Ripple (mArms) at 105°C 120Hz

▲: In this case, ⑤ will be put at 12th digit of type numbering system.

### Frequency coefficient of rated ripple current

		• • • • • • • • • • • • • • • • • • • •						
Frequency	50, 60Hz	120Hz	300Hz	1kHz	10kHz ~			
Coefficient	0.80	1.00	1.25	1.40	1.60			

Please refer to page 21, 22, 23 about the formed or taped product spec. Please refer to page 3 for the minimum order quantity.