Variable output DC/DC converter

0 to 19V/300mA output type

Absolute Maximum Ratings

Parameter	Symbol	Limits	Unit
Motor driving supply voltage	VMIN	25	V
CTL input voltage	Vctl	0.3 to 5.5	V
Maximum output current	lopeak	300	mA
Operating temperature range	Topr	-20 to +80	°C
Storage temperature range	Tstg	-30 to +85	°C
Maximum surface temperature	Tcmax	100	°C

Recommended Action Conditions

Parameter	Symbol	Min.	Тур.	Max.	Unit	Conditions
Motor driving supply voltage	VMIN	19.0	20.0	21.0	V	lo=300mA
CTL input voltage	Vctl	0	-	5.0	V	
CTL input frequency	fctl	1	50	100	kHz	

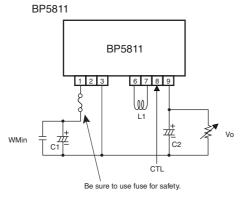
Electrical Characteristics

Unless otherwise specified VMIN=20V, Io=300mA, VCTI =5.0V, Ta=25°C

Unless otherwise specified, VMIN=20V, 10=300mA. VCTL=5.0V, 1a=25°C						
Parameter	Symbol	Min.	Тур.	Max.	Unit	Conditions
		18.0	19.0	20.0	V	
Output voltage	Vo	14.3	15.1	15.9	V	Vcti=4.0V lo=240mA
		6.76	7.35	7.94	V	Vctl=2.0V lo=120mA
Output current	lo	1	-	300	mA	*1
Output ripple	VP	ı	0.05	0.15	Vp-p	*2
Power conversion efficiency	η	88	93	-	%	

- *1 Maximum output current is charged due to the output voltage or the ambient temperature.
 *2 An output ripple voltage is charged due to smooth capacitor,measurement environment, pattern layout.

Application circuit



External components setting

FUSE: Fuse C1: Capacitor for input voltage smoothing

C2: Capacitor for Output voltage smoothing

L1: Power inductor

Please make sure to use quick acting (2.3A)

 $470\mu F/50V$ Low impedance

Recommended part : PM series (Nichicon)

470μF/50V Low impedance

Recommended part : PM series (Nichicon)

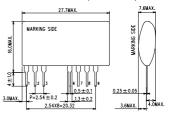
 $47\mu H$, Rated current 1.2A or higher

Recommended part : TSL0808-470K1R2 (TDK)


Description terminal

•		
Pin No.	Function	
1	Input terminal	
2	N.C.	
3	GND	
4	Skip	
5	Skip	
6	Coil connection terminal	
7	Coil connection terminal	
8	Control terminal	
9	Output voltage	

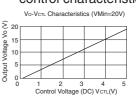
Dimensions (Unit : mm)

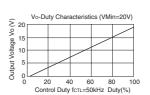


Derating Curve

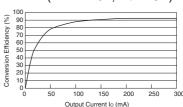


Output voltage control characteristic (Ta=25°C)





Conversion efficiency (VMin=20V, VcTL=5V)



Power Module Usage Precautions

Safety Precautions

- 1) The products are designed and manufactured for use in ordinary electronic equipment (i.e. AV/OA/ telecommunication/amusement equipment, home appliances). Please consult with the Company's (ROHM) sales staff if intended for use in devices requiring high reliability (e.g. medical/transport/ aircraft/spacecraft equipment, nuclear power/fuel controllers, automotive/safety devices) and whose malfunction may result in injury or death. In this case, failsafe measures must be taken, including the following:
 - [a] Installation of protection circuits in order to improve system safety
 - [b] Incorporation of redundant circuits in the case of single-circuit failure
- 2) The products are designed for use under normal conditions. Application in special environments can cause a deterioration in product performance. Therefore, verification and confirmation of product performance, prior to use, is recommended. The following environments are considered to be 'special':
 - [a] Outdoors, exposed to direct sunlight or dust
 - [b] In contact with liquids, such as water, oils, chemicals, or organic solvents
 - [c] In areas where exposure to the sea air or corrosive gases (i.e. Cl₂, H₂S, NH₃, SO₂, NO₂) can occur
 - [d] In places where the products may be in contact with static electricity or electromagnetic waves
 - [e] In proximity to heat-producing items, plastic cords, or flammable materials
 - [f] In contact with sealing or coating products, such as resin
 - [g] In contact with unclean solder or exposed to water or water-soluble cleaning agents used after soldering
 - [h] In areas where dew condensation occurs
- 3) The products are not designed to be radiation resistant
- 4) The Company is not responsible for any problems resulting from use of the products under conditions not recommended herein.
- 5) The Company should be notified of any product safety issues. Moreover, product safety issues should be periodically monitored by the customer.

Application Notes /

- A sufficient margin must be allowed if changes are made to the peripheral circuit due to variations in the
 inherent tolerances of the external components as well as transient and static characteristics. In addition,
 please be aware that the Company has not conducted investigations on whether or not particular changes
 in the example application circuits would result in patent infringement.
- 2) The application examples, their constants, and other types of information contained herein are applicable only when the products are used in accordance with standard methods.
 - Therefore, if mass production is intended, sufficient consideration to external conditions must be made.

Notes Regarding Industrial Property /

- 1) The specifications included herein contain information related to the Company's industrial property. Their use other than pertaining to the relevant products is forbidden. Duplication and/or disclosure to a third party without express written permission is strictly prohibited.
- 2) Product information and data, including application examples, contained in the specifications are for reference purposes only; the Company does not guarantee the industrial/intellectual property rights or any other rights of a third party. Accordingly, the Company shall not bear responsibility for:
 - [a] Infringement of the intellectual property rights of a third party
 - [b] Problems arising from the use of the products listed herein
- 3) The Company prohibits the purchaser from exercising or using the intellectual/industrial property rights or any rights belonging to or are controlled by the Company, other than the right to use, sell, or dispose of the products.

Notes

- No technical content pages of this document may be reproduced in any form or transmitted by any
 means without prior permission of ROHM CO.,LTD.
- The contents described herein are subject to change without notice. The specifications for the product described in this document are for reference only. Upon actual use, therefore, please request that specifications to be separately delivered.
- Application circuit diagrams and circuit constants contained herein are shown as examples of standard
 use and operation. Please pay careful attention to the peripheral conditions when designing circuits
 and deciding upon circuit constants in the set.
- Any data, including, but not limited to application circuit diagrams information, described herein are intended only as illustrations of such devices and not as the specifications for such devices. ROHM CO.,LTD. disclaims any warranty that any use of such devices shall be free from infringement of any third party's intellectual property rights or other proprietary rights, and further, assumes no liability of whatsoever nature in the event of any such infringement, or arising from or connected with or related to the use of such devices.
- Upon the sale of any such devices, other than for buyer's right to use such devices itself, resell or
 otherwise dispose of the same, no express or implied right or license to practice or commercially
 exploit any intellectual property rights or other proprietary rights owned or controlled by
- ROHM CO., LTD. is granted to any such buyer.
- Products listed in this document are no antiradiation design.

The products listed in this document are designed to be used with ordinary electronic equipment or devices (such as audio visual equipment, office-automation equipment, communications devices, electrical appliances and electronic toys).

Should you intend to use these products with equipment or devices which require an extremely high level of reliability and the malfunction of with would directly endanger human life (such as medical instruments, transportation equipment, aerospace machinery, nuclear-reactor controllers, fuel controllers and other safety devices), please be sure to consult with our sales representative in advance.

About Export Control Order in Japan

Products described herein are the objects of controlled goods in Annex 1 (Item 16) of Export Trade Control Order in Japan.

In case of export from Japan, please confirm if it applies to "objective" criteria or an "informed" (by MITI clause) on the basis of "catch all controls for Non-Proliferation of Weapons of Mass Destruction.

