EVERLIGHT EVERLIGHT ELECTRONICS CO.,LTD.

Technical Data Sheet

Infrared Remote-control Receiver Module

Features :

- Photo detector and preamplifier in one package
- Internal filter for PCM frequency
- Improved shielding against electrical field disturbance
- TTL and CMOS compatibility
- Output active low
- Low power consumption
- Improved immunity against ambient light
- Suitable burst length ≥ 10 cycles/burst
- Pb free
- •The product itself will remain within RoHS compliant version.
- Improve 30 degree transmission distance.

Descriptions

• The device is a miniature type infrared remote control system receiver which has been developed and designed by utilizing the most updated IC technology. The PIN diode and preamplifier are assembled on lead frame, the epoxy package is designed as an IR filter. The demodulated output signal can directly be decoded by a microprocessor.

Applications

- Light detecting portion of remote control
- AV instruments such as Audio, TV, VCR, CD, MD, etc.
- Home appliances such as Air-conditioner, Fan, etc.
- The other equipments with wireless remote control.
- CATV set top boxes
- Multi-media Equipment

PART	MATERIAL	COLOR
Chip	Silicon	Black
Compound	Ероху	Black

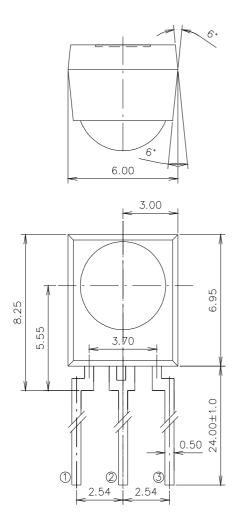
Everlight Electronics Co., Ltd. Device No : SZDMO-026-074 http:\\www.everlight.com Prepared date : 10-Apr-2007



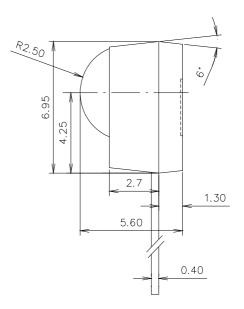
IRM-26xx-E SERIES



Package Dimensions









IRM-26xx-E SERIES

Notes: 1.All dimensions are in millimeters.

2.Tolerances unless dimensions ±0.3mm.

Available Types For Different Carrier Frequencies

Туре	Carrier Frequencies (Typ)
IRM-2633-E	33 kHz
IRM-2636-E	36 kHz
IRM-2638-E	38 kHz
IRM-2640-E	40 kHz
IRM-2656-E	56 kHz

Everlight Electronics Co., Ltd. Device No : SZDMO-026-074 http:\\www.everlight.com Prepared date : 10-Apr-2007 Rev 1 Page: 2 of 10 Prepared by : Zhang Meijuan EVERLIGHT ELECTRONICS CO., LTD.

IRM-26xx-E SERIES

Absolute Maximum Ratings (Ta=25°C)

ÆRLIGH

Parameter	Symbol	Rating	Unit	Notice
Supply Voltage	Vcc	0~6	V	
Operating Temperature	Topr	-25 ~ +80	°C	
Storage Temperature	Tstg	-40 ~ +85	°C	
Soldering Temperature	Tsol	260	°C	4mm from mold body less than 10

Recommended Operating Condition

Supply Voltage Rating: Vcc 4.5V to 5.5V

Electro-Optical Characteristics (Ta=25°C, and Vcc=5.0V)

Parameter	Symbol	MIN.	TYP.	MAX.	Unit	Condition	
Consumption Current	Icc		1.2		mA	No signal input	
Peak Wavelength	λp		940		nm		
Reception Distance	L ₀	14			m		
	L ₄₅	6			111		
Half Angle(Horizontal)	Θ_h		45		deg	At the ray axis *1	
Half Angle(Vertical)	Θ_{v}		45		deg		
High Level Pulse Width	$T_{\rm H}$	400		800	μ s	At the ray axis *2	
Low Level Pulse Width	T_L	400		800	μ s		
High Level Output Voltage	V_{H}	4.5			V		
Low Level Output Voltage	V_L		0.2	0.5	V		

*1:The ray receiving surface at a vertex and relation to the ray axis in the range of $\theta = 0^{\circ}$ and $\theta = 45^{\circ}$. *2:A range from 30cm to the arrival distance. Average value of 50 pulses.

http://www.everlight.com Prepared date : 10-Apr-2007

Test Method:

The specified electro-optical characteristics is satisfied under the following Conditions at the controllable distance.

^①Measurement place

ERLIGH

A place that is nothing of extreme light reflected in the room.

©External light

Project the light of ordinary white fluorescent lamps which are not high

Frequency lamps and must be less then 10 Lux at the module surface.

 $(Ee \leq 10Lux)$

③Standard transmitter

A transmitter whose output is so adjusted as to **Vo=400mVp-p** and the output Wave form shown in Fig.-1.According to the measurement method shown in Fig.-2 the standard transmitter is specified.

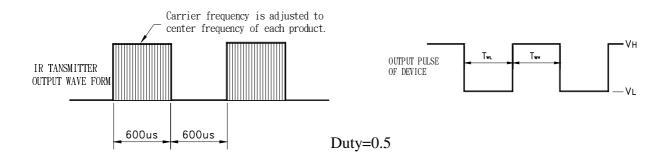
However, the infrared photodiode to be used for the transmitter should be $\lambda p=940nm, \Delta \lambda = 50nm$. Also, photodiode is used of PD438B(Vr=5V).

Measuring system

According to the measuring system shown in Fig.-3

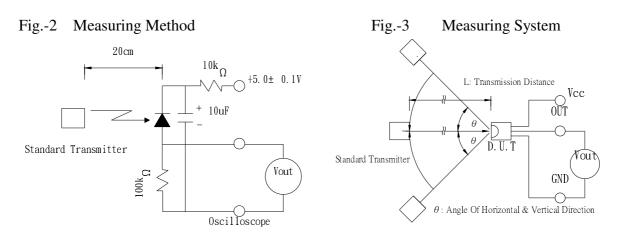
Fig.-1 Transmitter Wave Form

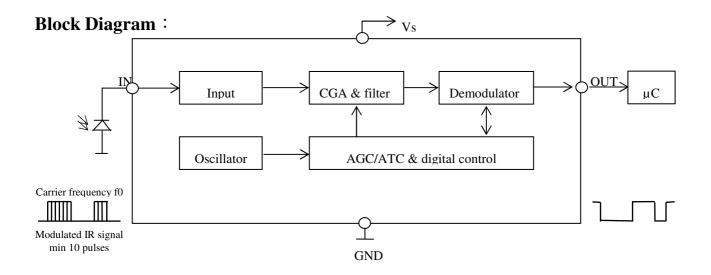
D.U.T output Pulse



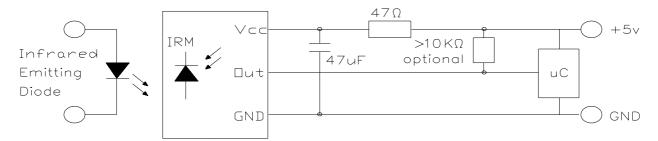
http://www.everlight.com Prepared date : 10-Apr-2007







Application Circuit :



RC Filter should be connected closely between Vcc pin and GND pin.

Everlight Electronics Co., Ltd. Device No : SZDMO-026-074 http://www.everlight.com Prepared date : 10-Apr-2007 Rev 1 Page: 5 of 10 Prepared by : Zhang Meijuan

Typical Electro-Optical Characteristics Curves

Fig.-4 Relative Spectral Sensitivity vs.

Wavelength

Fig.-5 Relative Transmission Distance vs. Direction

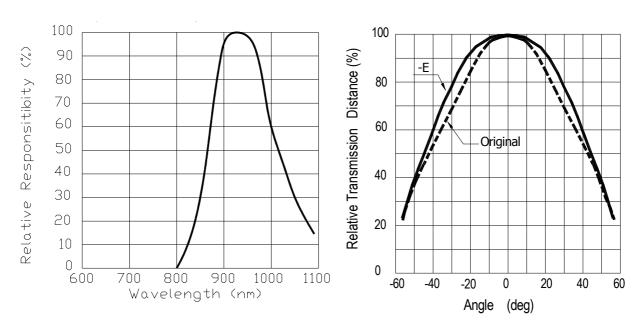
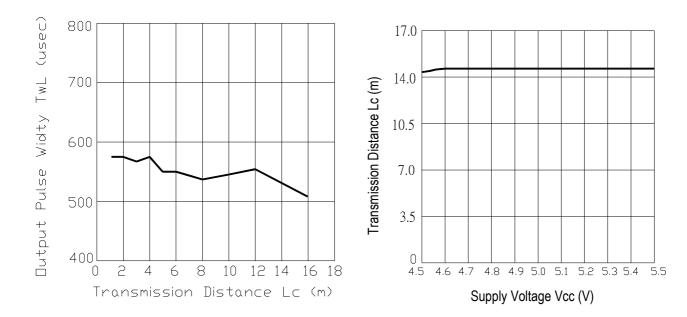


Fig.-6 Output Pulse Length vs. Arrival Distance Fig.-7 Arrival Distance vs. Supply Voltage



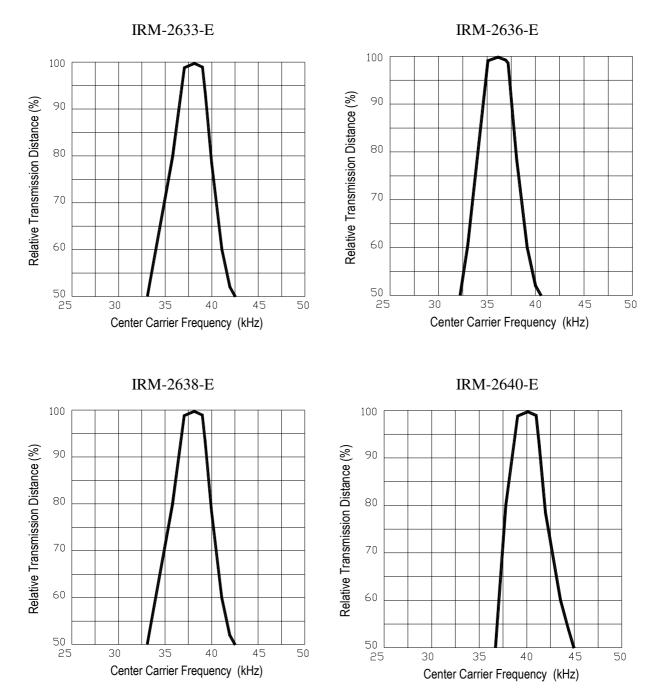
Everlight Electronics Co., Ltd. Device No: SZDMO-026-074 http://www.everlight.com Prepared date : 10-Apr-2007 Rev 1 Page: 6 of 10 Prepared by : Zhang Meijuan EVERLIGHT ELECTRONICS CO.,LTD.

IRM-26xx-E SERIES

Typical Electro-Optical Characteristics Curves

EVERLIGHT

Fig.-8 Relative Transmission Distance vs. Center Carrier Frequency



Everlight Electronics Co., Ltd. Device No : SZDMO-026-074 http://www.everlight.com Prepared date : 10-Apr-2007 Rev 1 Page: 7 of 10 Prepared by : Zhang Meijuan EVERLIGHT ELECTRONICS CO.,LTD.

IRM-26xx-E SERIES

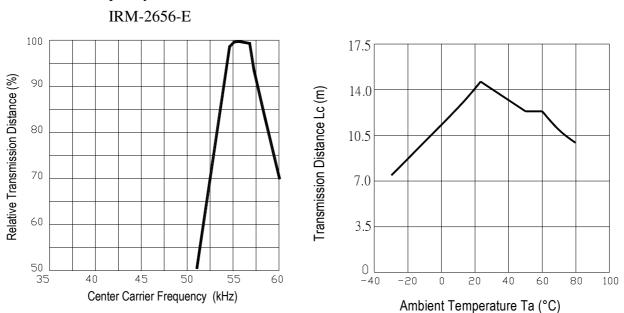


Fig.-8 Relative Transmission Distance vs. Center Fig.-9 Arrival Distance vs. Ambient Temperature Carrier Frequency

Everlight Electronics Co., Ltd. Device No : SZDMO-026-074

EVERLIGHT

http://www.everlight.com Prepared date : 10-Apr-2007 Rev 1 Page: 8 of 10 Prepared by : Zhang Meijuan



Reliability Test Item And Condition

The reliability of products shall be satisfied with items listed below. Confidence level : 90%

LTPD: 10%

Test Items	Test Conditions	Failure Judgement Criteria	<u>Samples(n)</u> Defective(c)
Temperature cycle	1 cycle $-40^{\circ}C \iff +100^{\circ}C$ (15min)(5min)(15min) 300 cycle test		n=22,c=0
High temperature test	Temp: +100°C Vcc:6V 1000hrs	$\begin{array}{r} L0 \leq L \times 0.8 \\ L45 \leq L \times 0.8 \end{array}$	n=22,c=0
Low temperature storage	Temp: -40°C 1000hrs	L: Lower s	n=22,c=0
High temperature High humidity	Ta: 85℃,RH:85% 1000hrs	pecification limit	n=22,c=0
Solder heat	Temp: 260±5°C 10sec 4mm From the bottom of the package.		n=22,c=0


http://www.everlight.com Prepared date : 10-Apr-2007 Rev 1 Page: 9 of 10 Prepared by : Zhang Meijuan



Packing Quantity Specification

- 1.1500PCS/1Box
- 2. 10Boxes/1Carton

Label Form Specification



CPN: Customer's Production Number P/N : Production Number QTY: Packing Quantity CAT: Ranks HUE: Peak Wavelength REF: Reference LOT No: Lot Number MADE IN TAIWAN: Production Place

Notes

- 1. Above specification may be changed without notice. EVERLIGHT will reserve authority on material change for above specification.
- 2. When using this product, please observe the absolute maximum ratings and the instructions for using outlined in these specification sheets. EVERLIGHT assumes no responsibility for any damage resulting from use of the product which does not comply with the absolute maximum ratings and the instructions included in these specification sheets.
- 3. These specification sheets include materials protected under copyright of EVERLIGHT corporation. Please don't reproduce or cause anyone to reproduce them without EVERLIGHT's consent.

EVERLIGHT ELECTRONICS CO., LTD. Office: No 25, Lane 76, Sec 3, Chung Yang Rd, Tucheng, Taipei 236, Taiwan, R.O.C *Tel:* 886-2-2267-2000, 2267-9936 *Fax:* 886-2267-6244, 2267-6189, 2267-6306 *http:\\www.everlight.com*

Everlight Electronics Co., Ltd. Device No : SZDMO-026-074 http://www.everlight.com Prepared date : 10-Apr-2007 Rev 1 Page: 10 of 10 Prepared by : Zhang Meijuan