

Technical Data Sheet

Mini TOP LEDs (Reverse Gull Wing)

65-21SYGC/S530-XX/TR10-1

Features

- White SMT package.
- Optical indicator.
- Wide viewing angle.
- Soldering methods: reflow soldering
- Available on tape and reel
- Pb-free
- The product itself will remain within RoHS compliant version.



• The 65-21 series is available in soft orange, green, blue, and yellow. Due to the package design, the LED has wide viewing angle and optimized light coupling by inter reflector. This feature makes the ideal for light pipe application.



- Optical indicators.
- Coupling into light guides.
- Backlighting (LCD, cellular phones, switches, keys, displays, illuminated advertising, general lighting).
- Coupling into light guides; Interior automotive lighting (e.g. dashboard backlighting, etc.).



	Lens Color	
Material Emitted Color		
AlGaInP	Brilliant Yellow Green	Water Clear

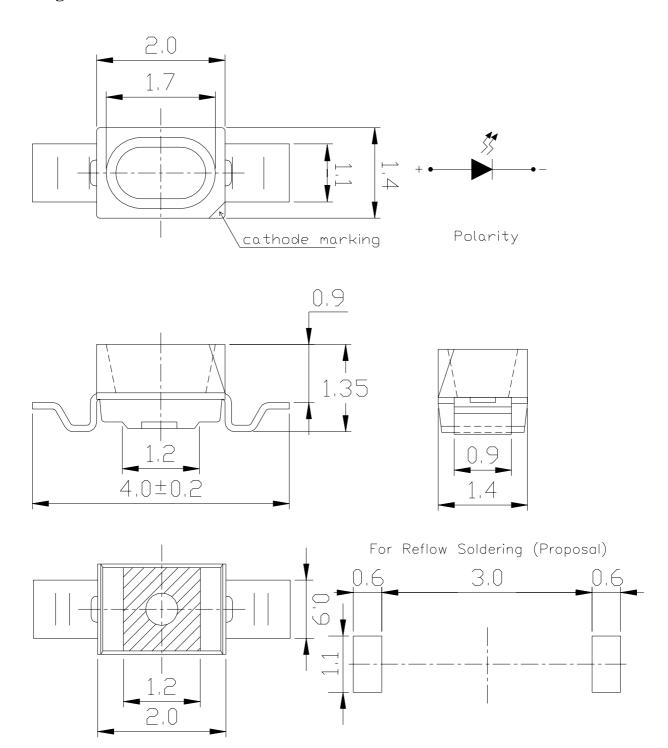


Rev. 2 Everlight Electronics Co., Ltd. http://www.everlight.com Device No.: DSE-651-019

Prepared date:21-Sep-2005 Prepared by: Forrest Chen

Page: 1 of 9

Package Outline Dimensions



Notes: All dimensions are in millimeters.

Tolerances unspecified are ±0.1mm.

Everlight Electronics Co., Ltd.

Device No.: DSE-651-019

http://www.everlight.com

Prepared date:21-Sep-2005

Rev. 2

Page: 2 of 9

Prepared by: Forrest Chen



EVERLIGHT ELECTRONICS CO.,LTD.

65-21SYGC/S530-XX/TR10-1

Absolute Maximum Ratings (Ta=25°C)

Parameter	Symbol	Rating	Unit	
Reverse Voltage	V_R	5	V	
Forward Current	${ m I}_{ m F}$	25	mA	
Operating Temperature	Topr	- 40 ∼ +85	$^{\circ}\!\mathbb{C}$	
Storage Temperature	Tstg	- 40 ∼ +90	$^{\circ}\!\mathbb{C}$	
Electrostatic Discharge(HBM)	ESD	2000	V	
Power Dissipation	Pd	60	mW	
Peak Forward Current (Duty 1/10 @1KHz)	IFP	60	mA	
Soldering Temperature	Tsol	Reflow Soldering : 260 °C for 10 sec. Hand Soldering : 350 °C for 3 sec.		

Electro-Optical Characteristics (Ta=25°C)

Parameter	Symbol	*Chip Rank	Min.	Тур.	Max.	Unit	Condition	
Luminous Intensity	Iv	E2	14.5	20				
		E3	32	46		1	T 20 A	
		E4	40	60		mcd	IF=20mA	
		E5	50	75				
Viewing Angle	2 \theta 1/2			120		deg	I _F =20mA	
Peak Wavelength	λр			575		nm	$I_F=20mA$	
Dominant Wavelength	λd			573		nm	$I_F=20mA$	
Spectrum Radiation Bandwidth	Δλ			20		nm	I _F =20mA	
Forward Voltage	VF			2.0	2.4	V	I _F =20mA	
Reverse Current	Ir				10	μ A	$V_R=5V$	

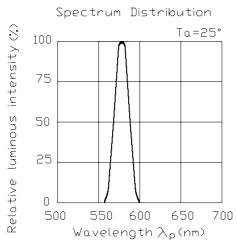
*65-21SYGC/S530-XX/TR10-1

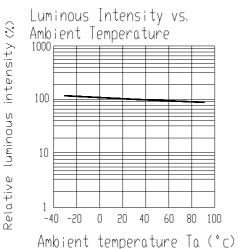


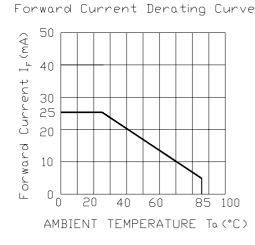
Everlight Electronics Co., Ltd. http://www.everlight.com Rev. 2 Page: 3 of 9

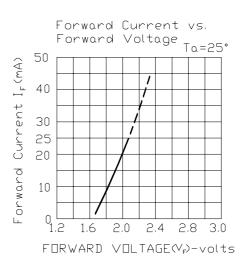
Device No.: DSE-651-019 Prepared date:21-Sep-2005 Prepared by: Forrest Chen

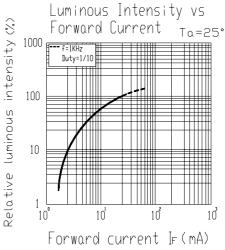
Typical Electro-Optical Characteristics Curves

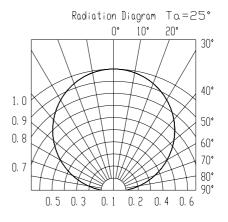












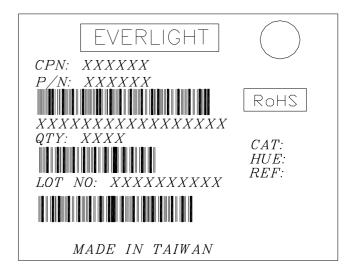
Device No.: DSE-651-019

Label explanation

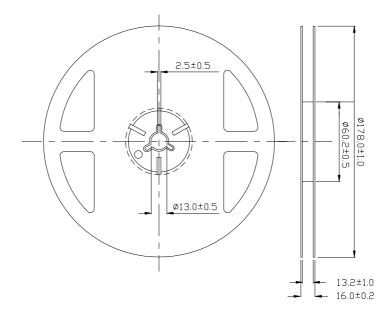
CAT: Luminous Intensity Rank

HUE: Dom. Wavelength Rank

REF: Forward Voltage Rank



Reel Dimensions



Note: The tolerances unless mentioned is ± 0.1 mm, Unit = mm

Everlight Electronics Co., Ltd.

Device No.: DSE-651-019

http://www.everlight.com

Rev. 2

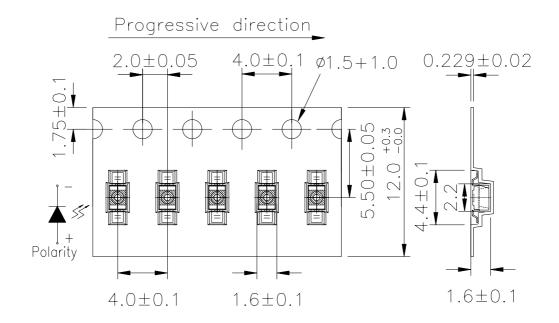
Page: 5 of 9

Prepared date:21-Sep-2005

Prepared by: Forrest Chen

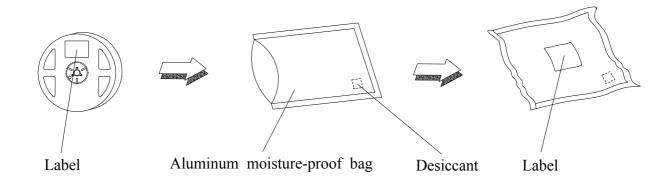


Carrier Tape Dimensions: Loaded quantity 3000 PCS per reel.



Note: The tolerances unless mentioned is ± 0.1 mm, Unit = mm

Moisture Resistant Packaging



Everlight Electronics Co., Ltd.

Device No.: DSE-651-019

http://www.everlight.com Prepared date:21-Sep-2005 Rev. 2

Page: 6 of 9

Prepared by: Forrest Chen

Reliability Test Items And Conditions

The reliability of products shall be satisfied with items listed below.

Confidence level: 90%

LTPD: 10%

No.	Items	Test Condition	Test Hours/Cycles	Sample Size	Ac/Re
1	Reflow Soldering	Temp. : 260°C±5°C Min. 5sec.	6 Min.	22 PCS.	0/1
2	Temperature Cycle	H:+100°C 15min ∫ 5 min L:-40°C 15min	300 Cycles	22 PCS.	0/1
3	Thermal Shock	H:+100°C 5min ∫ 10 sec L:-10°C 5min	300 Cycles	22 PCS.	0/1
4	High Temperature Storage	Temp. : 100°C	1000 Hrs.	22 PCS.	0/1
5	Low Temperature Storage	Temp. : -40°C	1000 Hrs.	22 PCS.	0/1
6	DC Operating Life	$I_F = 20 \text{ mA}$	1000 Hrs.	22 PCS.	0/1
7	High Temperature / High Humidity	85°C / 85%RH	1000 Hrs.	22 PCS.	0/1

Everlight Electronics Co., Ltd. http://www.everlight.com Rev. 2 Page: 7 of 9

Device No.: DSE-651-019 Prepared date:21-Sep-2005 Prepared by: Forrest Chen



Precautions For Use

1. Over-current-proof

Customer must apply resistors for protection, otherwise slight voltage shift will cause big current change (Burn out will happen).

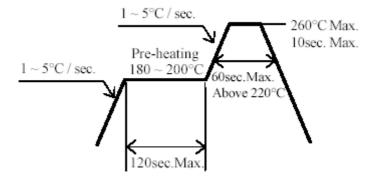
2. Storage

- 2.1 Do not open moisture proof bag before the products are ready to use.
- 2.2 Before opening the package: The LEDs should be kept at 30℃ or less and 90%RH or less.
- 2.3 After opening the package: The LED's floor life is 1 year under 30 deg C or less and 60% RH or less. If unused LEDs remain, it should be stored in moisture proof packages.
- 2.4 If the moisture absorbent material (silica gel) has faded away or the LEDs have exceeded the storage time, baking treatment should be performed using the following conditions.

 Baking treatment: 60±5°C for 24 hours.

3. Soldering Condition

3.1 Pb-free solder temperature profile



- 3.2 Reflow soldering should not be done more than two times.
- 3.3 When soldering, do not put stress on the LEDs during heating.
- 3.4 After soldering, do not warp the circuit board.

4. Soldering Iron

Each terminal is to go to the tip of soldering iron temperature less than 280° C for 3 seconds within once in less than the soldering iron capacity 25W. Leave two seconds and more intervals, and do soldering of each terminal. Be careful because the damage of the product is often started at the time of the hand solder.

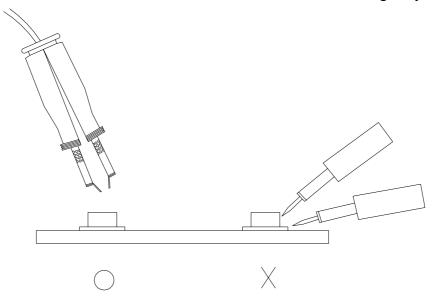
Everlight Electronics Co., Ltd. http://www.everlight.com Rev. 2 Page: 8 of 9

Device No.: DSE-651-019 Prepared date:21-Sep-2005 Prepared by: Forrest Chen



5.Repairing

Repair should not be done after the LEDs have been soldered. When repairing is unavoidable, a double-head soldering iron should be used (as below figure). It should be confirmed beforehand whether the characteristics of the LEDs will or will not be damaged by repairing.



EVERLIGHT ELECTRONICS CO., LTD.

Office: No 25, Lane 76, Sec 3, Chung Yang Rd, Tucheng, Taipei 236, Taiwan, R.O.C Tel: 886-2-2267-2000, 2267-9936

Fax: 886-2267-6244, 2267-6189, 2267-6306

http://www.everlight.com

Everlight Electronics Co., Ltd. http://www.everlight.com Rev. 2 Page: 9 of 9

Device No.: DSE-651-019 Prepared date:21-Sep-2005 Prepared by: Forrest Chen