

DATA SHEET

SMV1142–SMV1148: Hyperabrupt Junction Tuning Varactors

Features

- Frequency linear design
- Low series resistance
- Available in the SOD-323 and SC-79 packages
- Designed for high-volume commercial applications
- SPICE models are available
- Available lead (Pb)-free and RoHS-compliant MSL-1 @ 260 °C per JEDEC J-STD-020

Description

The SMV1142–SMV1148 series of silicon hyperabrupt junction varactor diodes is specifically designed with an increasing gamma vs. voltage characteristic. This characteristic will result in improved VCO frequency-voltage linearity, in comparison to a conventional hyperabrupt junction varactor. This family of varactors is characterized for capacitance and resistance over temperature. SPICE models are provided.



Skyworks offers lead (Pb)-free, RoHS (Restriction of Hazardous Substances)-compliant packaging.



Absolute Maximum Ratings

Characteristic	Value			
Reverse voltage (V _R)	12 V			
Forward current (I _F)	20 mA			
Power dissipation (P _D)	250 mW			
Storage temperature (T _{ST})	-55 °C to +150 °C			
Operating temperature (T _{OP})	-55 °C to +125 °C			
ESD human body model	Class 0			

Performance is guaranteed only under the conditions listed in the specifications table and is not guaranteed under the full range(s) described by the Absolute Maximum specifications. Exceeding any of the absolute maximum/minimum specifications may result in permanent damage to the device and will void the warranty.

CAUTION: Although this device is designed to be as robust as possible, ESD (Electrostatic Discharge) can damage this device. This device must be protected at all times from ESD. Static charges may easily produce potentials of several kilovolts on the human body or equipment, which can discharge without detection. Industry-standard ESD precautions must be employed at all times.

Single	Single
SC-79	SOD-323
	SMV1142-011 Marking: BU
	SMV1142-011LF Marking: GU
	SMV1143-011 Marking: BV
	SMV1143-011LF Marking: GV
	SMV1144-011 Marking: BW
	SMV1144-011LF Marking: GW
SMV1145-079 Marking: Cathode	SMV1145-011 Marking: BA
SMV1145-079LF Marking: Cathode	SMV1145-011LF Marking: GA
SMV1147-079 Marking: Cathode	SMV1147-011 Marking: BY
SMV1147-079LF Marking: Cathode	SMV1147-011LF Marking: GY
	SMV1148-011 Marking: BZ
	SMV1148-011LF Marking: GZ
L _S = 0.7 nH	L _S = 1.5 nH

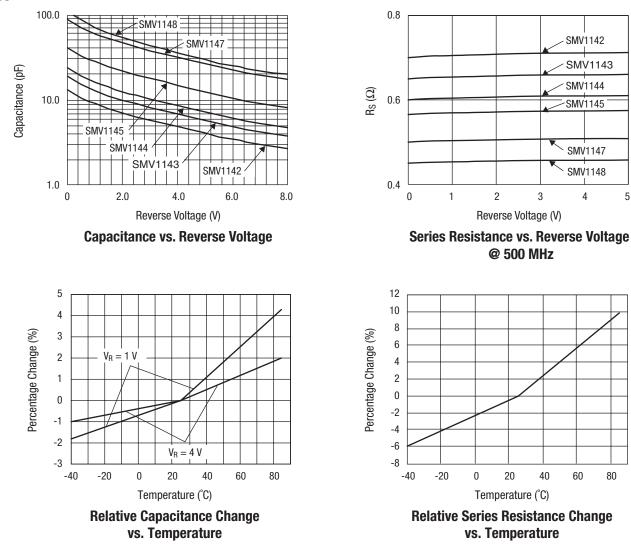
LF denotes lead (Pb)-free, RoHS-compliant packaging option as an alternative to our standard tin/lead (Sn/Pb) packaging.

Electrical Specifications at 25 °C

Part Number			C _T @ 3 V (pF)	C _T @ 6 V (pF)	C _T @	⊉ 1 V ⊉ 3 V itio)	<u>C</u> T @ C _T @ (Rat	6 V	R _S @ 3 V 500 MHz (Ω)	Q @ 3 V 50 MHz
	Min.	Max.	Тур.	Тур.	Min.	Max.	Min.	Max.	Max.	Тур.
SMV1142	8.2	10	5.8	3.5	1.5	1.65	2.43	2.93	0.7	800
SMV1143	11.60	14.20	8.2	4.9	1.5	1.65	2.45	2.95	0.65	600
SMV1144	14.65	17.95	10.4	6.1	1.5	1.65	2.46	2.96	0.65	500
SMV1145	25.5	31.2	18.1	10.6	1.5	1.65	2.5	3	0.6	300
SMV1147	54.6	66.7	38.6	22.6	1.5	1.65	2.5	3	0.55	150
SMV1148	62	76	44.1	25.2	1.5	1.65	2.5	3	0.5	150

Reverse Voltage V_R (I_R = 10 μ A): 12 V minimum. Reverse Current I_R (V_R = 9.6 V): 20 nA maximum.

Typical Performance Data

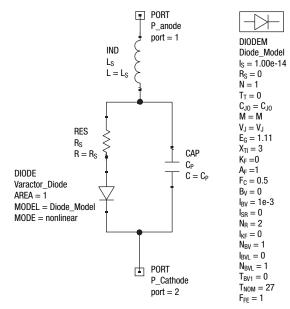


3

Typical Capacitance Values

	SMV1142	SMV1143	SMV1144	SMV1145	SMV1147	SMV1148
	C _T (pF)					
0	13.38	18.99	24.01	41.81	89.52	104.71
0.5	10.7	15.18	19.18	33.38	71.44	83.27
1	9.1	12.90	16.3	28.35	60.65	70.48
1.5	7.98	11.30	14.28	24.82	53.07	61.48
2	7.12	10.08	12.73	22.11	47.27	54.56
2.5	6.42	9.08	11.46	19.91	42.55	48.92
3	5.83	8.24	10.4	18.06	38.58	44.13
3.5	5.32	7.51	9.48	16.45	35.12	39.97
4	4.86	6.87	8.66	15.02	32.06	36.29
4.5	4.45	6.29	7.93	13.73	29.31	32.99
5	4.09	5.76	7.26	12.57	26.81	30.03
5.5	3.75	5.29	6.66	11.53	24.57	27.43
6	3.46	4.87	6.13	10.6	22.58	25.22
6.5	3.21	4.51	5.68	9.81	20.89	23.43
7	3	4.22	5.31	9.17	19.52	22.06
7.5	2.84	3.99	5.02	8.66	18.43	21.01
8	2.72	3.82	4.8	8.29	17.63	20.22
8.5	2.63	3.69	4.63	7.99	16.98	19.61
9	2.56	3.58	4.5	7.76	16.5	19.12
9.5	2.5	3.50	4.4	7.58	16.1	18.72
10	2.45	3.43	4.31	7.43	15.78	18.38
10.5	2.41	3.37	4.24	7.3	15.5	18.11
11	2.36	3.31	4.15	7.15	15.18	17.87
11.5	2.35	3.28	4.15	7.1	15.08	17.65
12	2.32	3.25	4.08	7.02	14.9	17.43

SPICE Model



Part Number	C _{JO} (pF)	V _J (V)	м	C _P (pF)	R _S (Ω)
SMV1142	13.38	2.2	1	0	0.7
SMV1143	18.99	2.20	1.0	0	0.65
SMV1144	24.01	2.2	1	0	0.65
SMV1145	41.8	2.5	1.1	0	0.6
SMV1147	89.52	2.5	1.1	0	0.55
SMV1148	104.7	2.25	1.1	0	0.5

Values extracted from measured performance.

For package inductance (L_S) refer to package type. For more details refer to the "Varactor SPICE Models for RF VCO Applications"

Application Note.

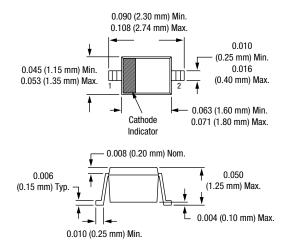
Recommended Solder Reflow Profiles

Refer to the "<u>Recommended Solder Reflow Profile</u>" Application Note.

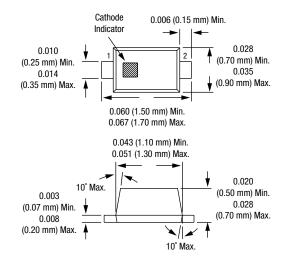
Tape and Reel Information

Refer to the "Discrete Devices and IC Switch/Attenuators Tape and Reel Package Orientation" Application Note.

SOD-323



SC-79



Copyright © 2002, 2003, 2004, 2005, 2006, 2007, Skyworks Solutions, Inc. All Rights Reserved.

Information in this document is provided in connection with Skyworks Solutions, Inc. ("Skyworks") products or services. These materials, including the information contained herein, are provided by Skyworks as a service to its customers and may be used for informational purposes only by the customer. Skyworks assumes no responsibility for errors or omissions in these materials or the information contained herein. Skyworks may change its documentation, products, services, specifications or product descriptions at any time, without notice. Skyworks makes no commitment to update the materials or information and shall have no responsibility whatsoever for conflicts, incompatibilities, or other difficulties arising from any future changes.

No license, whether express, implied, by estoppel or otherwise, is granted to any intellectual property rights by this document. Skyworks assumes no liability for any materials, products or information provided hereunder, including the sale, distribution, reproduction or use of Skyworks products, information or materials, except as may be provided in Skyworks Terms and Conditions of Sale.

THE MATERIALS, PRODUCTS AND INFORMATION ARE PROVIDED "AS IS" WITHOUT WARRANTY OF ANY KIND, WHETHER EXPRESS, IMPLIED, STATUTORY, OR OTHERWISE, INCLUDING FITNESS FOR A PARTICULAR PURPOSE OR USE, MERCHANTABILITY, PERFORMANCE, QUALITY OR NON-INFRINGEMENT OF ANY INTELLECTUAL PROPERTY RIGHT; ALL SUCH WARRANTES ARE HEREBY EXPRESSLY DISCLAIMED. SKYWORKS DOES NOT WARRANT THE ACCURACY OR COMPLETENESS OF THE INFORMATION, TEXT, GRAPHICS OR OTHER ITEMS CONTAINED WITHIN THESE MATERIALS. SKYWORKS SHALL NOT BE LIABLE FOR ANY DAMAGES, INCLUDING BUT NOT LIMITED TO ANY SPECIAL, INDIRECT, INCIDENTAL, STATUTORY, OR CONSEQUENTIAL DAMAGES, INCLUDING WITHOUT LIMITATION, LOST REVENUES OR LOST PROFITS THAT MAY RESULT FROM THE USE OF THE MATERIALS OR INFORMATION, WHETHER OR NOT THE RECIPIENT OF MATERIALS HAS BEEN ADVISED OF THE POSSIBILITY OF SUCH DAMAGE.

Skyworks products are not intended for use in medical, lifesaving or life-sustaining applications, or other equipment in which the failure of the Skyworks products could lead to personal injury, death, physical or environmental damage. Skyworks customers using or selling Skyworks products for use in such applications do so at their own risk and agree to fully indemnify Skyworks for any damages resulting from such improper use or sale.

Customers are responsible for their products and applications using Skyworks products, which may deviate from published specifications as a result of design defects, errors, or operation of products outside of published parameters or design specifications. Customers should include design and operating safeguards to minimize these and other risks. Skyworks assumes no liability for applications assistance, customer product design, or damage to any equipment resulting from the use of Skyworks products outside of stated published specifications or parameters.

Skyworks, the Skyworks symbol, and "Breakthrough Simplicity" are trademarks or registered trademarks of Skyworks Solutions, Inc., in the United States and other countries. Third-party brands and names are for identification purposes only, and are the property of their respective owners. Additional information, including relevant terms and conditions, posted at www.skyworksinc.com, are incorporated by reference.