

HD74HC620, HD74HC623

Octal Bus Transceivers (with inverted 3-state outputs)
Octal Bus Transceivers (with 3-state outputs)

REJ03D0636-0200 (Previous ADE-205-516) Rev.2.00 Mar 30, 2006

Description

This octal bus transceiver is designed for asynchronous two-way communication between data buses. The control function implementation allows for maximum flexibility in timing.

This device allows data transmission from the A bus to the B bus or from the B bus to the A bus depending upon the logic levels at the enable inputs (\overline{GBA} and \overline{GAB}).

The enable inputs can be used to disable the device so that the buses are effectively isolated.

The dual-enable configuration gives these devices the capability to store data by simultaneous enabling of \overline{GBA} and GAB. Each output reinforces its input in this transceiver configuration. Thus, when both control inputs are enabled and all other data sources to the two sets of bus lines are at high impedance, both sets of bus lines (16 in all) will remain at their last states. The 8-bit codes appearing on the two sets of buses will be identical for the HD74HC623 or complementary for the HD74HC620.

Features

• High Speed Operation: t_{pd} (Bus to Bus) = 12 ns typ (C_L = 50 pF)

• High Output Current: Fanout of 15 LSTTL Loads (Q_A to Q_H outputs)

• Wide Operating Voltage: $V_{CC} = 2$ to 6 V

• Low Input Current: 1 μA max

• Low Quiescent Supply Current: I_{CC} (static) = 4 μ A max (Ta = 25°C)

• Ordering Information

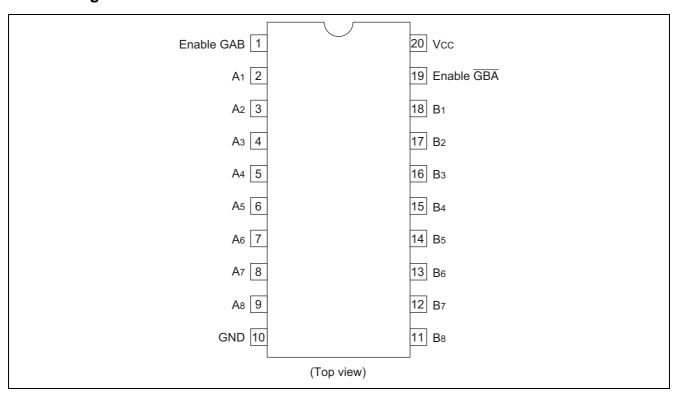
Part Name	Package Type	Package Code (Previous Code)	Package Abbreviation	Taping Abbreviation (Quantity)
HD74HC620P	DILP-20 pin	PRDP0020AC-B (DP-20NEV)	Р	_
HD74HC620FPEL HD74HC623FPEL	SOP-20 pin (JEITA)	PRSP0020DD-B (FP-20DAV)	FP	EL (2,000 pcs/reel)
HD74HC620RPEL HD74HC623RPEL	SOP-20 pin (JEDEC)	PRSP0020DC-A (FP-20DBV)	RP	EL (1,000 pcs/reel)

Note: Please consult the sales office for the above package availability.

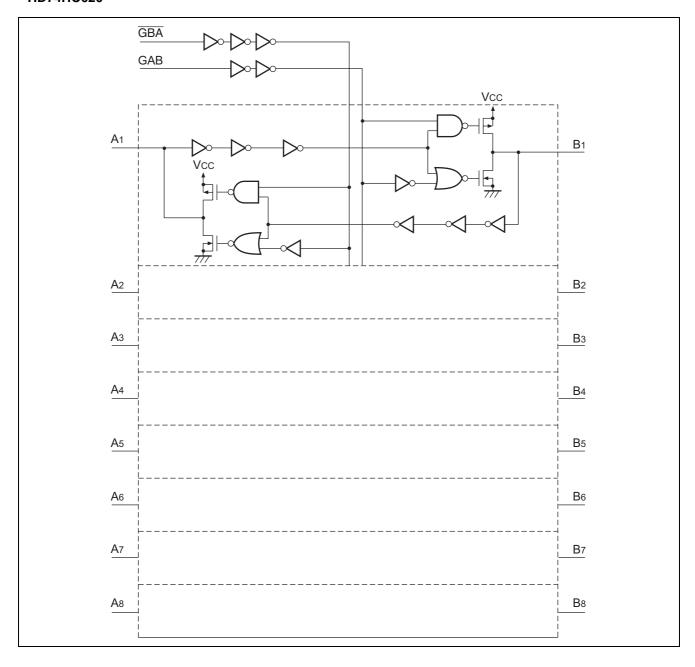
Function Table

Enab	e Inputs	Operation	
GBA	GAB	HD74HC620	HD74HC623
L	L	B data to A bus	B data to A bus
Н	Н	A data to B bus	A data to B bus
Н	L	Isolation	Isolation
L	Н	B data to A bus, A data to B bus	B data to A bus, A data to B bus

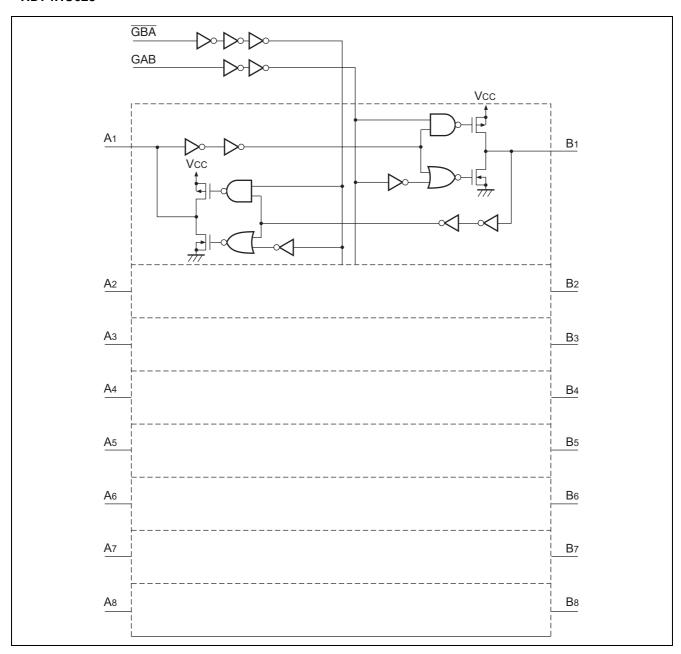
Pin Arrangement



Logic Diagram



HD74HC623



Absolute Maximum Ratings

Item	Symbol	Ratings	Unit
Supply voltage range	V _{CC}	-0.5 to 7.0	V
Input / Output voltage	$V_{\text{IN}}, V_{\text{OUT}}$	-0.5 to V _{CC} +0.5	V
Input / Output diode current	I _{IK} , I _{OK}	±20	mA
Output current	I _{оит}	±35	mA
V _{CC} , GND current	I _{CC} or I _{GND}	±75	mA
Power dissipation	P _T	500	mW
Storage temperature	Tstg	-65 to +150	°C

Note: The absolute maximum ratings are values, which must not individually be exceeded, and furthermore, no two of which may be realized at the same time.

Recommended Operating Conditions

Item	Symbol	Ratings	Unit	Conditions
Supply voltage	V _{CC}	2 to 6	V	
Input / Output voltage	V_{IN}, V_{OUT}	0 to V _{CC}	V	
Operating temperature	Та	-40 to 85	°C	
		0 to 1000		V _{CC} = 2.0 V
Input rise / fall time*1	t _r , t _f	0 to 500	ns	V _{CC} = 4.5 V
		0 to 400		V _{CC} = 6.0 V

Note: 1. This item guarantees maximum limit when one input switches.

Waveform: Refer to test circuit of switching characteristics.

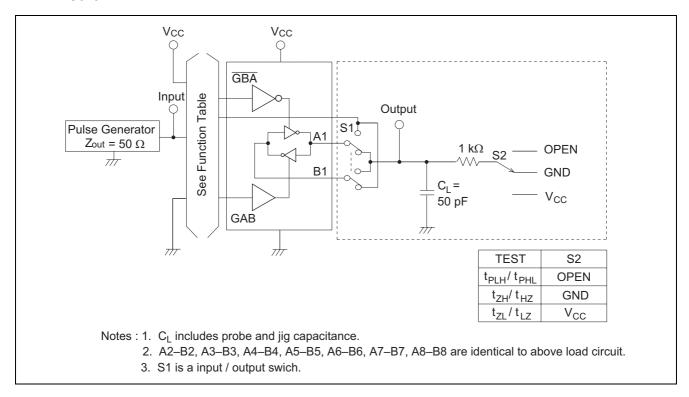
Electrical Characteristics

			Ta = 25°C		Ta = -40 to+85°C						
Item	Symbol	V _{CC} (V)	Min	Тур	Max	Min	Max	Unit	Test Conditions		
Input voltage	V_{IH}	2.0	1.5	_	_	1.5	_	V			
		4.5	3.15	_	_	3.15	_				
		6.0	4.2	_	_	4.2	_				
	V_{IL}	2.0	_	_	0.5	_	0.5	V			
		4.5	_	_	1.35	_	1.35				
		6.0	_	_	1.8	_	1.8				
Output voltage	V_{OH}	2.0	1.9	2.0	_	1.9	_	V	$Vin = V_{IH} or V_{IL}$	$I_{OH} = -20 \mu A$	
		4.5	4.4	4.5	_	4.4	_				
		6.0	5.9	6.0	_	5.9	_				
		4.5	4.18	_	_	4.13	_			$I_{OH} = -6 \text{ mA}$	
		6.0	5.68	_	_	5.63	_			$I_{OH} = -7.8 \text{ mA}$	
	V _{OL}	2.0	_	0.0	0.1	_	0.1	V	$Vin = V_{IH} or V_{IL}$	$I_{OL} = 20 \mu A$	
		4.5	_	0.0	0.1	_	0.1				
		6.0		0.0	0.1	_	0.1				
		4.5		1	0.26	_	0.33			$I_{OL} = 6 \text{ mA}$	
		6.0		1	0.26	_	0.33			$I_{OL} = 7.8 \text{ mA}$	
Off-state output	l _{OZ}	6.0	_	_	±0.5	_	±5.0	μΑ	$Vin = V_{IH} or V_{IL}$	Vin = V _{IH} or V _{IL} ,	
current									Vout = V _{CC} or GND		
Input current	lin	6.0	_	_	±0.1	_	±1.0	μΑ	Vin = V _{CC} or GND		
Quiescent supply current	I _{CC}	6.0	_	_	4.0	_	40	μΑ	Vin = V_{CC} or GND, lout = 0 μ A		

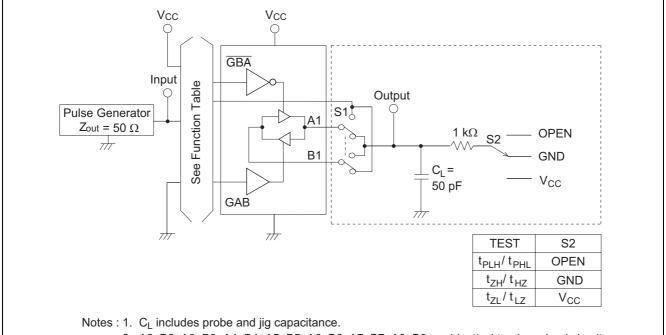
Switching Characteristics ($C_L = 50 \text{ pF}$, Input $t_r = t_f = 6 \text{ ns}$)

			Ta = 25° C Ta = $-40 \text{ to } +85^{\circ}$		to +85°C				
Item	Symbol	V _{cc} (V)	Min	Тур	Max	Min	Max	Unit	Test Conditions
Propagation delay	t _{PLH}	2.0	_	_	100	_	125	ns	
time	t _{PHL}	4.5	_	12	20	_	25		
		6.0	_	_	17	_	21		
Output enable	t _{ZH}	2.0	_	_	150	_	190	ns	
time	t_{ZL}	4.5	_	12	30	_	38		
		6.0	_	_	26	_	33		
Output disable	t _{HZ}	2.0	_	_	150	_	190	ns	
time	t_{LZ}	4.5	_	16	30	_	38		
		6.0	_	_	26	_	33		
Output rise/fall	t _{TLH}	2.0	_	_	60	_	75	ns	
time	t _{THL}	4.5	_	4	12	_	15		
		6.0	_	_	10	_	13		
Input capacitance	Cin	_	_	5	10	_	10	pF	

Test Circuit

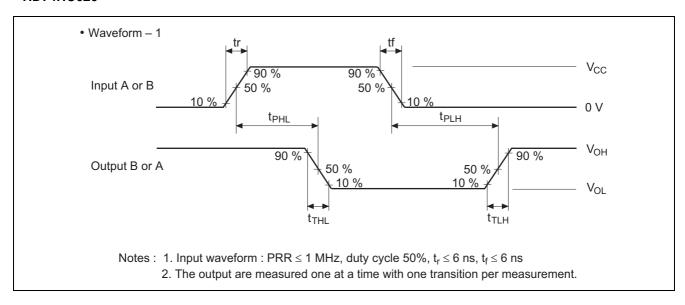


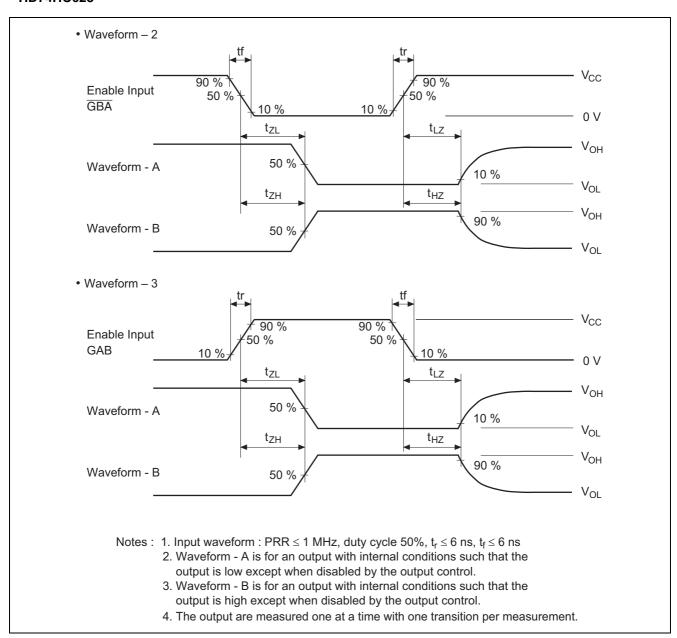
HD74HC623



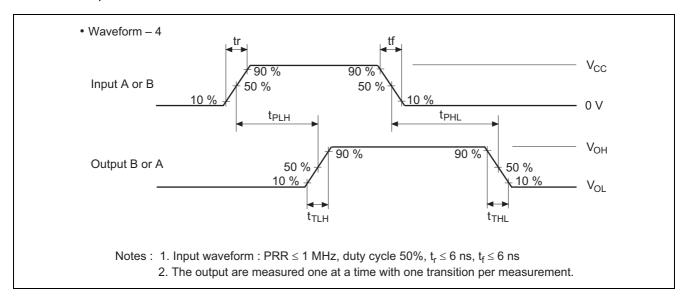
- 2. A2-B2, A3-B3, A4-B4, A5-B5, A6-B6, A7-B7, A8-B8 are identical to above load circuit.
- 3. S1 is a input / output swich.

Waveforms

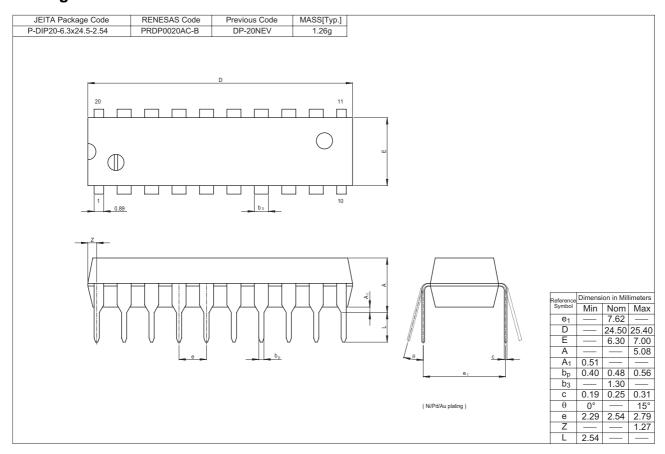


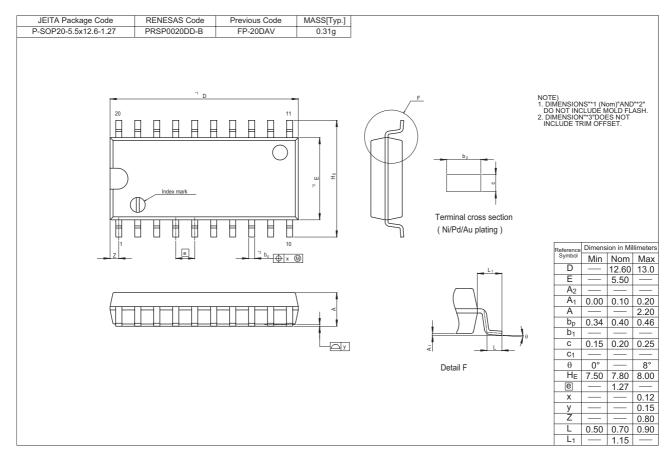


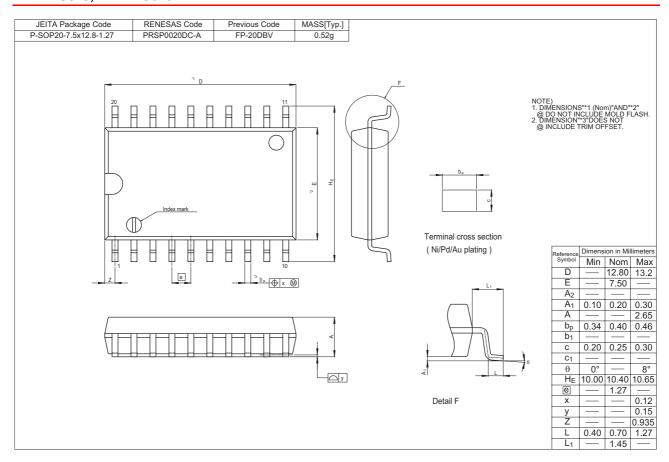
HD74HC620, HD74HC623



Package Dimensions







Renesas Technology Corp. Sales Strategic Planning Div. Nippon Bldg., 2-6-2, Ohte-machi, Chiyoda-ku, Tokyo 100-0004, Japan

Keep safety first in your circuit designs!

1. Renesas Technology Corp. puts the maximum effort into making semiconductor products better and more reliable, but there is always the possibility that trouble may occur with them. Trouble with semiconductors may lead to personal injury, fire or property damage.

Remember to give due consideration to safety when making your circuit designs, with appropriate measures such as (i) placement of substitutive, auxiliary circuits, (ii) use of nonflammable material or (iii) prevention against any malfunction or mishap.

- Notes regarding these materials

 1. These materials are intended as a reference to assist our customers in the selection of the Renesas Technology Corp. product best suited to the customer's application; they do not convey any license under any intellectual property rights, or any other rights, belonging to Renesas Technology Corp. or a third party.

 2. Renesas Technology Corp. assumes no responsibility for any damage, or infringement of any third-party's rights, originating in the use of any product data, diagrams, charts, programs, algorithms, or circuit application examples contained in these materials.

 3. All information contained in these materials, including product data, diagrams, charts, programs and algorithms represents information on products at the time of publication of these materials, and are subject to change by Renesas Technology Corp. without notice due to product improvements or other reasons. It is therefore recommended that customers contact Renesas Technology Corp. or an authorized Renesas Technology Corp. product distributor for the latest product information before purchasing a product listed herein.

 The information described here may contain technical inaccuracies or typographical errors.

 Renesas Technology Corp. assumes no responsibility for any damage, liability, or other loss rising from these inaccuracies or errors.

 Please also pay attention to information published by Renesas Technology Corp. by various means, including the Renesas Technology Corp. Semiconductor home page (http://www.renesas.com).

- home page (http://www.renesas.com).

 4. When using any or all of the information contained in these materials, including product data, diagrams, charts, programs, and algorithms, please be sure to evaluate all information as a total system before making a final decision on the applicability of the information and products. Renesas Technology Corp. assumes no responsibility for any damage, liability or other loss resulting from the information contained herein.

 5. Renesas Technology Corp. semiconductors are not designed or manufactured for use in a device or system that is used under circumstances in which human life is potentially at stake. Please contact Renesas Technology Corp. or an authorized Renesas Technology Corp. product distributor when considering the use of a product contained herein for any specific purposes, such as apparatus or systems for transportation, vehicular, medical, aerospace, nuclear, or undersea repeater use.
- use.

 6. The prior written approval of Renesas Technology Corp. is necessary to reprint or reproduce in whole or in part these materials.

 7. If these products or technologies are subject to the Japanese export control restrictions, they must be exported under a license from the Japanese government and cannot be imported into a country other than the approved destination.

 Any diversion or reexport contrary to the export control laws and regulations of Japan and/or the country of destination is prohibited.

 8. Please contact Renesas Technology Corp. for further details on these materials or the products contained therein.



RENESAS SALES OFFICES

http://www.renesas.com

Refer to "http://www.renesas.com/en/network" for the latest and detailed information.

Renesas Technology America, Inc. 450 Holger Way, San Jose, CA 95134-1368, U.S.A Tel: <1> (408) 382-7500, Fax: <1> (408) 382-7501

Renesas Technology Europe Limited
Dukes Meadow, Millboard Road, Bourne End, Buckinghamshire, SL8 5FH, U.K.
Tel: <44> (1628) 585-100, Fax: <44> (1628) 585-900

Renesas Technology (Shanghai) Co., Ltd.
Unit 204, 205, AZIACenter, No.1233 Lujiazui Ring Rd, Pudong District, Shanghai, China 200120 Tel: <86> (21) 5877-1818, Fax: <86> (21) 6887-7898

Renesas Technology Hong Kong Ltd.
7th Floor, North Tower, World Finance Centre, Harbour City, 1 Canton Road, Tsimshatsui, Kowloon, Hong Kong Tel: <852> 2265-6688, Fax: <852> 2730-6071

Renesas Technology Taiwan Co., Ltd.10th Floor, No.99, Fushing North Road, Taipei, Taiwan Tel: <886> (2) 2715-2888, Fax: <886> (2) 2713-2999

Renesas Technology Singapore Pte. Ltd.
1 Harbour Front Avenue, #06-10, Keppel Bay Tower, Singapore 098632 Tel: <65> 6213-0200, Fax: <65> 6278-8001

Renesas Technology Korea Co., Ltd. Kukje Center Bldg. 18th Fl., 191, 2-ka, Hangang-ro, Yongsan-ku, Seoul 140-702, Korea Tel: <82> (2) 796-3115, Fax: <82> (2) 796-2145

Renesas Technology Malaysia Sdn. Bhd
Unit 906, Block B, Menara Amcorp, Amcorp Trade Centre, No.18, Jalan Persiaran Barat, 46050 Petaling Jaya, Selangor Darul Ehsan, Malaysia Tel: <603> 7955-9390, Fax: <603> 7955-9510

0.000 5.00	 	