

HD74HCT620, HD74HCT623

Octal Bus Transceivers (with inverted 3-state outputs)
Octal Bus Transceivers (with 3-state outputs)

REJ03D0671-0200 (Previous ADE-205-561) Rev.2.00 Mar 30, 2006

Description

This octal bus transceiver is designed for asynchronous two-way communication between data buses. The control function implementation allows for maximum flexibility in timing.

This device allows data transmission from the A bus to the B bus or from the B bus to the A bus depending upon the logic levels at the enable inputs (\overline{GBA} and \overline{GAB}).

The enable inputs can be used to disable the device so that the buses are effectively isolated.

The dual-enable configuration gives these devices the capability to store data by simultaneous enabling of \overline{GBA} and GAB. Each output reinforces its input in this transceiver configuration. Thus, when both control inputs are enabled and all other data sources to the two sets of bus lines are at high impedance, both sets of bus lines (16 in all) will remain at their last states. The 8-bit codes appearing on the two sets of buses will be identical for the HD74HCT623 or complementary for the HD74HCT620.

Features

- LSTTL Output Logic Level Compatibility as well as CMOS Output Compatibility
- High Speed Operation: t_{pd} (Bus to Bus) = 15 ns typ ($C_L = 50$ pF)
- High Output Current: Fanout of 15 LSTTL Loads (QA to QH outputs)
- Wide Operating Voltage: $V_{CC} = 4.5 \text{ to } 5.5 \text{ V}$
- Low Input Current: 1 μA max
- Low Quiescent Supply Current: I_{CC} (static) = 4 μ A max (Ta = 25°C)
- Ordering Information

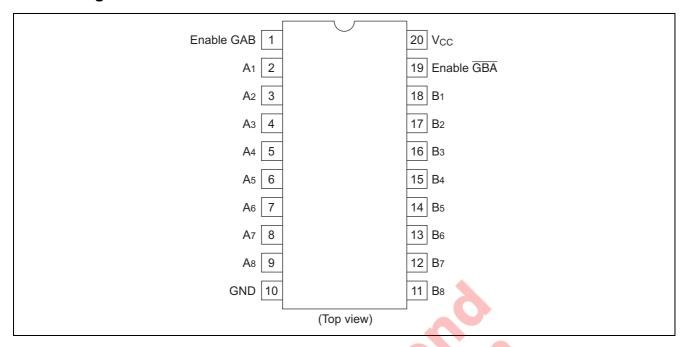
Part Name	Package Type	Package Code (Previous Code)	Package Abbreviation	Taping Abbreviation (Quantity)	
HD74HCT623FPEL	SOP-20 pin (JEITA)	PRSP0020DD-B (FP-20DAV)	FP	EL (2,000 pcs/reel)	
HD74HCT620RPEL HD74HCT623RPEL	SOP-20 pin (JEDEC)	PRSP0020DC-A (FP-20DBV)	RP	EL (1,000 pcs/reel)	

Note: Please consult the sales office for the above package availability.

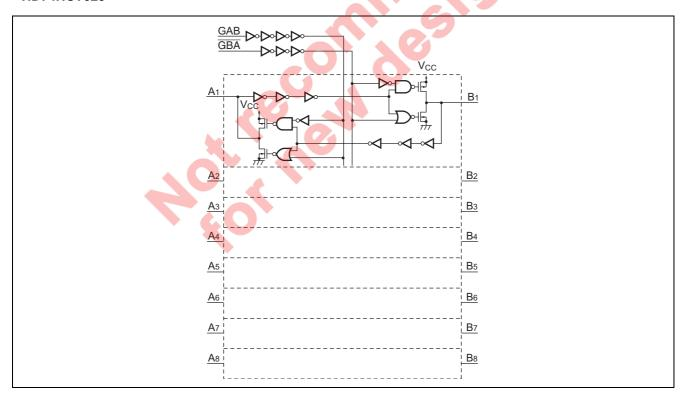
Function Table

Enable Inputs		Operation				
GBA	GAB	HD74HCT620	HD74HCT623			
L	L	B data to A bus	B data to A bus			
Н	Н	A data to B bus	A data to B bus			
Н	L	Isolation	Isolation			
L	Н	\overline{B} data to A bus, \overline{A} data to B bus	B data to A bus, A data to B bus			

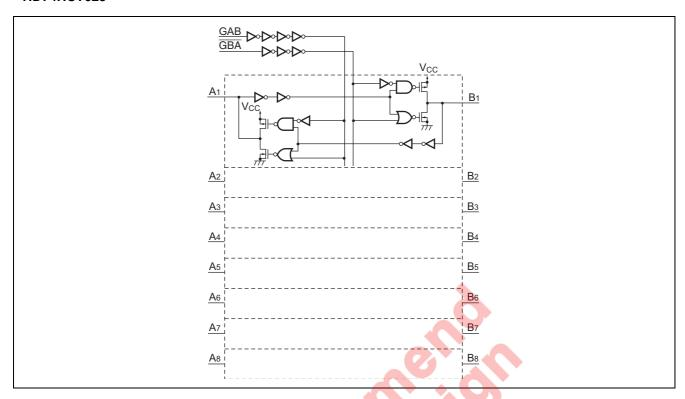
Pin Arrangement



Logic Diagram HD74HCT620



HD74HCT623



Absolute Maximum Ratings

Item	Symbol	Ratings	Unit	
Supply voltage range	V _{CC}	-0.5 to 7.0	V	
Input / Output voltage	V_{IN}, V_{OUT}	-0.5 to V _{CC} +0.5	V	
Input / Output diode current	I _{IK} , I _{OK}	±20	mA	
Output current	Гоит	±35	mA	
V _{CC} , GND current	I _{CC} or I _{GND}	±75	mA	
Power dissipation	P _T	500	mW	
Storage temperature	Tstg	-65 to +150	°C	

Note: The absolute maximum ratings are values, which must not individually be exceeded, and furthermore, no two of which may be realized at the same time.

Recommended Operating Conditions

Item	Symbol	Ratings	Unit	Conditions
Supply voltage	V _{CC}	4.5 to 5.5	V	
Input / Output voltage	V _{IN} , V _{OUT}	0 to V _{CC}	V	
Operating temperature	Та	-40 to 85	°C	
Input rise / fall time*1	t _r , t _f	0 to 500	ns	V _{CC} = 4.5 V

Notes: 1. This item guarantees maximum limit when one input switches.

Waveform: Refer to test circuit of switching characteristics.

Electrical Characteristics

Item	Symbol	V _{CC} (V)	Т	Ta = 25°C Ta = -40 to+85°C		Unit	Test Conditions			
item	Symbol	VCC (V)	Min	Тур	Max	Min	Max	Oilit	rest conditions	
Input voltage	V_{IH}	4.5 to 5.5	2.0	_	_	2.0	_	V		
	V_{IL}	4.5 to 5.5	_	_	0.8	_	0.8	V		
Output voltage	V_{OH}	4.5	4.4	_	_	4.4	_	V	Vin = V_{IH} or V_{IL} $I_{OH} = -20 \mu A$	
		4.5	4.18	_	_	4.13	_		$I_{OH} = -6 \text{ mA}$	
	V _{OL}	4.5	_	_	0.1	_	0.1	V	$Vin = V_{IH} \text{ or } V_{IL} \mid I_{OL} = 20 \mu A$	
		4.5	_	_	0.26	_	0.33		$I_{OL} = 6 \text{ mA}$	
Off-state output	l _{OZ}	5.5	_	_	±0.5	_	±5.0	μΑ	$Vin = V_{IH} or V_{IL},$	
current									Vout = V _{CC} or GND	
Input current	lin	5.5		_	±0.1	_	±1.0	μΑ	Vin = V _{CC} or GND	
Quiescent supply	I _{CC}	5.5	_	_	4.0	_	40	μΑ	$Vin = V_{CC}$ or GND,	
current									lout = 0 mA	

Switching Characteristics

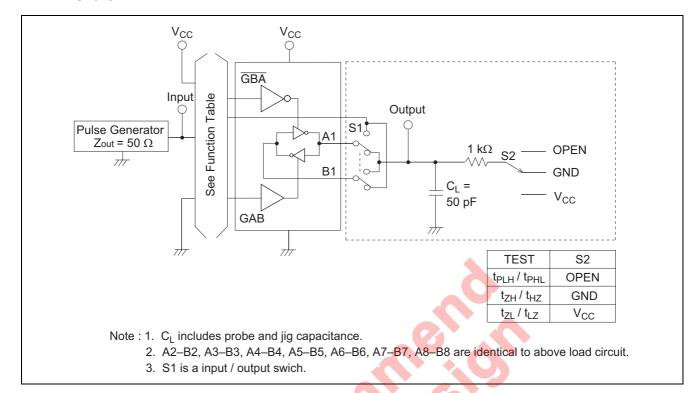
 $(C_L = 50 \text{ pF}, \text{Input } t_r = t_f = 6 \text{ ns})$

Item	Symbol	V _{CC} (V)	Ta = 25°C		Ta = -40 to +85°C		Unit	Test Conditions	
			Min	Тур	Max	Min	Max	Oill	rest conditions
Propagation delay time	t _{PLH}	4.5		13	20	-0	25	ns	
	t _{PHL}	4.5		16	20		25		
Output enable time	t _{zH}	4.5		16	30		38	ns	
	t _{ZL}	4.5		16	30	_	38		
Output disable time	t _{HZ}	4.5		19	30	_	38	ns	
	t_{LZ}	4.5		21	30	4-73	38		
Output rise/fall time	t _{TLH}	4.5		4	12		15	ns	
	t_{THL}								
Input capacitance	Cin	_		5	10	_	10	pF	_

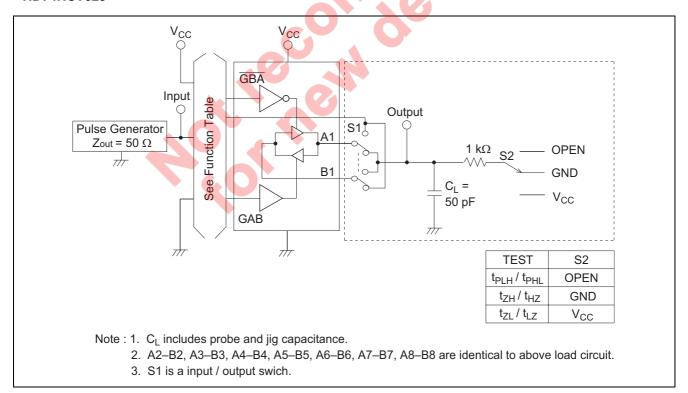
Horney

Test Circuit

HD74HCT620

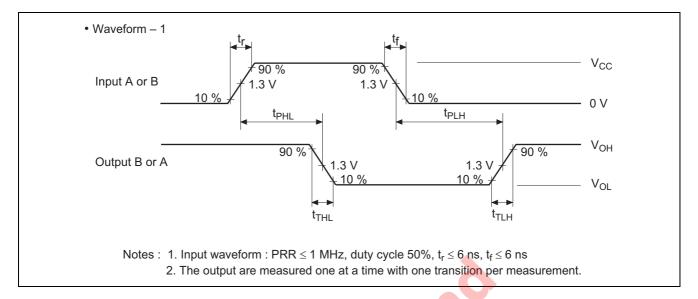


HD74HCT623

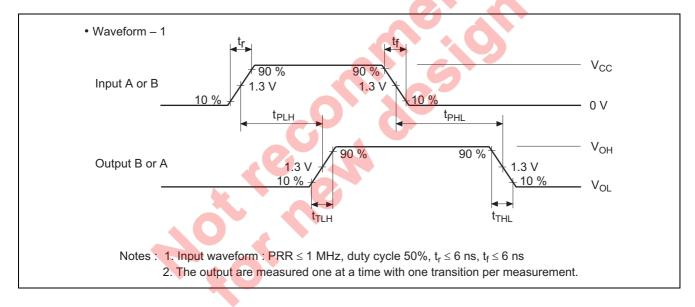


Waveforms

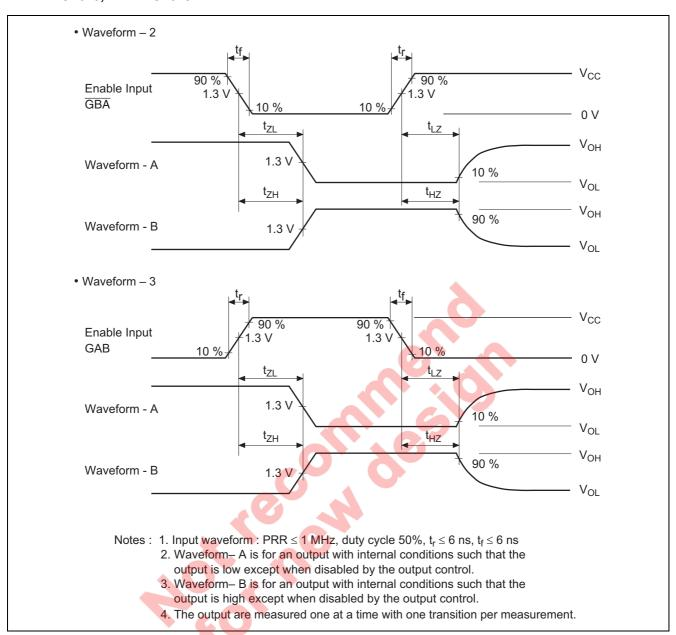
HD74HCT620



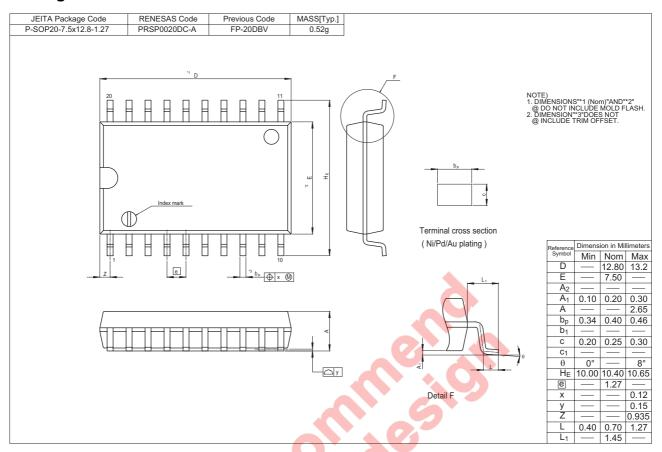
HD74HCT623

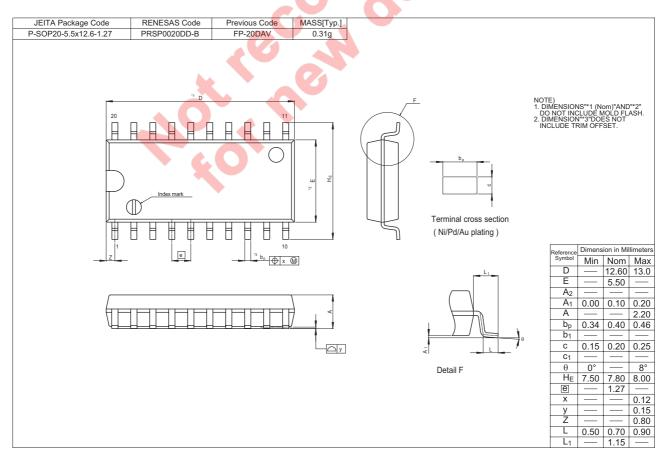


HD74HCT620, HD74HCT623



Package Dimensions





Renesas Technology Corp. Sales Strategic Planning Div. Nippon Bldg., 2-6-2, Ohte-machi, Chiyoda-ku, Tokyo 100-0004, Japan

Keep safety first in your circuit designs!

1. Renesas Technology Corp. puts the maximum effort into making semiconductor products better and more reliable, but there is always the possibility that trouble may occur with them. Trouble with semiconductors may lead to personal injury, fire or property damage.

Remember to give due consideration to safety when making your circuit designs, with appropriate measures such as (i) placement of substitutive, auxiliary circuits, (ii) use of nonflammable material or (iii) prevention against any malfunction or mishap.

- Notes regarding these materials

 1. These materials are intended as a reference to assist our customers in the selection of the Renesas Technology Corp. product best suited to the customer's application; they do not convey any license under any intellectual property rights, or any other rights, belonging to Renesas Technology Corp. or a third party.

 2. Renesas Technology Corp. assumes no responsibility for any damage, or infringement of any third-party's rights, originating in the use of any product data, diagrams, charts, programs, algorithms, or circuit application examples contained in these materials in the use of any product data, diagrams, charts, programs and algorithms represents information on products at the time of publication of these materials, and are subject to change by Renesas Technology Corp. without notice due to product improvements or other reasons. It is therefore recommended that customers contact Renesas Technology Corp. or an authorized Renesas Technology Corp. product distributor for the latest product information before purchasing a product listed herein.

 The information described here may contain technical inaccuracies or typographical errors.

 Renesas Technology Corp. assumes no responsibility for any damage, liability, or other loss rising from these inaccuracies or errors.

 Please also pay attention to information published by Renesas Technology Corp. by various means, including the Renesas Technology Corp. Semiconductor home page (http://www.renesas.com).

 4. When using any or all of the information contained in these materials, including product data, diagrams, charts, programs, and algorithms, please be sure to

- home page (http://www.renesas.com).

 4. When using any or all of the information contained in these materials, including product data, diagrams, charts, programs, and algorithms, please be sure to evaluate all information as a total system before making a final decision on the applicability of the information and products. Renesas Technology Corp. assumes no responsibility for any damage, liability or other loss resulting from the information contained herein.

 5. Renesas Technology Corp. semiconductors are not designed or manufactured for use in a device or system that is used under circumstances in which human life is potentially at stake. Please contact Renesas Technology Corp. or an authorized Renesas Technology Corp. product distributor when considering the use of a product contained herein for any specific purposes, such as apparatus or systems for transportation, vehicular, medical, aerospace, nuclear, or undersea repeater use.
- use.

 6. The prior written approval of Renesas Technology Corp. is necessary to reprint or reproduce in whole or in part these materials.

 7. If these products or technologies are subject to the Japanese export control restrictions, they must be exported under a license from the Japanese government and cannot be imported into a country other than the approved destination.

 Any diversion or reexport contrary to the export control laws and regulations of Japan and/or the country of destination is prohibited.

 8. Please contact Renesas Technology Corp. for further details on these materials or the products contained therein.

RENESAS SALES OFFICES

http://www.renesas.com

Refer to "http://www.renesas.com/en/network" for the latest and detailed information.

Renesas Technology America, Inc.450 Holger Way, San Jose, CA 95134-1368, U.S.A Tel: <1> (408) 382-7500, Fax: <1> (408) 382-7501

Renesas Technology Europe Limited
Dukes Meadow, Millboard Road, Bourne End, Buckinghamshire, SL8 5FH, U.K.
Tel: <44> (1628) 585-100, Fax: <44> (1628) 585-900

Renesas Technology (Shanghai) Co., Ltd.
Unit 204, 205, AZIACenter, No.1233 Lujiazui Ring Rd, Pudong District, Shanghai, China 200120 Tel: <86> (21) 5877-1818, Fax: <86> (21) 6887-7898

Renesas Technology Hong Kong Ltd.
7th Floor, North Tower, World Finance Centre, Harbour City, 1 Canton Road, Tsimshatsui, Kowloon, Hong Kong Tel: <852> 2265-6688, Fax: <852> 2730-6071

Renesas Technology Taiwan Co., Ltd.10th Floor, No.99, Fushing North Road, Taipei, Taiwan Tel: <886> (2) 2715-2888, Fax: <886> (2) 2713-2999

Renesas Technology Singapore Pte. Ltd.
1 Harbour Front Avenue, #06-10, Keppel Bay Tower, Singapore 098632 Tel: <65> 6213-0200, Fax: <65> 6278-8001

Renesas Technology Korea Co., Ltd. Kukje Center Bldg. 18th Fl., 191, 2-ka, Hangang-ro, Yongsan-ku, Seoul 140-702, Korea Tel: <82> (2) 796-3115, Fax: <82> (2) 796-2145

Renesas Technology Malaysia Sdn. Bhd
Unit 906, Block B, Menara Amcorp, Amcorp Trade Centre, No.18, Jalan Persiaran Barat, 46050 Petaling Jaya, Selangor Darul Ehsan, Malaysia Tel: <603> 7955-9390, Fax: <603> 7955-9510

© 2006. Renesas	Technology (Corp., All	rights reserved	. Printed in .	Japan.
				0	