

2STR2160

Low voltage fast-switching PNP power transistor

Preliminary Data

Features

- Very low collector-emitter saturation voltage
- High current gain characteristic
- Fast switching speed
- Miniature SOT-23 plastic package for surface mounting circuits

Applications

- LED
- Battery charger
- Motor and relay driver
- Voltage regulation



The device in a PNP transistor manufactured using new "PB-HCD" (power bipolar high current density) technology. The resulting transistor shows exceptional high gain performances coupled with very low saturation voltage.

The complementary NPN is the 2STR1160.

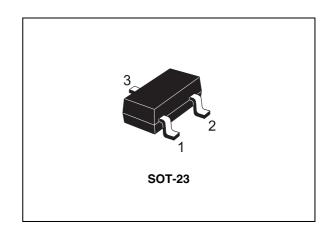


Figure 1. Internal schematic diagram

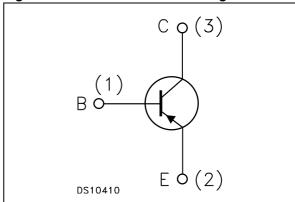


Table 1. Device summary

Order code	Marking	Package	Packing
2STR2160	260	SOT-23	Tape and reel

Content 2STR2160

Content

1	Electrical ratings	3
2	Electrical characteristics	4
3	Package mechanical data	5
4	Revision history	8

2STR2160 Electrical ratings

1 Electrical ratings

Table 2. Absolute maximum rating

Symbol	Parameter	Value	Unit
V_{CBO}	Collector-base voltage (I _E = 0)	-60	V
V _{CEO}	Collector-emitter voltage (I _B = 0)	-60	٧
V _{EBO}	Emitter-base voltage (I _C = 0)	-5	٧
I _C	Collector current	-1	Α
I _{CM}	Collector peak current (t _P < 5ms)	-2	Α
P _{tot}	Total dissipation at T _{amb} = 25°C	0.5	W
T _{stg}	Storage temperature	-65 to 150	°C
TJ	Max. operating junction temperature	150	°C

Table 3. Thermal data

Symbol	Parameter	Value	Unit
R _{thj-amb} ⁽¹⁾	Thermal resistance junction-amb max	250	°C/W

^{1.} Device mounted on PCB area of 1 cm²

Electrical characteristics 2STR2160

2 Electrical characteristics

 $(T_{case} = 25^{\circ}C \text{ unless otherwise specified})$

Table 4. Electrical characteristics

Symbol	Parameter	Test conditions	Min.	Тур.	Max.	Unit
I _{CBO}	Collector cut-off current (I _E =0)	V _{CB} = -60 V			-0.1	μА
I _{EBO}	Emitter cut-off current (I _C =0)	V _{EB} = -5 V			-0.1	μА
V _{(BR)CBO}	Collector-base breakdown voltage (I _E = 0)	I _C = -100 μA	-60			>
V _{(BR)CEO} ⁽¹⁾	Collector-emitter breakdown voltage (I _B = 0)	I _C = -10 mA	-60			٧
V _{(BR)EBO}	Emitter-base breakdown voltage (I _C = 0)	I _E = -100 μA	-5			٧
V _{CE(sat)} ⁽¹⁾	Collector-emitter saturation voltage	$I_C = -0.5 \text{ A}$ $I_B = -50 \text{ mA}$ $I_C = -1 \text{ A}$ $I_B = -100 \text{ mA}$			260 480	mV mV
V _{BE(sat)} ⁽¹⁾	Base-emitter saturation voltage	$I_{C} = -1 \text{ A}$ $I_{B} = -100 \text{ mA}$			1.3	٧
h _{FE} ⁽¹⁾	DC current gain	$\begin{split} I_{C} = -0.5 \text{ A} & V_{CE} = -2 V \\ I_{C} = -1 \text{ A} & V_{CE} = -2 \text{ V} \\ I_{C} = -2 \text{ A} & V_{CE} = -2 \text{ V} \end{split}$	180 45	30	560	
t _{on} t _{off}	Resistive load Turn-on time Turn-off time	$I_C = -1.5 \text{ A}$ $V_{CC} = -10 \text{ V}$ $I_{B1} = -I_{B2} = -150 \text{ mA}$ $V_{BB(off)} = 5 \text{ V}$		220 500		ns ns

^{1.} Pulsed duration = 300 μ s, duty cycle $\leq .5\%$

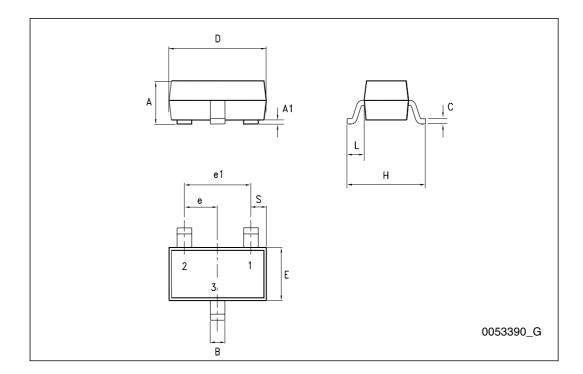
3 Package mechanical data

In order to meet environmental requirements, ST offers these devices in ECOPACK® packages. These packages have a lead-free second level interconnect. The category of second level interconnect is marked on the package and on the inner box label, in compliance with JEDEC Standard JESD97. The maximum ratings related to soldering conditions are also marked on the inner box label. ECOPACK is an ST trademark. ECOPACK specifications are available at: www.st.com

577

SOT-23 mechanical data

DIM.	mm.			
DIW.	min.	typ	max.	
А	0.89		1.4	
A1	0		0.1	
В	0.3		0.51	
С	0.085		0.18	
D	2.75		3.04	
е	0.85		1.05	
e1	1.7		2.1	
Е	1.2		1.6	
Н	2.1		2.75	
L		0.6		
S	0.35		0.65	



0.9 1.9 1.45 1.45 mm

Figure 2. SOT-23 footprint

577

Revision history 2STR2160

4 Revision history

Table 5. Document revision history

Date	Revision	Changes
18-Jun-2008	1	Initial release

Please Read Carefully:

Information in this document is provided solely in connection with ST products. STMicroelectronics NV and its subsidiaries ("ST") reserve the right to make changes, corrections, modifications or improvements, to this document, and the products and services described herein at any time, without notice.

All ST products are sold pursuant to ST's terms and conditions of sale.

Purchasers are solely responsible for the choice, selection and use of the ST products and services described herein, and ST assumes no liability whatsoever relating to the choice, selection or use of the ST products and services described herein.

No license, express or implied, by estoppel or otherwise, to any intellectual property rights is granted under this document. If any part of this document refers to any third party products or services it shall not be deemed a license grant by ST for the use of such third party products or services, or any intellectual property contained therein or considered as a warranty covering the use in any manner whatsoever of such third party products or services or any intellectual property contained therein.

UNLESS OTHERWISE SET FORTH IN ST'S TERMS AND CONDITIONS OF SALE ST DISCLAIMS ANY EXPRESS OR IMPLIED WARRANTY WITH RESPECT TO THE USE AND/OR SALE OF ST PRODUCTS INCLUDING WITHOUT LIMITATION IMPLIED WARRANTIES OF MERCHANTABILITY, FITNESS FOR A PARTICULAR PURPOSE (AND THEIR EQUIVALENTS UNDER THE LAWS OF ANY JURISDICTION), OR INFRINGEMENT OF ANY PATENT, COPYRIGHT OR OTHER INTELLECTUAL PROPERTY RIGHT.

UNLESS EXPRESSLY APPROVED IN WRITING BY AN AUTHORIZED ST REPRESENTATIVE, ST PRODUCTS ARE NOT RECOMMENDED, AUTHORIZED OR WARRANTED FOR USE IN MILITARY, AIR CRAFT, SPACE, LIFE SAVING, OR LIFE SUSTAINING APPLICATIONS, NOR IN PRODUCTS OR SYSTEMS WHERE FAILURE OR MALFUNCTION MAY RESULT IN PERSONAL INJURY, DEATH, OR SEVERE PROPERTY OR ENVIRONMENTAL DAMAGE. ST PRODUCTS WHICH ARE NOT SPECIFIED AS "AUTOMOTIVE GRADE" MAY ONLY BE USED IN AUTOMOTIVE APPLICATIONS AT USER'S OWN RISK.

Resale of ST products with provisions different from the statements and/or technical features set forth in this document shall immediately void any warranty granted by ST for the ST product or service described herein and shall not create or extend in any manner whatsoever, any liability of ST.

ST and the ST logo are trademarks or registered trademarks of ST in various countries.

Information in this document supersedes and replaces all information previously supplied.

The ST logo is a registered trademark of STMicroelectronics. All other names are the property of their respective owners.

© 2008 STMicroelectronics - All rights reserved

STMicroelectronics group of companies

Australia - Belgium - Brazil - Canada - China - Czech Republic - Finland - France - Germany - Hong Kong - India - Israel - Italy - Japan - Malaysia - Malta - Morocco - Singapore - Spain - Sweden - Switzerland - United Kingdom - United States of America

www.st.com

