

# **RQA0008NXAQS**

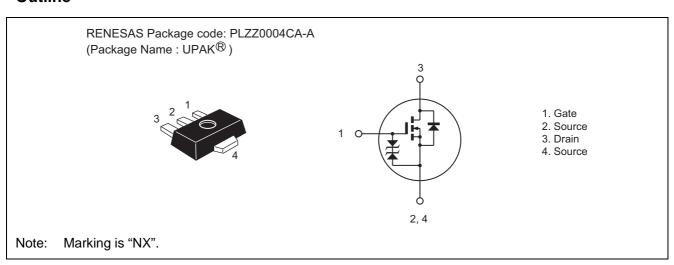
# Silicon N-Channel MOS FET

REJ03G1569-0100 Rev.1.00 Jul 04, 2007

### **Features**

- High Output Power, High Gain, High Efficiency
   Pout = +36 dBm, Linear Gain = 18 dB, PAE = 65% (f = 520 MHz)
- Compact package capable of surface mounting

### **Outline**



\*UPAK is a trademark of Renesas Technology Corp.

### **Absolute Maximum Ratings**

 $(Ta = 25^{\circ}C)$ 

Item	Symbol	Ratings	Unit
Drain to source voltage	V <sub>DSS</sub>	16	V
Gate to source voltage	$V_{GSS}$	±5	V
Drain current	I <sub>D</sub>	2.4	A
Channel dissipation	Pch <sup>note</sup>	10	W
Channel temperature	Tch	150	°C
Storage temperature	Tstg	-55 to +150	°C

Note: Value at Tc = 25°C

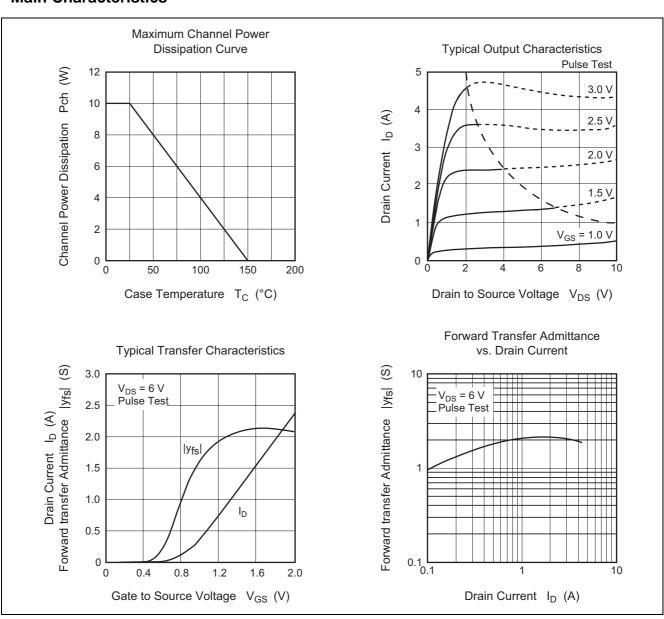
This device is sensitive to electro static discharge. An adequate careful handling procedure is requested.

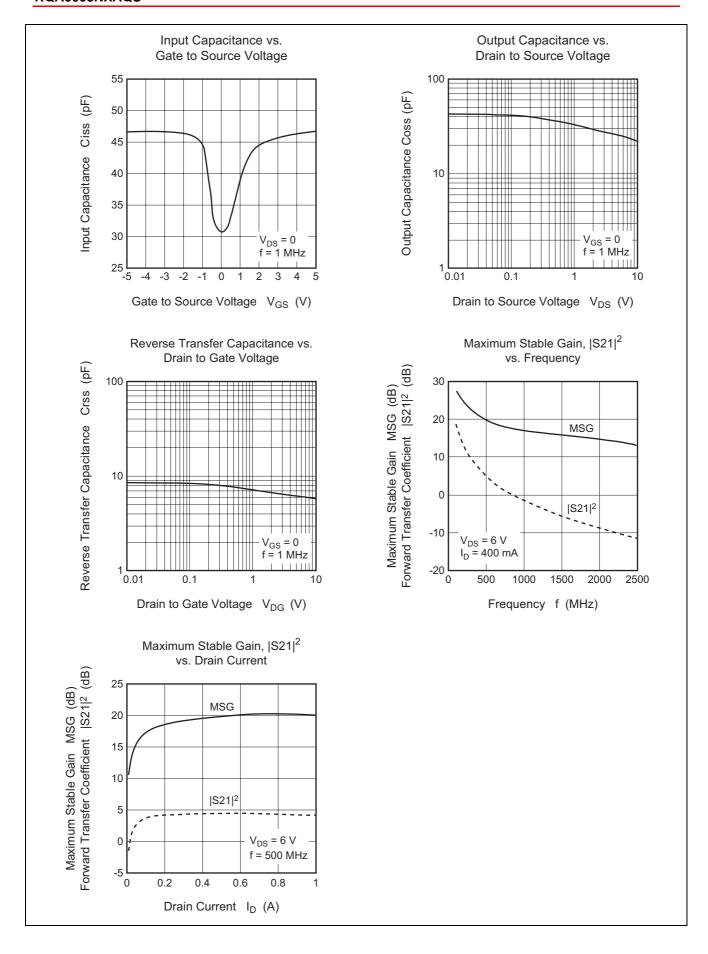
### **Electrical Characteristics**

 $(Ta = 25^{\circ}C)$ 

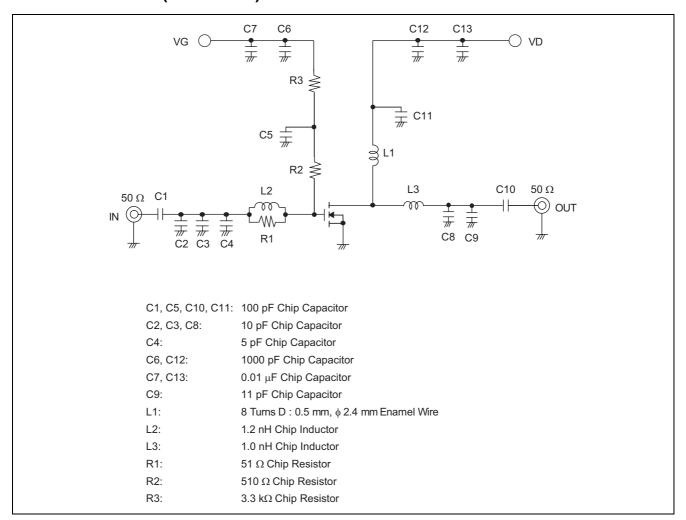
Item	Symbol	Min.	Тур	Max.	Unit	Test Conditions
Zero gate voltage drain current	I <sub>DSS</sub>	_	_	10	μΑ	$V_{DS} = 16 \text{ V}, V_{GS} = 0$
Gate to source leak current	I <sub>GSS</sub>		_	±2	μΑ	$V_{GS} = \pm 5 \text{ V}, V_{DS} = 0$
Gate to source cutoff voltage	$V_{GS(off)}$	0.15	0.4	0.8	V	$V_{DS} = 6 \text{ V}, I_{D} = 1 \text{ mA}$
Forward Transfer Admittance	yfs	1	2.4	_	S	$V_{DS} = 6 \text{ V}, I_{D} = 1.2 \text{ A}$
Input capacitance	Ciss	1	44	_	pF	$V_{GS} = 5 \text{ V}, V_{DS} = 0, f = 1 \text{ MHz}$
Output capacitance	Coss	1	25	_	pF	$V_{DS} = 6 \text{ V}, V_{GS} = 0, f = 1 \text{ MHz}$
Reverse transfer capacitance	Crss	1	6.0	_	pF	$V_{DG} = 6 \text{ V}, V_{GS} = 0, f = 1 \text{ MHz}$
Output Power	Pout	_	36	_	dBm	$V_{DS} = 6 \text{ V}, I_{DQ} = 400 \text{ mA}$
		_	3.98	_	W	f = 520 MHz, Pin = +20 dBm
Power Added Efficiency	PAE	_	65	_	%	

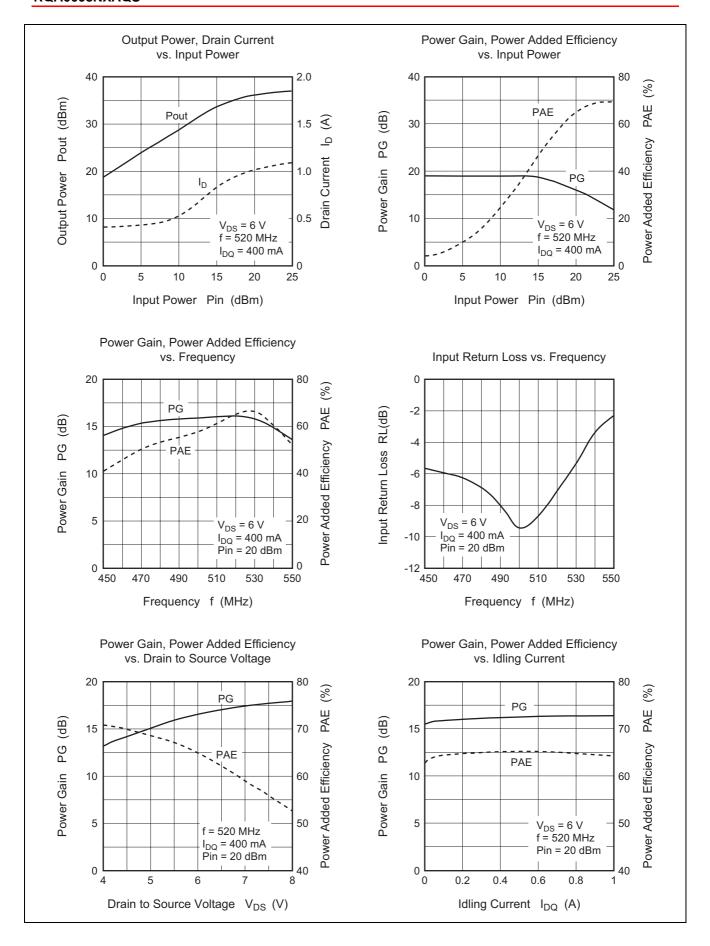
### **Main Characteristics**





## **Evaluation Circuit (f = 520 MHz)**



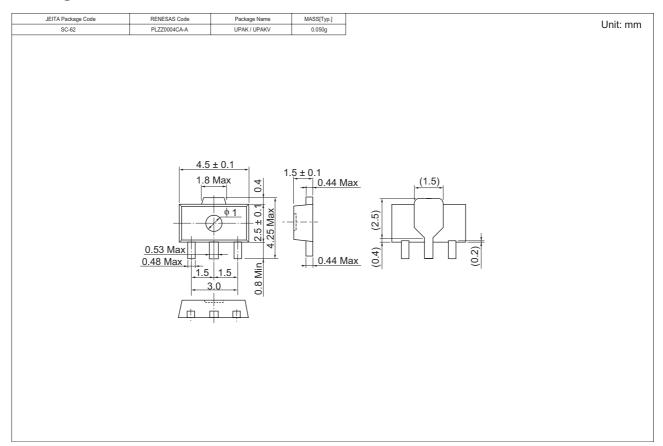


## **S** Parameter

 $(V_{DS} = 6 \text{ V}, I_{DQ} = 400 \text{ mA}, Z_0 = 50 \Omega)$ 

	5	<b>S</b> 11		S21		S12		\$22	
f (MHz)	MAG	ANG (deg.)	MAG	ANG (deg.)	MAG	ANG (deg.)	MAG	ANG (deg.)	
100	0.883	-170.0	8.48	84.9	0.021	-3.0	0.867	-175.4	
150	0.904	-175.7	5.46	80.1	0.021	-5.3	0.879	-177.3	
200	0.902	-178.2	4.13	72.6	0.021	-12.0	0.872	-178.5	
250	0.900	179.6	3.30	67.1	0.021	-16.5	0.872	-179.7	
300	0.898	177.8	2.75	61.6	0.021	-19.8	0.873	179.5	
350	0.898	176.2	2.34	56.2	0.020	-24.2	0.873	178.8	
400	0.897	174.8	2.04	50.9	0.020	-27.7	0.874	178.4	
450	0.898	173.4	1.80	45.7	0.020	-31.3	0.873	177.8	
500	0.899	172.3	1.61	40.7	0.020	-34.4	0.873	177.4	
550	0.900	171.2	1.46	35.5	0.019	-38.2	0.875	176.8	
600	0.900	170.1	1.33	30.5	0.019	-41.5	0.876	176.5	
650	0.899	169.0	1.22	25.5	0.019	-45.0	0.876	176.0	
700	0.899	167.9	1.13	20.5	0.019	-47.8	0.878	175.6	
750	0.899	166.9	1.04	15.6	0.018	-51.2	0.878	175.2	
800	0.898	165.8	0.97	10.6	0.018	-54.8	0.880	174.9	
850	0.899	164.7	0.91	5.7	0.018	-57.4	0.878	174.4	
900	0.901	163.7	0.85	0.9	0.018	-60.9	0.880	173.9	
950	0.903	162.7	0.80	-3.9	0.017	-63.5	0.882	173.5	
1000	0.903	161.8	0.75	-8.7	0.017	-66.5	0.883	173.1	
1050	0.903	160.8	0.71	-13.4	0.017	-69.3	0.884	172.6	
1100	0.905	159.8	0.68	-18.1	0.016	-71.9	0.883	172.1	
1150	0.906	158.8	0.64	-22.8	0.016	-74.8	0.886	171.6	
1200	0.907	157.8	0.61	-27.3	0.016	-76.8	0.888	171.2	
1250	0.909	156.8	0.58	-32.0	0.015	-79.6	0.891	170.8	
1300	0.911	155.8	0.55	-36.6	0.015	-81.9	0.893	170.4	
1350	0.912	154.9	0.52	-41.2	0.015	-84.1	0.896	170.0	
1400	0.912	154.0	0.50	-45.8	0.015	-86.2	0.897	169.5	
1450	0.912	153.1	0.48	-50.3	0.014	-88.6	0.898	169.1	
1500	0.913	152.1	0.46	-54.8	0.014	-90.2	0.900	168.7	
1550	0.914	151.2	0.44	-59.2	0.014	-92.6	0.900	168.4	
1600	0.915	150.3	0.42	-63.8	0.014	-94.1	0.902	167.8	
1650	0.916	149.4	0.40	-68.3	0.013	-95.9	0.903	167.4	
1700	0.915	148.5	0.39	-72.6	0.013	-97.6	0.904	167.0	
1750	0.914	147.6	0.38	-76.9	0.013	-99.0	0.904	166.4	
1800	0.913	146.7	0.36	-81.1	0.013	-100.8	0.906	165.8	
1850	0.915	145.7	0.35	-85.3	0.013	-102.2	0.909	165.5	
1900	0.920	144.5	0.34	-89.5	0.013	-103.9	0.909	165.0	
1950	0.923	143.3	0.33	-93.6	0.013	-105.8	0.910	164.5	
2000	0.925	142.3	0.31	-97.9	0.013	-107.2	0.911	163.9	
2050	0.926	141.4	0.30	-102.1	0.013	-108.7	0.913	163.5	
2100	0.928	140.5	0.29	-106.3	0.013	-109.9	0.914	163.0	
2150	0.929	139.6	0.28	-110.6	0.013	-112.2	0.916	162.4	
2200	0.930	138.7	0.27	-114.7	0.013	-112.8	0.917	161.8	
2250	0.932	137.8	0.27	-118.9	0.013	-114.9	0.921	161.5	
2300	0.931	137.1	0.26	-123.0	0.013	-116.5	0.921	161.0	
2350	0.930	136.3	0.25	-127.1	0.013	-118.5	0.921	160.5	
2400	0.926	135.5	0.24	-131.2	0.013	-120.2	0.924	159.9	
2450	0.920	134.4	0.24	-135.4	0.013	-121.9	0.924	159.5	
2500	0.922	133.3	0.24	-135.4	0.014	-121.9	0.923	159.5	
2000	0.920	133.3	0.23	-139.5	0.014	-123.1	0.921	159.0	

# **Package Dimensions**



# **Ordering Information**

Part Name	Quantity	Shipping Container
RQA0008NXTL-E	1000 pcs.	φ178 mm reel, 12 mm emboss taping

Note: For some grades, production may be terminated. Please contact the Renesas sales office to check the state of production before ordering the product.

Renesas Technology Corp. sales Strategic Planning Div. Nippon Bldg., 2-6-2, Ohte-machi, Chiyoda-ku, Tokyo 100-0004, Japan

- Renesas lechnology Corp. Sales Strategic Planning Div. Nippon Bldg., 2-6-2, Ohte-machi, Chiyoda-ku, Tokyo 100-0004, Japan Notes:

  1. This document is provided for reference purposes only so that Renesas customers may select the appropriate Renesas products for their use. Renesas neither makes warrantes or representations with respect to the accuracy or completeness of the information in this document nor grants any license to any intellectual property girbs to any other rights of representations with respect to the information in this document in this document of the purpose of the respect to the information in this document in the product data, diagrams, charts, programs, algorithms, and application circuit examples.

  3. You should not use the products of the technology described in this document for the purpose of military use. When exporting the products or technology described herein, you should follow the applicable export control laws and regulations, and procedures required by such laws and regulations, and procedures required to change without any plan protein. Before purchasing or using any Renesas products listed in this document, in the development is satisfied. The procedure is a such as that disclosed through our website, (http://www.renesas.com/)

  3. Renesas has a used reasonable care in compling the information included in this document, but requires and such as the subject of the products of the products of the p



### **RENESAS SALES OFFICES**

http://www.renesas.com

Refer to "http://www.renesas.com/en/network" for the latest and detailed information.

### Renesas Technology America, Inc.

450 Holger Way, San Jose, CA 95134-1368, U.S.A Tel: <1> (408) 382-7500, Fax: <1> (408) 382-7501

Renesas Technology Europe Limited
Dukes Meadow, Millboard Road, Bourne End, Buckinghamshire, SL8 5FH, U.K.
Tel: <44> (1628) 585-100, Fax: <44> (1628) 585-900

Renesas Technology (Shanghai) Co., Ltd.
Unit 204, 205, AZIACenter, No.1233 Lujiazui Ring Rd, Pudong District, Shanghai, China 200120 Tel: <86> (21) 5877-1818, Fax: <86> (21) 6887-7898

Renesas Technology Hong Kong Ltd.
7th Floor, North Tower, World Finance Centre, Harbour City, 1 Canton Road, Tsimshatsui, Kowloon, Hong Kong Tel: <852> 2265-6688, Fax: <852> 2730-6071

**Renesas Technology Taiwan Co., Ltd.** 10th Floor, No.99, Fushing North Road, Taipei, Taiwan Tel: <886> (2) 2715-2888, Fax: <886> (2) 2713-2999

Renesas Technology Singapore Pte. Ltd.
1 Harbour Front Avenue, #06-10, Keppel Bay Tower, Singapore 098632 Tel: <65> 6213-0200, Fax: <65> 6278-8001

Renesas Technology Korea Co., Ltd. Kukje Center Bldg. 18th Fl., 191, 2-ka, Hangang-ro, Yongsan-ku, Seoul 140-702, Korea Tel: <82> (2) 796-3115, Fax: <82> (2) 796-2145

Renesas Technology Malaysia Sdn. Bhd
Unit 906, Block B, Menara Amcorp, Amcorp Trade Centre, No.18, Jalan Persiaran Barat, 46050 Petaling Jaya, Selangor Darul Ehsan, Malaysia Tel: <603> 7955-9390, Fax: <603> 7955-9510