

Vishay Semiconductors

Small Signal Switching Diodes, High Voltage

Features

- Silicon Epitaxial Planar Diodes
- · Saving space
- · Hermetic sealed parts
- Fits onto SOD323 / SOT23 footprints
- Electrical data identical with the devices BAV100...BAV103 / BAV200...BAV203
- Lead (Pb)-free component
- Component in accordance to RoHS 2002/95/EC and WEEE 2002/96/EC





Applications

· General purposes

Mechanical Data

Case: MicroMELF Glass case Weight: approx. 12 mg Cathode Band Color: Black **Packaging Codes/Options:**

TR3 / 10 k per 13" reel (8 mm tape), 10 k/box TR / 2.5 k per 7" reel (8 mm tape), 12.5 k/box

Parts Table

Part	Type differentiation	Ordering code	Remarks	
BAV300	V _{RRM} = 60 V	BAV300-TR3 or BAV300-TR	Tape and Reel	
BAV301	V _{RRM} = 120 V	BAV301-TR3 or BAV301-TR	Tape and Reel	
BAV302	V _{RRM} = 200 V	BAV302-TR3 or BAV302-TR	Tape and Reel	
BAV303	V _{RRM} = 250 V	BAV303-TR3 or BAV303-TR	Tape and Reel	

Absolute Maximum Ratings

T_{amb} = 25 °C, unless otherwise specified

Parameter	Test condition	Part	Symbol	Value	Unit
Peak reverse voltage		BAV300	V _{RRM}	60	V
		BAV301	V _{RRM}	120	V
		BAV302	V _{RRM}	200	V
		BAV303	V _{RRM}	250	V
Reverse voltage		BAV300	V _R	50	V
		BAV301	V _R	100	V
		BAV302	V _R	150	V
		BAV303	V _R	200	V
Forward continuous current			I _F	250	mA
Peak forward surge current	$t_p = 1 \text{ s, } T_j = 25 ^{\circ}\text{C}$		I _{FSM}	1	Α
Forward peak current	f = 50 Hz		I _{FM}	625	mA

Document Number 85545

Rev. 1.9, 07-Mar-06

BAV300 / 301 / 302 / 303

Vishay Semiconductors



Thermal Characteristics

 T_{amb} = 25 °C, unless otherwise specified

Parameter	Test condition	Symbol	Value	Unit
Junction to ambient air	mounted on epoxy-glass hard tissue, Fig. 4 35 μm copper clad, 0.9 mm ² copper area per electrode	R _{thJA}	500	K/W
Junction temperature		T _j	175	°C
Storage temperature range		T _{stg}	- 65 to + 175	°C

Electrical Characteristics

 T_{amb} = 25 °C, unless otherwise specified

Parameter	Test condition	Part	Symbol	Min	Тур.	Max	Unit
Forward voltage	I _F = 100 mA		V _F			1000	mV
Reverse current	V _R = 50 V	BAV300	I _R			100	nA
	V _R = 100 V	BAV301	I _R			100	nA
	V _R = 150 V	BAV302	I _R			100	nA
	V _R = 200 V	BAV303	I _R			100	nA
	$T_j = 100 ^{\circ}\text{C}, V_R = 50 ^{\circ}\text{V}$	BAV300	I _R			15	μΑ
	T _j = 100 °C, V _R = 100 V	BAV301	I _R			15	μΑ
	T _j = 100 °C, V _R = 150V	BAV302	I _R			15	μΑ
	T _j = 100 °C, V _R = 200V	BAV303	I _R			15	μΑ
Breakdown voltage	$I_R = 100 \mu A, t_p/T = 0.01,$ $t_p = 0.3 \text{ ms}$	BAV300	V _(BR)	60			V
	$I_R = 100 \mu A, t_p/T = 0.01,$ $t_p = 0.3 \text{ ms}$	BAV301	V _(BR)	120			V
		BAV302	V _(BR)	200			V
		BAV303	V _(BR)	250			V
Diode capacitance	V _R = 0, f = 1 MHz		C _D		1.5		pF
Differential forward resistance	I _F = 10 mA		r _f		5		Ω
Reverse recovery time	$I_F = I_R = 30 \text{ mA}, i_R = 3 \text{ mA},$ $R_L = 100 \Omega$		t _{rr}			50	ns

www.vishay.com

Document Number 85545

Rev. 1.9, 07-Mar-06

Vishay Semiconductors

Typical Characteristics

T_{amb} = 25 °C, unless otherwise specified

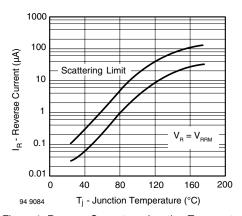


Figure 1. Reverse Current vs. Junction Temperature

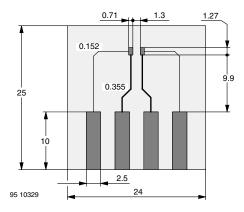


Figure 4. Board for R_{thJA} definition (in mm)

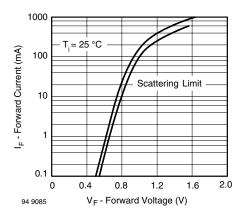


Figure 2. Forward Current vs. Forward Voltage

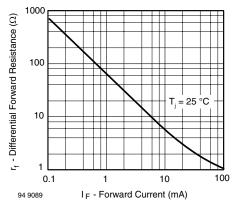


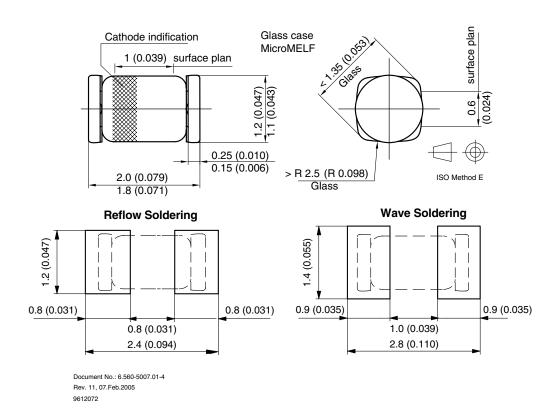
Figure 3. Differential Forward Resistance vs. Forward Current

BAV300 / 301 / 302 / 303

Vishay Semiconductors



Package Dimensions in mm (Inches)





Vishay Semiconductors

Ozone Depleting Substances Policy Statement

It is the policy of Vishay Semiconductor GmbH to

- 1. Meet all present and future national and international statutory requirements.
- 2. Regularly and continuously improve the performance of our products, processes, distribution and operating systems with respect to their impact on the health and safety of our employees and the public, as well as their impact on the environment.

It is particular concern to control or eliminate releases of those substances into the atmosphere which are known as ozone depleting substances (ODSs).

The Montreal Protocol (1987) and its London Amendments (1990) intend to severely restrict the use of ODSs and forbid their use within the next ten years. Various national and international initiatives are pressing for an earlier ban on these substances.

Vishay Semiconductor GmbH has been able to use its policy of continuous improvements to eliminate the use of ODSs listed in the following documents.

- 1. Annex A, B and list of transitional substances of the Montreal Protocol and the London Amendments respectively
- 2. Class I and II ozone depleting substances in the Clean Air Act Amendments of 1990 by the Environmental Protection Agency (EPA) in the USA
- 3. Council Decision 88/540/EEC and 91/690/EEC Annex A, B and C (transitional substances) respectively.

Vishay Semiconductor GmbH can certify that our semiconductors are not manufactured with ozone depleting substances and do not contain such substances.

> We reserve the right to make changes to improve technical design and may do so without further notice.

Parameters can vary in different applications. All operating parameters must be validated for each customer application by the customer. Should the buyer use Vishay Semiconductors products for any unintended or unauthorized application, the buyer shall indemnify Vishay Semiconductors against all claims, costs, damages, and expenses, arising out of, directly or indirectly, any claim of personal damage, injury or death associated with such unintended or unauthorized use.

Vishay Semiconductor GmbH, P.O.B. 3535, D-74025 Heilbronn, Germany

Document Number 85545 www.vishay.com Rev. 1.9, 07-Mar-06



Vishay

Disclaimer

All product specifications and data are subject to change without notice.

Vishay Intertechnology, Inc., its affiliates, agents, and employees, and all persons acting on its or their behalf (collectively, "Vishay"), disclaim any and all liability for any errors, inaccuracies or incompleteness contained herein or in any other disclosure relating to any product.

Vishay disclaims any and all liability arising out of the use or application of any product described herein or of any information provided herein to the maximum extent permitted by law. The product specifications do not expand or otherwise modify Vishay's terms and conditions of purchase, including but not limited to the warranty expressed therein, which apply to these products.

No license, express or implied, by estoppel or otherwise, to any intellectual property rights is granted by this document or by any conduct of Vishay.

The products shown herein are not designed for use in medical, life-saving, or life-sustaining applications unless otherwise expressly indicated. Customers using or selling Vishay products not expressly indicated for use in such applications do so entirely at their own risk and agree to fully indemnify Vishay for any damages arising or resulting from such use or sale. Please contact authorized Vishay personnel to obtain written terms and conditions regarding products designed for such applications.

Product names and markings noted herein may be trademarks of their respective owners.

Revision: 18-Jul-08

Document Number: 91000 www.vishay.com