

- Miniature 11.4 x 9.6 x 4.7mm SMD package
- Wide frequency range: 1.25MHz to 156.0MHz
- Supply voltage 2.8, 3.0, 3.3 or 5.0 Volts
- Frequency stability from ±1ppm over -30 to +75°C

DESCRIPTION

EM64T series TCXOs are packaged in a miniature 6 pad ceramic SMD package. With squarewave (CMOS) output, tolerances are available from ± 1.0 ppm over -30° to +75°C. The part has a 0.01µF decoupling capacitor built in.

SPECIFICATION

Product Series Code TCXO [.]	FM64T			
VCTCXO:	VEM64T			
Frequency Range:	1.25MHz to 156.0MHz			
Output Waveform:	Squarewave, HCMOS			
Initial Calibration Tolerance:	<±1.0ppm at +25°±2°C			
Standard Frequencies:	10.0, 12.8, 13.0, 14.4, 15.36, 16.384, 19.2, 19.440, 19.68, 25.0, 20.0, 27.0, 38.880, 40.0, 77.760, 125.0, 155.520 (Partial list)			
Operating Temperature Range:	See table			
Frequency Stability				
vs. Ageing: vs. Voltage Change: vs. Load Change: vs. Reflow (SMD type):	±1.0 ppm max. first year ±0.3 ppm max. ±5% change ±0.3 ppm max. ±10% change ±1.0ppm max. for one reflow (Measured after 24 hours)			
Mechanical Frequency Tuning:	±3ppm minimum			
Supply Voltage:	+2.8, +3.0, +3.3 or +5.0V (See table)			
Output Logic Levels:	Logic High: 90% Vdd min. Logic Low: 10% Vdd max.			
Rise and Fall Times:	10ns max.			
Duty Cycle:	50%±10% standard, 50%±5% option			
Start-up Time:	5ms typical, 10ms max.			
Current Consumption:	See table below			
Output Load:	15pF			

FREQUENCY STABILITY

Storage Temperature:


Frequency St	tability (ppm)	±0.5	±1.0	±1.5	±2.0	±2.5
Temperature Range (°C)	0~+50	ASK	~	✓	~	~
	-10 ~ +60	x	~	~	~	~
	-20 ~ +70	x	x	✓	~	~
	-30 ~ +75	x	x	x	~	~
	-40 ~ +85	x	x	x	x	~

-55~+125°C

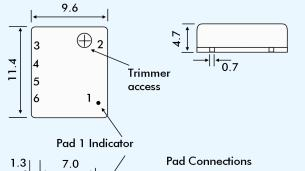
VEM64T VOLTAGE CONTROL SPECIFICATION

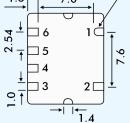
Control Voltage:	Standard = +1.5±1.0Volts for all input voltages. (Contact technical sales if +2.5±2.0 Volts is required.)
Frequency Deviation:	± 6.0 ppm min. (Vcon = $+4.5V \pm 1.0V$)
Slope Polarity:	Positive (increase of control voltage increases output frequency.)
Input Impedance:	50kΩ minimum
Modulation Bandwidth:	20kHz minimum
Linearity:	±10% maximum

HCMOS, 6 pad SMD, MHz Range



EM64T - OUTLINES AND DIMENSIONS





- 1 Ground
- 2 Ground
- 3 Output
- 4 Ground
- 5 Not connected or
- Voltage Control for VCTCXO 6 Supply Voltage

INPUT VOLTAGE & CURRENT CONSUMPTION

Input Voltage/ Frequency	+2.8V	+3.0	+3.3V	+5.0 V	
8.192MHz	2mA	2mA		5mA	
10.0MHz	3mA	4mA		7mA	
77.760MHz	14mA	17mA		32mA	
155.520MHz	26mA	35mA		50mA	

SSB PHASE NOISE at 25°C

Offset		10Hz	100Hz	1kHz	10kHz	100kHz
Part = M64T33	at 10.0Mhz (dBc/Hz)	-115	-135	-148	-152	-155
	at 155.250Mhz (dBc/Hz)	-72	-110	-125	-132	-125

PART NUMBERING PROCEDURE

