
104-DIO-485 & 104-DIO-245

48 or 24 Lines of PC/104 DIGITAL I/O WITH COS



KEY FEATURES:

- 48 or 24 parallel lines of 82C55 digital I/O with tristate buffers prevent unintended control of external equipment
- IRQ on input change of state (COS) eliminates the need for constant polling
- High sink/source current 64mA/32mA
- I/O pulled up to 5V for contact monitoring
- Compatible with Opto-22 and other industry standard I/O racks

FACTORY OPTIONS:

- 82C54 with three 16-bit counter/timers for event counting, frequency output, pulse width and frequency measurement
- 0 to 70°C and -40 to +85°C versions available
- Economy version without COS feature
- Pull-down resistors on I/O lines
- Vertical I/O connector pins

The 104-DIO-48S and 104-DIO-24S provide a total of 48 or 24 lines of digital I/O with counter/timer for PC/104-based data acquisition. This low-cost, highperformance, reliable board features Change of State (COS) detection on userselected ports, allowing the board to generate an interrupt port by port. Since one READ determines the data, there is no need for constant polling, which greatly reduces processor overhead and allows applications to run more smoothly.

The 104-DIO-48S board uses two 82C55A chips to provide a computer interface to the 48 I/O lines. Each chip provides two 8-bit ports and two 4-bit ports with software programmable direction. Each I/O line is buffered and capable of sourcing 32mA or sinking 64mA. Pull-ups to 5V are provided for contact monitoring. Optionally available is an 82C54 chip that includes three 16-bit counter/timers factory configured in an optimal module for use as event counters, frequency output, pulse width, and frequency measurement. Connections are made via two industrystandard 50-pin headers plus one ten-pin header for the optional counter/timer.

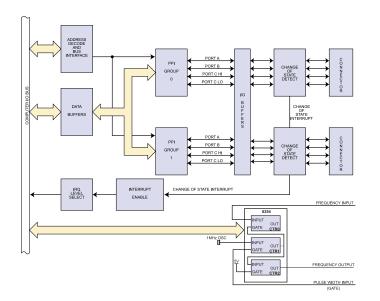
SOFTWARE

The 104-DIO-48S is supported for use in most operating systems and includes a free DOS, Linux and Windows 95/98/Me/ NT/2000/XP/2003 compatible software package. This includes sample programs and source code in "C" and Pascal for DOS, and Visual Basic, Delphi, C++ Builder, and Visual C++ for Windows. Also included is a graphical setup program in Windows. Embedded OS support includes Windows XPe and CE. Linux support includes installation files and basic samples for programming from any user level via an open source kernel driver.



48 or 24 Lines of PC/104 DIGITAL I/O WITH COS

Block Diagram & Pin Configuration

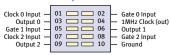


	1	I/O HEADER
Port C Hi Port C Hi Port C Hi Port C Lo Port C Lo Port C Lo Port C Lo Port B Port A Port A Po	PC7 — PC6 — PC3 — PC3 — PC3 — PC1 — PC1 — PB7 — PB8 — PB4 — PB3 — PB2 — PB4 — PB3 — PA5 — PA3 —	01 02 — GND 03 04 — GND 05 06 — GND 07 08 — GND 09 10 — GND 11 12 — GND 13 14 — GND 15 16 — GND 17 18 — GND 23 24 — GND 25 26 — GND 27 28 — GND 31 34 — GND 35 36 — GND 37 38 — GND 39 40 — GND 41 42 — GND 45 — 44 — GND 47 — 48 — GND

Counter/Timers

Chip

CTR/TIMER



Specifications

Digital I/O	
Chip	82C55A (each supports 24 lines)
Number of I/O lines	48 or 24 TTL/CMOS compatible
Direction	Programmable as inputs or outputs in two groups of 4 and 8 per 82C55A
Sink and source current	64mA and 32mA respectively
Pullup resistors	10K all input lines with optional pull-downs
Change of state detection (COS)	Port by port selectable on rising and falling edge
Throughput	Up to 1 Megabyte per second
Power output	Re-settable fused +5V at 500mA per 50-pin connector

Interrupts

Number of interrupts	11
Interrupt requests	IRQ's 3-7, 9-12, 14, 15
Interrupt sources	Counter/timer outputs, external interrupt input, or DIO lines with change of state detection enabled by software

Counter/timers 3 x 16 bit 10MHz Maximum input frequency **On-board time-base** 1MHz Signal type TTL Input voltage Logic low: -0.5V min, 0.8V max; Logic high: 2.0V min, 5.0V max Output voltage Logic low: 0.0V min, 0.4V max; Logic high: 3.0V min, 5.0V max General **Power required** +5V at 50mA typical, all outputs open Operating temperature 0 to 70°C, optional -40 to +85°C, all versions -50 to 120°C Storage temperature **Operating humidity** 5% to 95% RH, non-condensing

Type 82C54

Ordering Guide

104-DIO-48S	48 lines of digital I/O with change of state detection	
104-DIO-24S	24 lines of digital I/O with change-of-state detection	



Advanced Digital Logic, Inc. 4411 Morena Blvd. Suite 101 San Diego, CA 92117 Email: sales@adlogic-pc104.com Website: www.adlogic-pc104.com Tel: (858) 490-0597 Fax: (858) 490-0599