

Luminaires may be altered for design improvements or discontinued without prior notice.

**LUMINIS** [ USA ] - 3555 NW 53rd Court, Fort Lauderdale, FL.33309 **LUMINIS** [ Canada ] - 87 C Brunswick D.D.O. Q.C. Canada H9B 2J5

Tel: 954 .717 .4155 Fax: 954 . 717 .4157 Toll free: 888 .401 .6999

Web: www.luminis.com. Sept. 2006 Rev.Feb.2007

# **Emergency battery back-up**

**EM42 EM242** One lamp: Two lamp: 26w: 450 Lmns.. 26w / 32w 32w: 575 Lmns. 750 Lmns. 42w: 750 Lmns. Time: 90 Mnts -120/277V / T 0° C

Note:

\*Unless otherwise specified, test switch and indicator light are installed with luminaires at all times.
\* Standard factory prewiring for

Unswitched luminaire.

Optional:

Switched luminaire wired for \* EM42S external wall switch control. \* EM242S To be specified if required.

For 57w & 70w:

(Remote installation only) Consult factory

Note: Overall luminaire height will increase by 2" (50) to accommodate battery back-up

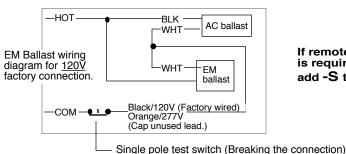
# Quartz lamp restrike

Option: QRS



Quartz restrike standby lamp kit. When power failure is restored, it will energize temporary Quartz lamp with progressive dimming until full H.I.D light output is produced.

max.100w DC bayonet type. (Lamp is not included.) Not Applicable with CFL lamps.



If remote test switch is required, please add -S to option

# **Electronic dimming ballast**

Dimming specification



Specifyin			
120V	277V	N0. of lamps	
DM1-120	DM1-277	1X26/32/42W	
DM2-120	DM2-277	2X26W	
2DM2-120	2DM2-277	4X26W	
DM3-120	DM3-277	2X32/42W	
DM3-120	DM3-277	1X57/70W	
DM4-120	DM4-277	2X57/70W	
2DM3-120	2DM3-277	4X32/42W	
3DM3-120	3DM3-277	6X32/42W	
DM5-120	DM5-277	4X57/70W	

Standard dimming ballast MARK X 60HZ / EOL protection Dimming;5-100% Min. start. temp. 10°C (50°F) Burn lamps 100 hrs at full light output before dimming.

# Quartz lamp emergency socket

Option: QS



Quartz lamp socket for external 120V emergency power input. Separate 120V dedicated wiring is included. max.100 W DC bayonet type. (Lamp is not included.)

Not Applicable with CFL lamps.

### Pulse start ballast

Note: Add suffix PS to selected lamp wattage.

Use of pulse start lamp and ballast combination requires a lens enclosure with the luminaire. Please check with compatible luminaire lens option.

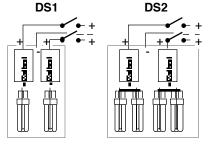
Note: Some pulse start lamps may be available as protected lamp version to eliminate the lens enclosure. If required, please contact factory to verify availability and compatibility.

# **Dual switching**

Luminaires ballasts are wired for external switching control.

**DS1**: Luminaires with 2 lamps individually externally controlled.

DS2: Luminaires with 4 lamps or more are externally controlled by set of 2 lamps.(for other lamp groupings, please consult factory)



DS2: Luminaire ballast housing length and stem size may be increased to accomodate required number of ballasts.

DS1-26: DS2-26: DS1-42: DS2-42: DS1-70: DS2-70: DS1-120: DS2-120: DS2-642: DS2-842:	Dual single lamp switching 26W Dual lamp switching by pair 2x26W Dual single lamp switching 32W or 42W Dual lamp switching by pair 2x32W or 2X42W Dual single lamp switching 57W or 70W Dual lamp switching by pair 2x57W or 2X70W Dual single lamp switching 85W or 120W Dual lamp switching by pair 2x85W or 2x120W Dual lamp switching by pair 2x32W or 2X42W Dual lamp switching by pair 2x32W or 2X42W
DS2-842: DS2-657:	Dual lamp switching by pair 2x32W or 2X42W Dual lamp switching by pair 2x57W or 2X70W

Luminaires may be altered for design improvements or discontinued without prior notice.

LUMINIS [ USA ] - 3555 NW 53rd Court, Fort Lauderdale, FL.33309 LUMINIS [ Canada ] - 87 C Brunswick D.D.O. Q.C. Canada H9B 2J5 Tel: 954 .717 .4155 Fax: 954 . 717.4157 Toll free: 888 .401 .6999

Web: www.luminis.com. Sept. 2006 Rev.Feb.2007

# Slope ceiling adaptor

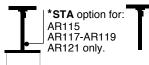


Option: SW45

45° hang straight ball swivel for 5/8" dia. suspension stem.

Option: SB45

45° hang straight ball swivel for 5/8" dia. suspension stem. with adaptor plate for AR115 AR117 - AR119 - AR121 series Longer suspension stem



Stems can be cut on site

and re-threaded externally (Tap size 1/4-18)

Option

\*STA36: 36" lg.X5/8" O.D. suspension stem.

STM60 \*STA60: 60" lg.X5/8" O.D. suspension stem. 80" lg. X5/8" O.D. STM80 \*STA80:

suspension stem.

For other factory cut to size length add suffix -STM with desired length to

catalog# max.120"

# Suspension power cord



Note: cable size and type may change at factory discretion upon availability, to accomodate required wiring.

Option: SPW (White) SPB (Black)

3/18 X 36"lg. power cord with adjustable aircraft cable.

SPB Black power cable only with options EM42 / EM42S EM242 / EM242S QS / DS/ DS2

Spiral suspension power cord

Option: TCW (White) TCB (Black)

3/18 Spiral power cord Max. 277V Standard extended length: 3ft. Not applicable when using options

EM42 / EM42S EM242 / EM242S QS / DS/ DS2

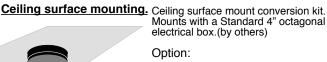
# Safety suspension cable



Option: STC

Safety aircraft suspension cable, for applications with earthquake regulations. Căbles extends 18" beyond

(Secured to building structure)



Max. watts: C.F.L: 2x42w H.I.D: 100w **CK12** 

Max. watts: C.F.L: 2x70w **CK16** H.I.D: 100w

### **Optional lens:**

# Luminous blue edge lens



**LBL** 

15" Dia. Kronos replacement frosted lens with luminous blue clear edging.

Option:



Frosted

L18F:

Frosted acrylic full lens enclosure. (Kronos KR series)

L11: Clear lens (Prisma Nova 12)

L12: Clear lens (Prisma 12)

Clear



L16: Clear lens (Prisma 16)

L17: Clear lens (Prisma Nova 16)

L21: Clear lens (Prisma Nova 24)

L22: Clear lens (Prisma 24)

# Conduit adaptor



3/4" NPT Female Threaded adaptor

(Electrical conduit and other support hardware by others)

Option:

TA

# Cross guard ring

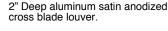


Option:

CLA: Satin anodized.

3/16" thick aluminum cross guard ring. Available with Kronos series only.

# Cross blade louver



# Option:



LB12: Satin anodized 12" LB16: Satin anodized 16"

LB22: Satin anodized 21"

# Optional damp location conversion kit:



DA:

Damp location converter glass cover

Luminaires may be altered for design improvements or discontinued without prior notice.

LUMINIS [ USA ] - 3555 NW 53rd Court, Fort Lauderdale, FL.33309 LUMINIS [ Canada ] - 87 C Brunswick D.D.O. Q.C. Canada H9B 2J5 Tel: 954 .717 .4155 Fax: 954 • 717 • 4157 Toll free: 888 .401 .6999

Web: www.luminis.com. Sept. 2006 Rev.Feb.2007

# Wire Guard



Option:

Prisma 16 series GL16 GL22 Prisma 22 series

Galvanized wire guard with concentric rings

# Clear prismatic conical drop lens



Option:

D12: Clear lens (Prisma 12) D16: Clear lens (Prisma 16) Clear lens (Prisma 22) D22:

D12T: Clear lens (Prisma Nova 12) D16T: Clear lens (Prisma Nova 16) D22T: Clear lens (Prisma Nova 22)

# **Diffuser trim**

Option:

Aluminum diffuser trim 12" x 3 1/2" high BA12 Satin anodized aluminum trim.

BC12 Painted aluminum trim same color as luminaire.

Aluminum diffuser trim 16" x 5 1/2" high BA16 Satin anodized aluminum trim.

BC16 Painted aluminum trim.

Aluminum diffuser trim 21" x 61/2" high **BA22** Satin anodized aluminum trim.

# **Reflector finish**



Option:

Inside reflector: Semi-specular

Outside reflector: Same color as luminaire

RP2 Prisma 12 & Prisma Nova 12 RP6 Prisma 16 & Prisma Nova 16 Prisma 22 & Prisma Nova 22 RP8

RP9 Kronos & Torx

# Alternate inner diffuser



Alternate inner diffuser for PR1630 series.

Option:

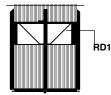
CR12:

12" dia. inner vibrant red diffuser.

CY12:

12" dia. vibrant yellow inner diffuser.

# Alternate Up light reflector finish (Aramis AR101 series) BC22 Painted aluminum trim.



### RD1:

White enamel indirect reflector. All other visible metal parts as per specified color.

# Frosted prismatic diffuser



Option: W12

Frosted 12" dia. prismatic lens diffuser.

W16

Frosted 16" dia. prismatic lens diffuser.

**W22** 

Frosted 21" dia. prismatic lens diffuser.

# Non compatible options

- (DS1/DS2) Dual switching with (DM) Dimming ballast
- (DS1/DS2) Dual switching with (EM) Emergency battery
- (DM) Dimming ballast (EM) Emergency battery
- QS or QRS option with compact fluo. lamps.

	1	1	Lamps & ball	ast compatibility				ANGL	
Compact Fluorescent	Lamp Watts	Lamp base	Ballast Volts		Lamp watts	L		ANSI Code	
	26W	G24Xq3	120/277		39W	T6	Enclosed rated (G12 base)M130		
	32W	G24Xq3	120/277		39W	PAR20	Open rated (Med.base)	M130	
	42W	G24Xq4	120/277	롈	50W	ED17	Open rated (Med.base)	M110/M148	
	57W	G24Xq5	120/277	<b>.</b>	70W	PAR30L	Open rated (Med.base)	M198/M143	
	70W	G24Xq6	120/277	Metal Metal	70W	ED17	Open rated (Med.base)	M198/M143	
	85W	2G8-1	120	鄞	70W	T6	Enclosed rated (G12 base) M139		
	120W	2G8-1	120		100W	ED17	Open rated (Med.base)	M90/M140	
Note:			Requires lens	150W	ED17	Open rated (Med.base)	M102/M142		
Enclosed rated lamps require a lens enclosu				enclosure option	175W	ED17	Enclosed rated (Med.base	e) M57	
protection with the luminaire. Enclosed rated lamps will not fit with open rated sockets.				250W	ED28	Open rated (Mog.base)	M58		
				400W	ED37	Open rated (Mog.base)	M59		
Luminaires may be altered for design improvements or discontinued without prior notice.									

LUMINIS [ USA ] - 3555 NW 53rd Court, Fort Lauderdale, FL.33309 Tel: 954 .717 .4155 Fax: 954 . 717.4157 Web: www.luminis.com. LUMINIS [ Canada ] - 87 C Brunswick D.D.O. Q.C. Canada H9B 2J5 Toll free: 888 .401 .6999 Sept. 2006 Rev. July 2007