

Low Cost Six-Way Power Divider 824 – 960 MHz

Rev. V2

#### **Features**

- Small Size, Low Profile
- Superior Repeatability (Lot-to-Lot Variation)
- Typical Isolation 25 dB
- Typical Insertion Loss 0.8 dB
- Low Cost
- Lead-Free SOIC-16 Package
- 100% Matte Tin Plating over Copper
- Halogen-Free "Green" Mold Compound
- 260°C Reflow Compatible
- RoHS\* Compliant Version of DS56-0005

## **Description**

M/A-COM's MAPDCC0019 is an IC-based monolithic power divider in a low cost SOIC-16 plastic package. The 6-way power divider is ideally suited for applications where PCB real estate is at a premium and part count reduction and cost are critical. Typical applications include base station switching networks and other cellular equipment, including subscriber units. Available in Tape and Reel.

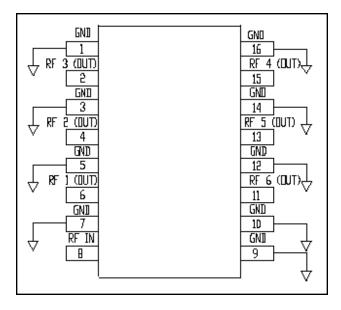
The MAPDCC0019 is fabricated using a passiveintegrated circuit process. The process features fullchip passivation for increased performance and reliability.

# **Ordering Information**

Part Number	Package
MAPDCC0019	Bulk Packaging
MAPDCC0019-TR	1000 piece reel
MAPDCC0019-TB	Sample Test Board

Note: Reference Application Note M513 for reel size information.

# Functional Block Diagram<sup>1</sup>



1. All unused pins must be RF and DC grounded.

## **Pin Configuration**

Pin No.	Function	Pin No.	Function
1	GND	9	GND
2	RF 3 (OUT)	10	GND
3	GND	11	RF 6 (OUT)
4	RF 2 (OUT)	12	GND
5	GND	13	RF 5 (OUT)
6	RF 1 (OUT)	14	GND
7	GND	15	RF 4 (OUT)
8	RF IN	16	GND

<sup>\*</sup> Restrictions on Hazardous Substances, European Union Directive 2002/95/EC.

<sup>•</sup> North America Tel: 800.366.2266 • Europe Tel: +353.21.244.6400

India Tel: +91.80.4155721
China Tel: +86.21.2407.1588
Visit www.macomtech.com for additional data sheets and product information.



Low Cost Six-Way Power Divider 824 – 960 MHz

Rev. V2

# Electrical Specifications: $T_A = 25$ °C, $Z_0 = 50\Omega$

Parameter	Units	Min	Тур	Max
Insertion Loss above 7.8 dB	dB	_	0.8	1.2
Isolation	dB	20	25	_
VSWR Input Output	_		1.4:1 1.3:1	1.8:1 1.5:1
Amplitude Balance	dB	_	0.5	0.9
Phase Balance	Deg.	_	4	8

# **Absolute Maximum Ratings <sup>2,3</sup>**

Parameter	Absolute Maximum
Input Power⁴	1 W CW
Operating Temperature	-40°C to +85°C
Storage Temperature	-65°C to +150°C

- 2. Exceeding any one or combination of these limits may cause permanent damage to this device.
- M/A-COM does not recommend sustained operation near these survivability limits.
- 4. With internal load dissipation of 0.125 W maximum.

## **Handling Procedures**

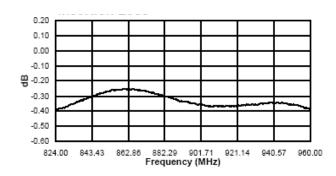
Please observe the following precautions to avoid damage:

## **Static Sensitivity**

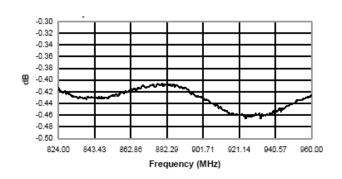
GMIC Circuits are sensitive to electrostatic discharge (ESD) and can be damaged by static electricity. Proper ESD control techniques should be used when handling these devices.

## **Typical Performance Curves**

#### Insertion Loss vs. Frequency



#### Amplitude Imbalance vs. Frequency



India Tel: +91.80.4155721
China Tel: +86.21.2407.1588
Visit www.macomtech.com for additional data sheets and product information.

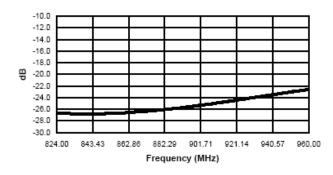


Low Cost Six-Way Power Divider 824 - 960 MHz

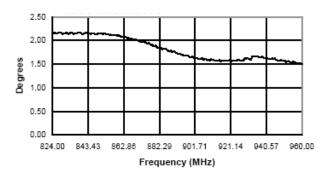
Rev. V2

# **Typical Performance Curves**

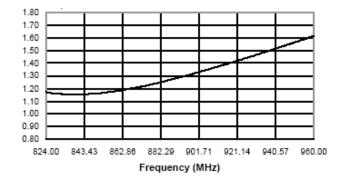
#### Isolation vs. Frequency



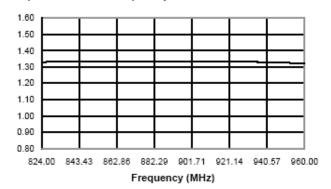
#### Phase Imbalance vs. Frequency



#### Input VSWR vs. Frequency



#### Output VSWR vs. Frequency



- India Tel: +91.80.4155721
  - China Tel: +86.21.2407.1588 Visit www.macomtech.com for additional data sheets and product information.

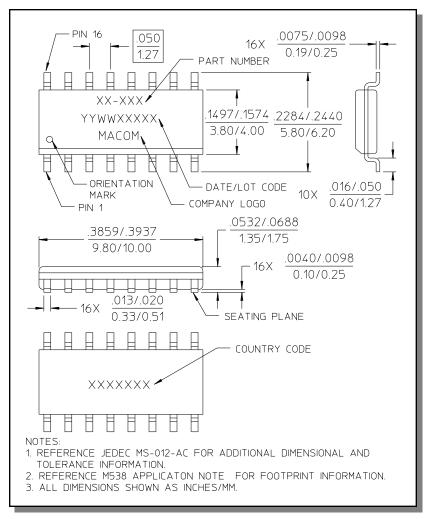
# MAPDCC0019



Low Cost Six-Way Power Divider 824 - 960 MHz

Rev. V2

## Lead-Free, SOIC-16<sup>†</sup>



Reference Application Note M538 for lead-free solder reflow recommendations.