# MASWSS0157

## GaAs SPDT Switch DC - 2.5 GHz

## Features

- Very Low DC Power Consumption: 100 μW
- Low Insertion Loss: 0.5 dB
- High Isolation: 25 dB up to 2 GHz
- Very High Intercept Point: 45 dBm IP<sub>3</sub>
- Nanosecond Switching Speed
- Lead-Free SOIC-8 Package
- 100% Matte Tin Plating over Copper
- Halogen-Free "Green" Mold Compound
- 260°C Reflow Compatible
- RoHS\* Compliant Version of the SW-239

## Description

M/A-COM's MASWSS0157 is a GaAs MMIC SPDT switch in a lead-free SOIC 8-lead surface mount plastic package. The MASWSS0157 is ideally suited for use where low power consumption is required.

Typical applications include transmit/receive switching, switch matrices and switched filter banks in systems such as radio and cellular equipment, PCM, GPS, fiber optic modules, and other battery powered radio equipment.

The MASWSS0157 is fabricated using a monolithic GaAs MMIC using a mature 1 micron process. The process features full chip passivation for increased performance and reliability.

### Ordering Information<sup>1</sup>

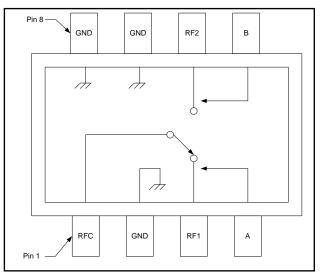
Part Number	Package		
MASWSS0157	Bulk Packaging		
MASWSS0157TR	1000 piece reel		
MASWSS0157TR-3000	3000 piece reel		
MASWSS0157SMB	Sample Test Board		

1. Reference Application Note M513 for reel size information.

# Technology Solutions

Rev. V3

## **Functional Schematic**



## **Pin Configuration**

Pin No.	Function	Pin No.	Function	
1	RF Common	5	Control B	
2	Ground	6	RF Port 2	
3	RF Port 1	7	Ground	
4	Control A	8	Ground	

## Absolute Maximum Ratings <sup>2,3</sup>

Parameter	Absolute Maximum	
Input Power 0.05 GHz 0.5 - 2.0 GHz	+27 dBm +34 dBm	
Control Voltage	-8.5 V <u>&lt;</u> Vc <u>&lt;</u> +5 V	
Operating Temperature	-40°C to +85°C	
Storage Temperature	-65°C to +150°C	

2. Exceeding any one or combination of these limits may cause permanent damage to this device.

 M/A-COM does not recommend sustained operation near these survivability limits.

\* Restrictions on Hazardous Substances, European Union Directive 2002/95/EC.

1

ADVANCED: Data Sheets contain information regarding a product M/A-COM Technology Solutions is considering for development. Performance is based on target specifications, simulated results, and/or prototype measurements. Commitment to develop is not guaranteed. PRELIMINARY: Data Sheets contain information regarding a product M/A-COM Technology Solutions has under development. Performance is based on engineering tests. Specifications are typical. Mechanical outline has been fixed. Engineering samples and/or test data may be available. Commitment to produce in volume is not guaranteed.

- Europe Tel: 44.1908.574.200 / Fax: 44.1908.574.300
- Asia/Pacific Tel: 81.44.844.8296 / Fax: 81.44.844.8298

Visit www.macomtech.com for additional data sheets and product information.

M/A-COM Technology Solutions Inc. and its affiliates reserve the right to make changes to the product(s) or information contained herein without notice.

<sup>•</sup> North America Tel: 800.366.2266 / Fax: 978.366.2266

## MASWSS0157



## GaAs SPDT Switch DC - 2.5 GHz

Rev. V3

## Electrical Specifications: $T_A = 25^{\circ}C$ , Vc = 0 V / -5 V, $Z_0 = 50 Ohms^4$

Parameter	Test Conditions		Min.	Тур.	Max.
Insertion Loss	DC - 0.1 GHz DC - 0.5 GHz DC - 1.0 GHz DC - 2.0 GHz	dB dB dB dB	 	0.4 0.4 0.5 0.6	 0.8 
Isolation	DC - 0.1 GHz DC - 0.5 GHz DC - 1.0 GHz DC - 2.0 GHz		 30 	56 43 33 24	 
VSWR	DC - 2.0 GHz		—	1.4:1	—
Trise, Tfall	10% to 90% RF, 90% to 10% RF		_	2	_
Ton, Toff	50% Control to 90% RF, 50% Control to 10% RF		—	4	—
Transients	In-Band		—	15	—
1 dB Compression Point	Input Power, 0.05 GHz Input Power, 0.5 - 2.0 GHz		—	21 27	_
2nd Order Intercept	Measured Relative to Input Power (for two-tone input power up to +6 dBm) 0.05 GHz 0.5 - 2.0 GHz	dBm dBm		55 68	_
3rd Order Intercept	Measured Relative to Input Power (for two-tone input power up to +6 dBm) 0.05 GHz 0.5 - 2.0 GHz	dBm dBm		40 45	
Control Current	Vc   = 5 V	μA		20	25

4. For positive voltage control, external DC blocking capacitors are required on all RF ports.

## Handling Procedures

Please observe the following precautions to avoid damage:

## **Static Sensitivity**

Gallium Arsenide Integrated Circuits are sensitive to electrostatic discharge (ESD) and can be damaged by static electricity. Proper ESD control techniques should be used when handling these devices.

## Truth Table <sup>5</sup>

Contro	l Inputs	Condition of Switch RF Common to Each RF Po	
Α	В	RF1	RF2
1	0	On	Off
0	1	Off	On

5. 0 = 0 V to -0.2 V, 1 = -5 V to -8 V

Asia/Pacific Tel: 81.44.844.8296 / Fax: 81.44.844.8298
 Visit www.macomtech.com for additional data sheets and product information.

M/A-COM Technology Solutions Inc. and its affiliates reserve the right to make changes to the product(s) or information contained herein without notice.

<sup>2</sup> 

ADVANCED: Data Sheets contain information regarding a product M/A-COM Technology Solutions is considering for development. Performance is based on target specifications, simulated results, and/or prototype measurements. Commitment to develop is not guaranteed. **PRELIMINARY:** Data Sheets contain information regarding a product M/A-COM Technology Solutions has under development. Performance is based on engineering tests. Specifications are typical. Mechanical outline has been fixed. Engineering samples and/or test data may be available. Commitment to produce in volume is not guaranteed.

<sup>•</sup> North America Tel: 800.366.2266 / Fax: 978.366.2266

<sup>•</sup> Europe Tel: 44.1908.574.200 / Fax: 44.1908.574.300

# MASWSS0157

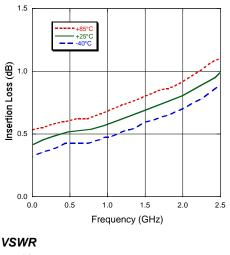
## GaAs SPDT Switch DC - 2.5 GHz

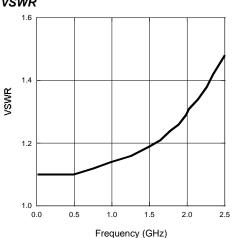


Rev. V3

## **Typical Performance Curves**

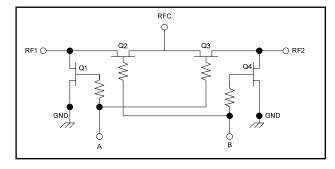




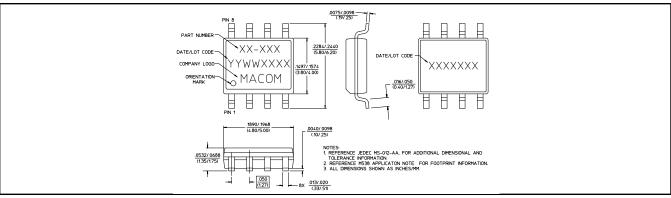


#### Isolation 80 70 60 Isolation (dB) 50 40 30 20 0.0 0.5 1.0 1.5 2.0 2.5 Frequency (GHz)

## **Electrical Schematic**



## Lead-Free SOIC-8<sup>†</sup>



† Reference Application Note M538 for lead-free solder reflow recommendations.

3

ADVANCED: Data Sheets contain information regarding a product M/A-COM Technology Solutions is considering for development. Performance is based on target specifications, simulated results, and/or prototype measurements. Commitment to develop is not guaranteed. PRELIMINARY: Data Sheets contain information regarding a product M/A-COM Technology Solutions has under development. Performance is based on engineering tests. Specifications are typical. Mechanical outline has been fixed. Engineering samples and/or test data may be available. Commitment to produce in volume is not guaranteed.

- North America Tel: 800.366.2266 / Fax: 978.366.2266
- Europe Tel: 44.1908.574.200 / Fax: 44.1908.574.300
- Asia/Pacific Tel: 81.44.844.8296 / Fax: 81.44.844.8298
  Visit www.macomtech.com for additional data sheets and product information.

M/A-COM Technology Solutions Inc. and its affiliates reserve the right to make changes to the product(s) or information contained herein without notice.